



Mrs A<mark>nqie M</mark>otshekqa, Minister of Basic Education

Mr Enver Surty Deputy Minister of Basic Education

These workbooks have been developed for the children of South Africa under the leadership of the Minister of Basic Education, Mrs Angie Motshekga, and the Deputy Minister of Basic Education, Mr Enver Surty.

The Rainbow Workbooks form part of the Department of Basic Education's range of interventions aimed at improving the performance of South African learners in the first six grades. As one of the priorities of the Government's Plan of Action, this project has been made possible by the generous funding of the National Treasury. This has enabled the Department to make these workbooks, in all the official languages, available at no cost.

We hope that teachers will find these workbooks useful in their everyday teaching and in ensuring that their learners cover the curriculum. We have taken care to guide the teacher through each of the activities by the inclusion of icons that indicate what it is that the learner should do.

We sincerely hope that children will enjoy working through the book as they grow and learn, and that you, the teacher, will share their pleasure.

We wish you and your learners every success in using these workbooks.



FIRST ADDITIONAL LANGUAGE - ENGLISH **GRADE 2 – TERM 3 – 4**

ISBN 978-1-4315-0202-8

THIS BOOK MAY NOT BE SOLD.

Learning about the Constitution of the Republic of South Africa (1996)

The Constitution of South Africa (1996) is the highest law in the country. This law is higher than the President, higher than the courts and higher than the government.

It describes how the people of our country should treat each other, and what their rights and responsibilities are. The constitution of a country is there to protect all of us now, and our children in the future.

Be aware of Let us not repeat the mistakes of past. our past.

Our Constitution helps us to imagine and build a better future for all.

We, the people of South Africa; Recognise the injustices of our past;

Rainbow WORKBOOKS

D'h

Paste the stickers in the

correct spaces.

Honour those who suffered for justice and freedom in our land;

Respect those who have worked to build and develop our country; and

Believe that South Africa belongs to all who live in it, united in our diversity.

We therefore, through our freely elected representatives, adopt this Constitution as law of the Republic so as to-

Heal the division of the past and establish a society based on democratic values, social justice and fundamental human rights;

Lay the foundations for a democratic and open society in which government is based on the will of the people and every citizen is equally protected by law;

Improve the quality of life of all citizens and free the potential of each person; and

Build a united and democratic South Africa able to take its rightful place as a

Sovereign state in the family of nations.

Claim your rights as a South African and be responsible to protect the rights of others.

Know your Bill of rights & Bill of **Responsibilities.**

May God protect our people. Nkosi Sikelel' iAfrika. Morena boloka setjhaba sa heso. God seën Suid-Afrika. God bless South Africa. Mudzimu fhatutshedza Afurika. Hosi katekisa Afrika.

Workbooks available in this series:

- Literacy / Home Language Grades 1-6 (In all official languages)
- Mathematics Grades 1 3 (In all official languages)
- Mathematics Grades 4 9 (In English and Afrikaans)
- Lifeskills Grades 1-3 (In all official languages)
- First Additional Language Grades 1-6 (In English)



B°°

ISBN

978-1-4315-0202

ENGLISH Fir



Wet your hands under warm running water and apply soap.





Rub your palms together





Rub your nails and palms

Dry your hands thoroughly with a paper towel or clean towel.



Practice the 6 Steps of Handwashing to protect yourself from germs



Rub your fingers and palms and spaces between them

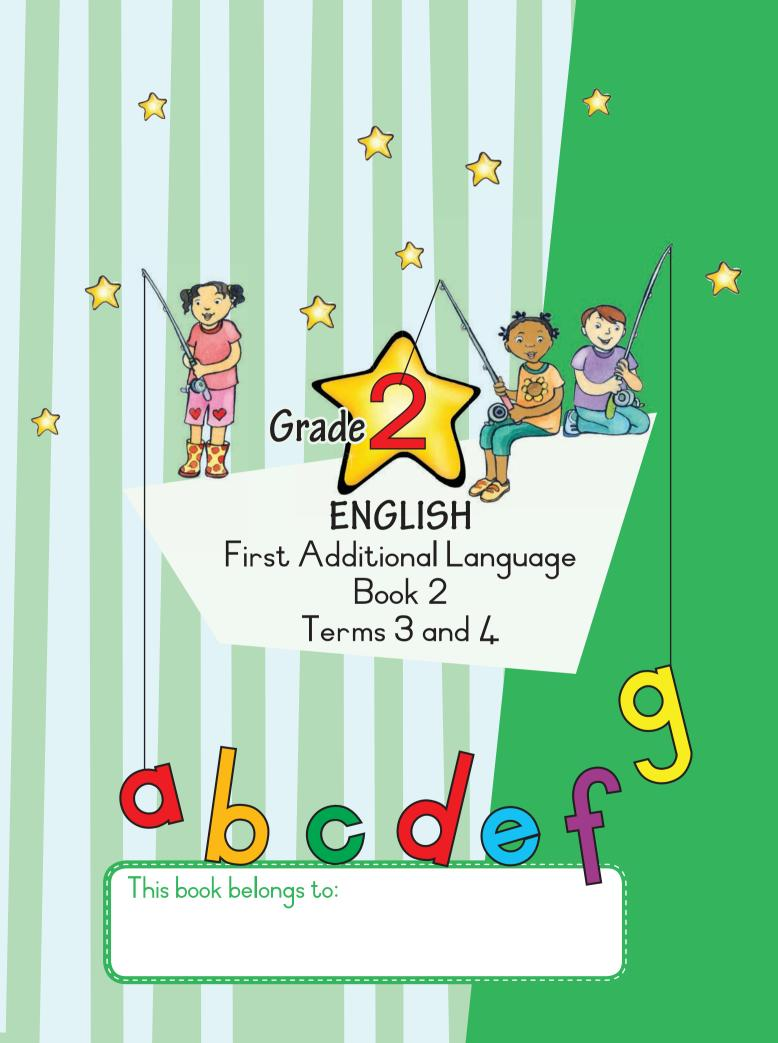


Rub your fingers and thumbs

Rub your thumbs in your palms



Rub your fingers in your palms



Theme I: We are back at school Term 3: Weeks I – 5

Thinking about our holidays

Discusses the picture. Reads narrative text. Multiple choice comprehension based on text. Draws a picture to show an idea. Writes a sentence about the drawing.

2 Thinking

Draws a picture. Explains picture to a friend. Writes sentences about the picture. Phonics (a and e-sounds) Writes sentences using given words. Paste the stickers into the correct spaces, traces and says the words (a, e, i, o and u). Identifies the words that sound different.

3 Twenty froggies

Sings "Twenty froggies". Paste the stickers, traces and says the words with ch, th-sounds. Reads poem aloud. Forms compound words.

4 Just checking

Plurals and singular. Phonics (i, ea - sounds). Writes sentences using given words. Identifies the correct pronouns. Uses pronouns to write sentences. Walk and talk (conducts a survey about fishing with friends and tabulates answers). Labels diagram of frog.

Theme 4: What we enjoy doing

13 We like fishing

Discusses questions about the picture. Reads narrative text.

Makes suggestions.

- Part a stickens through and n
- Paste stickers, traces and reads words. Comprehension based on the text.
- Past tense verbs (ed-sounds).
- Writes sentences using given words.



Theme 2:

Time to read Term 3: Weeks I – 5

5 We go to the library

Discusses the picture. Reads narrative text. Answers questions based on the text. Paste stickers, traces and reads words. Writes a sentence about a book they have read.

6 We like to read

Asks friends about books they like and records results. Talks about books they like. Phonics (sh- and -sh-sounds). Writes sentences using given words. Claps syllables. Forms words with sh- and -sh and -ing sounds. Writes personal information on library card.

7 The Ugly Duckling story

Follows instructions to make cut-out book. Reads The Ugly Duckling story. Writes sentences about the story. Sorts the words into the sound boxes.

8 The Ugly Duckling story

8

26

IL.

Answers questions about the story.



Theme 3: Health and safety Term 3: Weeks 6 – 10

| 9 Sam goes to the doctor | 18 |
|---|--------|
| Discusses the picture. Reads narrative text. | |
| Pastes stickers and traces words. | |
| Writes a message in a get well card. | |
| 10 At the doctor | 20 |
| Numbers pictures in correct sequence. Writes a sentence about each picture. Phonics (ck -sounds). Labels the body. | |
| II A hospital visit | 22 |
| Reads narrative text. Practises greetings and questions. Paste stickers, traces and reads words. Talks about road signs. Answers multiple choice questions based text. | on the |
| 12 Road safety | 24 |
| Role plays the story. Colours in the robot. Basic subject verb agreement. Matches stickers and road signs. Draws a picture to show how he/she gets school. | sto |

Term 3: Weeks 6 – 10

16 About the circus

28

30

32

Colours by number. Uses adjectives to complete sentences. Numbers pictures into correct sequence. Writes sentences about pictures.

15 Fun at the circus

I wish I had a fish

Discusses the picture. Reads narrative text. Paste stickers, traces and reads words. Comprehension based on the text. Uses stickers to make a poster. Comprehension based on the poster. Uses prepositions and adjectives to complete sentences.



Theme 5:

The food we eat

Term 4: Weeks I-5

7 We cook our food

Discusses the picture. Reads narrative text. Paste stickers, traces and reads words Tabulates the different foods into categories.

18 Let's start cooking

Reads a recipe. Answers questions based on the recipe. Draws the food they like the most. Paste stickers to match the words about food. Practises "I like" and "I don't like". Writes sentences food the like/don't like.

19 Buying food

Labels foods correctly. Follow instructions to make cut-out book about Goldilocks Phonics (ee and oo-sounds) Sorts words into the correct sound boxes oo, ee, -ing, bl, fl, sl, pl and gr. <u>3</u>q

20 Cut-out booklet

Goldilocks and the three bears.



Theme 8: Celebrations

31) It's nearly Christmas

Discusses the picture. Paste stickers, traces and reads words. Uses a calendar.

32 About Christmas

Talks about the picture and then writes sentences about it. Paste the stickers of the four seasons. Writes captions.

Theme <u>6</u>: Friends

37

36

38

Term L: Weeks I – 5

(21) It's Jabu's birthday

Discusses the picture. Sings Happy birthday. Reads narrative text. Paste stickers, traces and reads words Comprehension based on text. Identifies shapes.

(22) A birthday card

Reads a birthday invitation. Answers questions about the invitation. Fills in a party invitation for their own birthday. Uses ch, sh and th sounds to complete the words. Writes sentences about three pictures.

(23) Ann writes a letter

Reads a letter. Addresses an envelope. Paste stickers, traces and reads words. Conducts a survey on what friends like and tabulates answers. Answers questions based on the text.

24 Write a letter

Writes a letter to a friend using a frame. Phonics (ed-sounds). Writes sentences using given words. Writes sentences in past tense. Punctuates sentences. Practises asking for help



Joins the dots numerically to complete the picture. Makes a Christmas card.

33 Celebrations

62

64

Discusses other celebrations. Draws a picture of their favourite celebration. Writes a sentence about their favourite celebration.

66

Sings a Christmas song in their home language.

Theme 7: Outdoors Term 4: Weeks 6-10

25 A night walk

Discusses the picture. Reads narrative text. Paste stickers, traces and reads words Answers questions based on the text.

50

52

54

56

59

26 Camping

Discusses with a friend what is happening in the pictures. Correctly sequences the story. Completes a plural exercise. Sorts the words into sound boxes using oo, ea, ee, sh-, -sh, ch- and -ch sounds. Fun activity - maize.

27 The storm

Discussion of picture story. Reads narrative text. Correctly sequences the picture story in sent.ences Sorts the words into correct sound boxes (a, e, i, o, u and y-sound).

28 After the storm

Uses pronouns to complete the sentences. Writes about being caught in a storm. Forms sentences and punctuates them. Chooses the correct letters to form words and then matches them with the pictures (pl, bl, cl, fl and sl). 58

29 More about sounds

Phonics (cl, fl, pl, bl, sl, br, cr, dr gr, tr-sounds). Writes sentences using given words. Makes a cut out book for the story of "An elephant and its trunk. Joins the sounds to form words. Sort words into correct sound boxes. Writes sentences using some of the words.

30 Cut-out booklet


An elephant and its trunk.

Term 3: Weeks 6-10

| Sings the English Christmas song "Little Drummer Boy". | |
|---|------|
| 34 Thinking about the year | 68 |
| Discusses these questions about the calend Writes the date of your birthday. | dar. |

68 35 More thoughts about the year

Writes a thank you note to your teacher. Make an advent calendar.







Look at the picture and then tick \checkmark the sentences that are correct, and cross \bigstar those that are not correct.

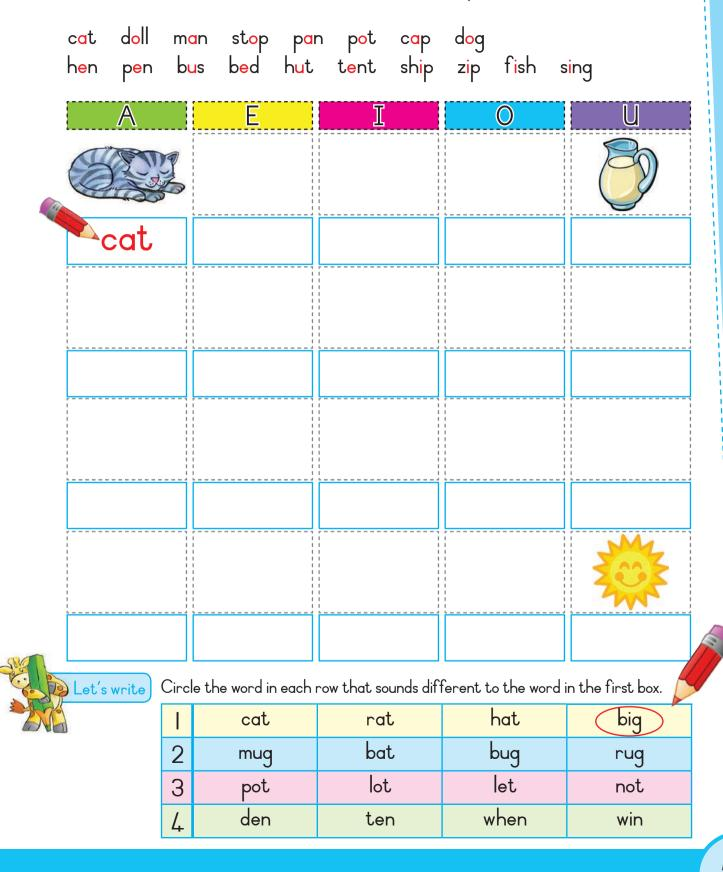
| bag. ✓ ink skirt. ✓ blue blouse. ✓ | x |
|--|---------------------------|
| · · · · · · · · · · · · · · · · · · · | |
| | ~ |
| he farm. 🗸 | × |
| Jabu. 🗸 | × |
| sll. 🗸 | x |
| | |
| | he farm. Jabu. oll. |

Tell your friend what you have drawn in Jabu's bubble. Now write a sentence about it.





Say the following words out loud and listen to the vowel sounds. Then, cut out the pictures on page 77 and paste them under the correct sound. When you have done this, write the word below each picture.



Twenty froggies

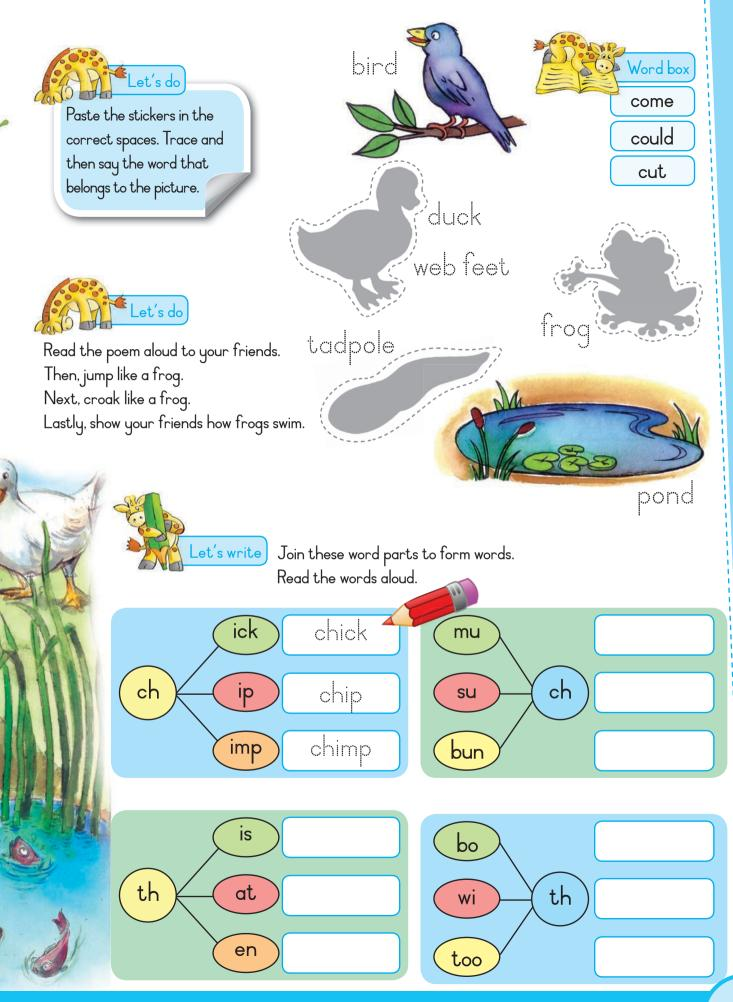
.et's sinq

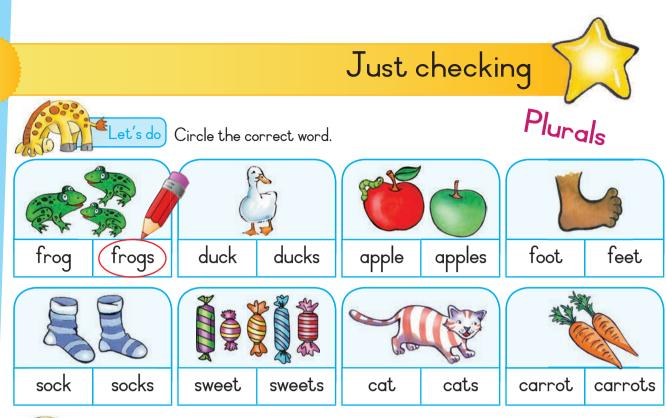
3

Twenty froggies went to school, Down beside a rushy pool. Twenty little coats of green, Twenty vests all white and clean.

Twenty froggies went to school

> We must be in time today, First we study, then we play. That is how we keep the rule, When we froggies go to school.



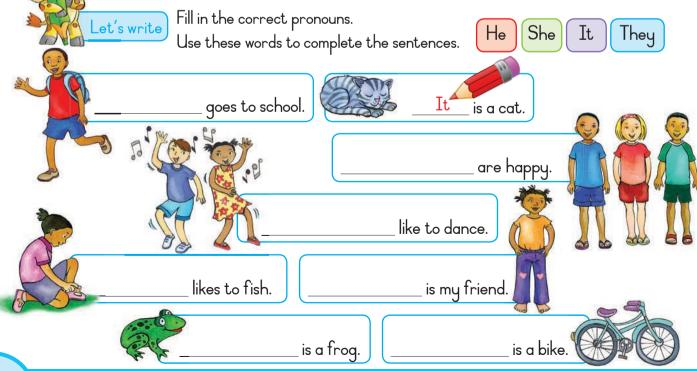




Pronouns

Read the words and listen to the sounds. Listen to how the words in the blue columns sound different to those in the green columns. Then choose five words and use them to write five sentences in your exercise book.

| hit | heat | | bid | bead |
|-----|------|--|------|------|
| bit | beat | | hill | heal |
| sit | seat | | mit | meat |



4

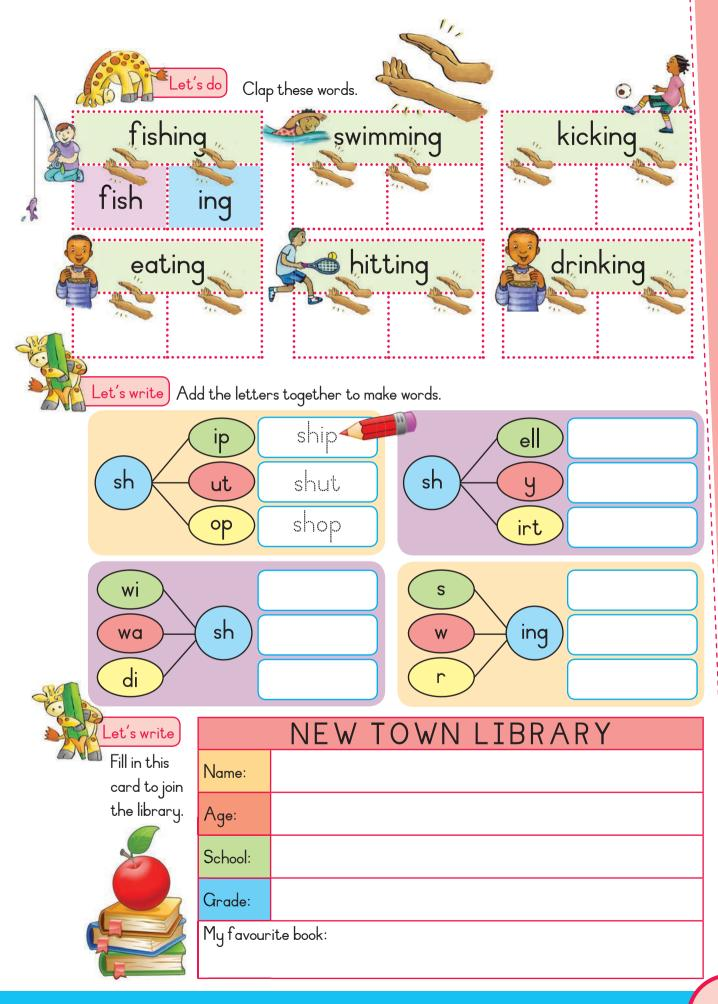
Term 3 – Week 1 – 5

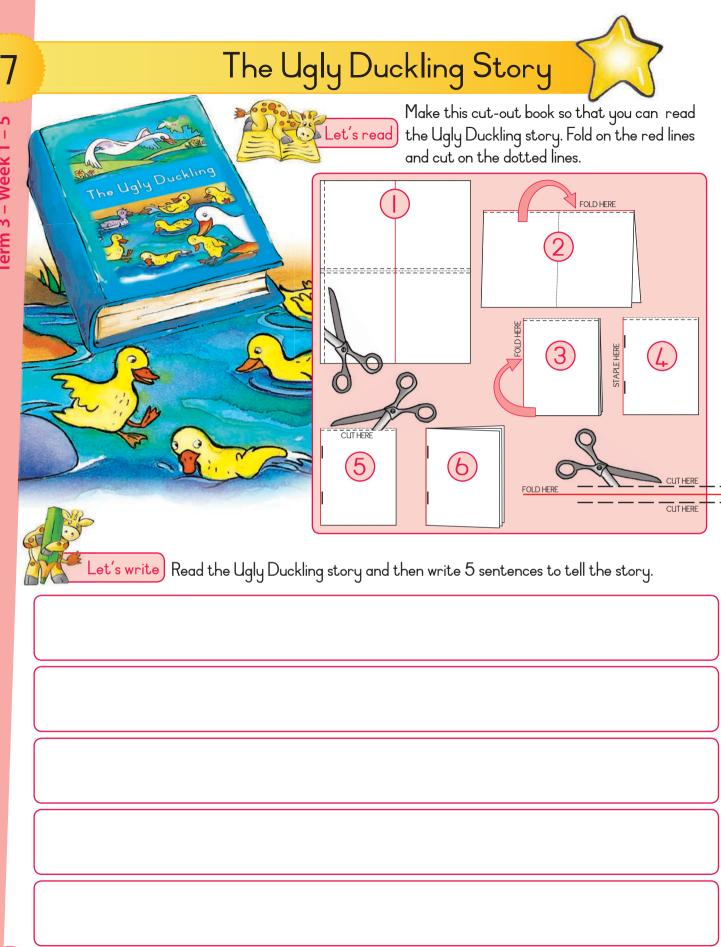
| | | ook at this pictur Itences starting | | | te |
|------|--|--|------------------------------|-----------------|-----------|
| He_ | | | | | ·) |
| She | | | | | |
| They | у | | | | · |
| | Ask four of your Walk and talk answer yes and | r friends these q put an 🗴 if they | uestions. Tick answer no. | ✓ in a block if | `they |
| | Write their names | | | | |
| | Have you ever been fishing? | | | | |
| | Have you ever seen a frog? | | | | |
| | Have you ever held a frog? | | | | |
| 4 | Have you ever touched a fish? | | | | |
| | Fill in these labels in t the frog. | he spaces and th | nen draw a line | to the correc | t part of |
| | front legs back legs | mouth to | ngue web | bed feet | eyes |
| | | | | ey | es |





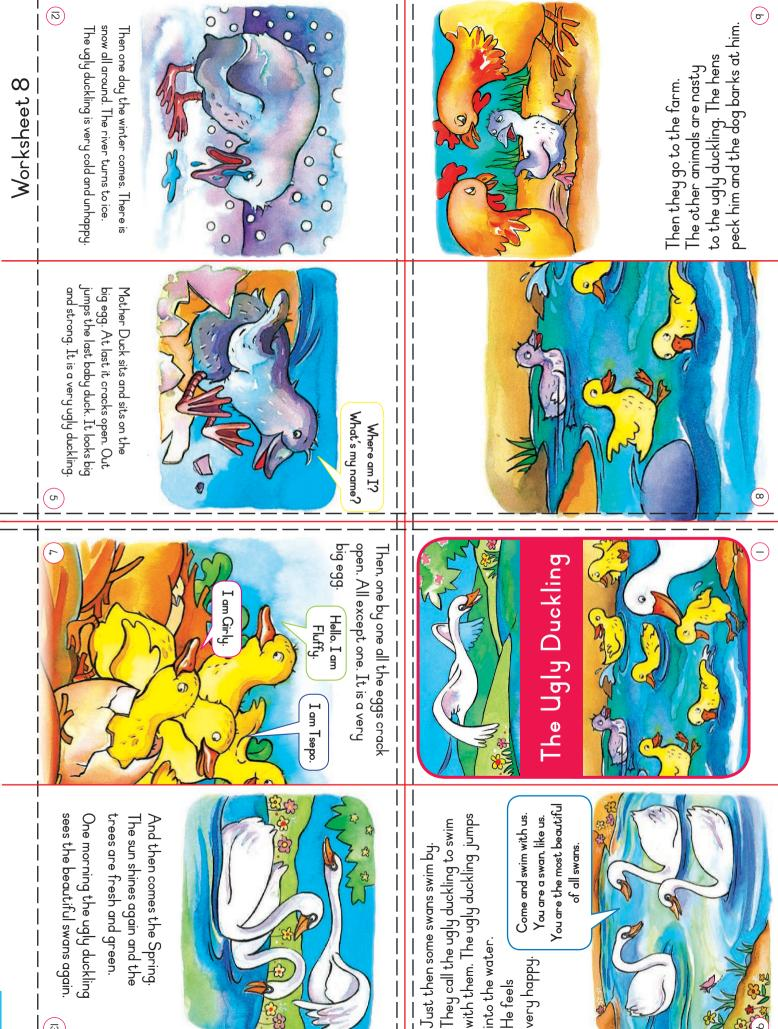




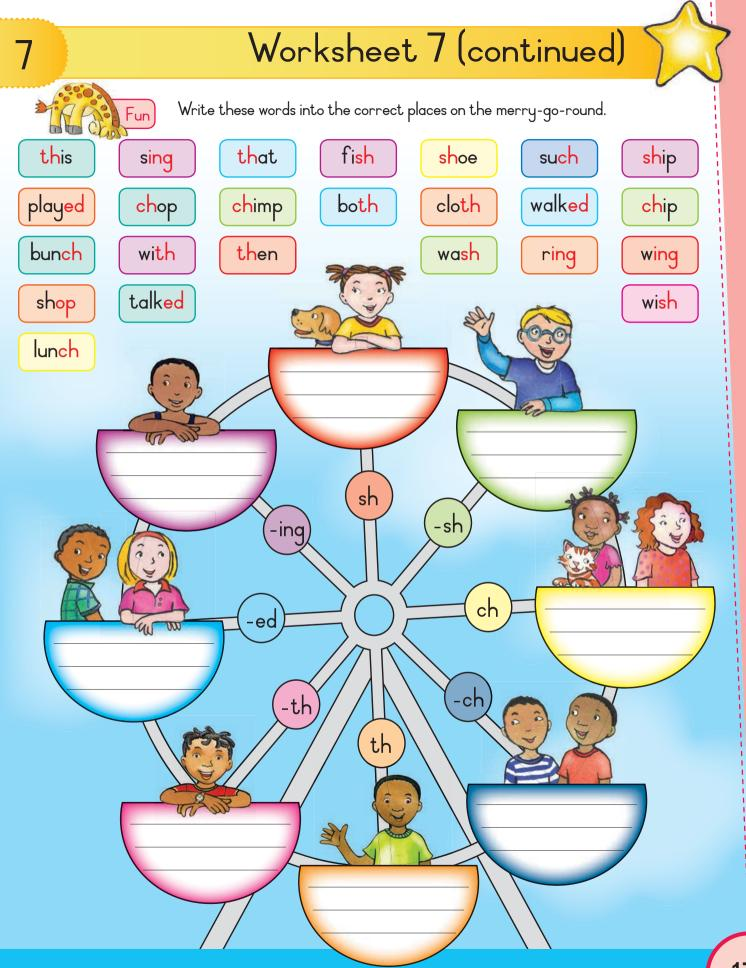


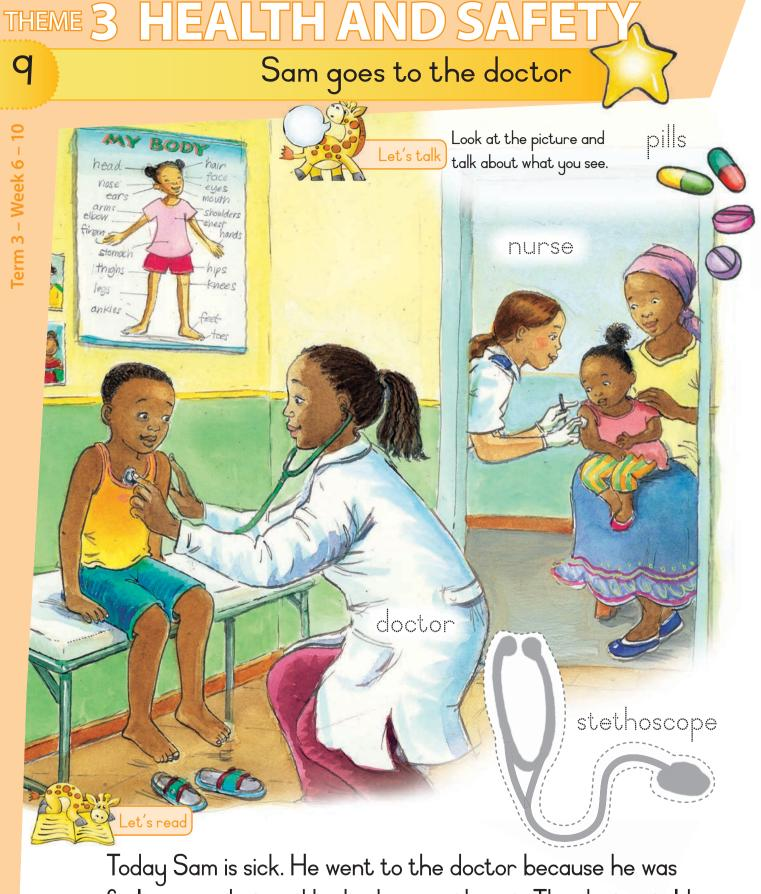
Term 3 – Week 1 – 5

14









feeling very hot and he had a sore throat. The doctor told Sam that he must stay in bed.



Paste the stickers in the correct spaces. Trace and then say the word that belongs to the picture.


scissons

injection




Look at the picture and then tick \checkmark the sentences that are correct, and cross \bigstar those that are not correct.

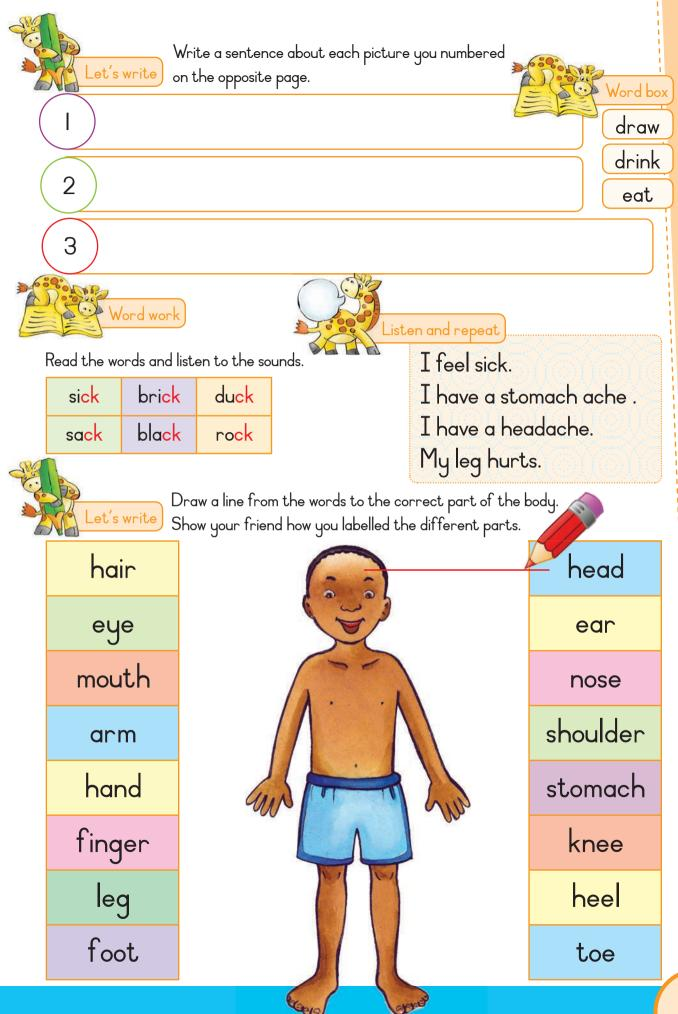
| Ann went to the doctor. | \checkmark | |
|---|--------------|---|
| The doctor told Sam to stay in bed. | \checkmark | x |
| The doctor used a stethoscope. | \checkmark | × |
| Sam was feeling hot. | \checkmark | x |
| Sam went to the doctor because he hurt his hand. | \checkmark | x |



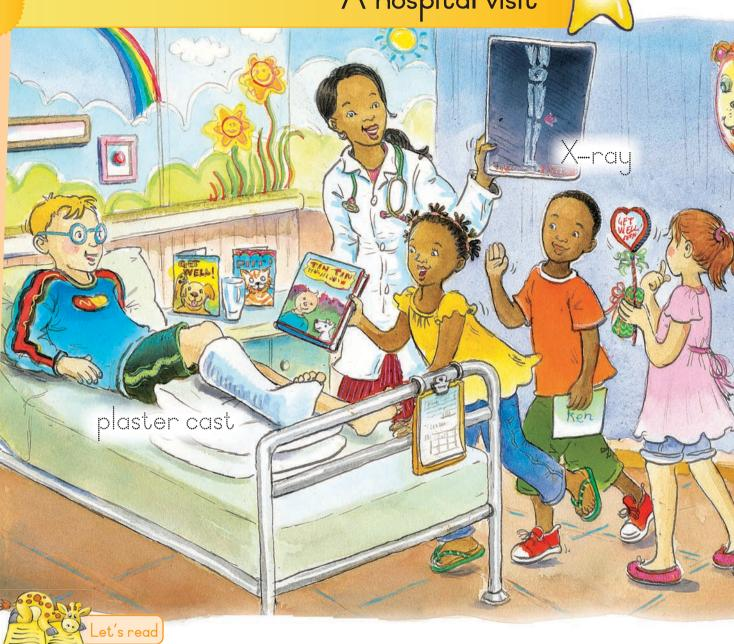








A hospital visit

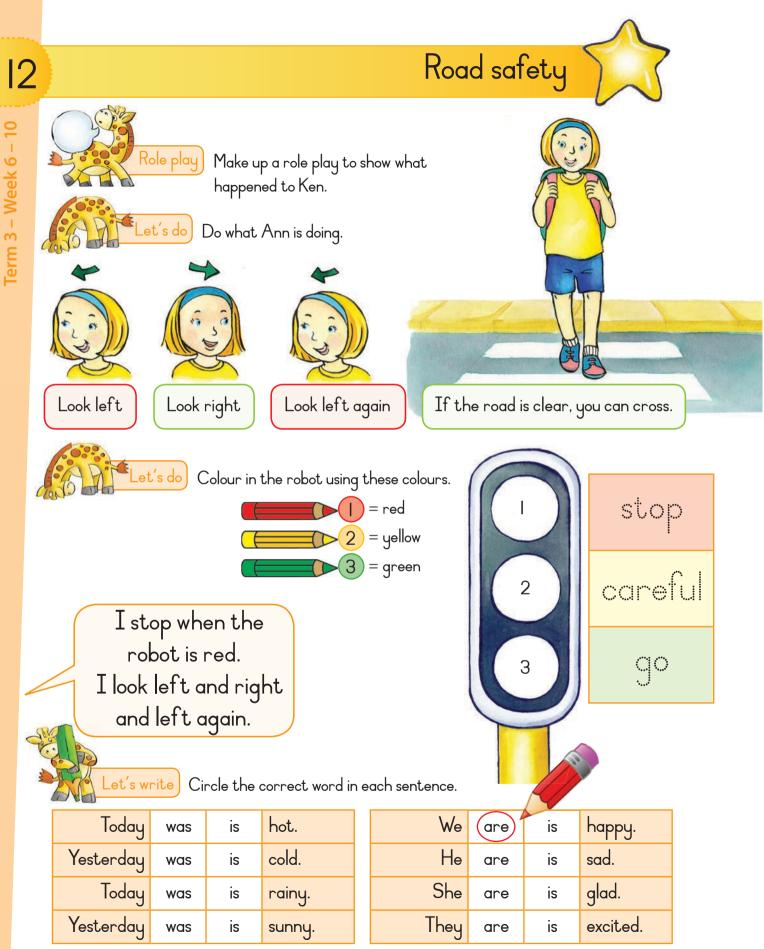


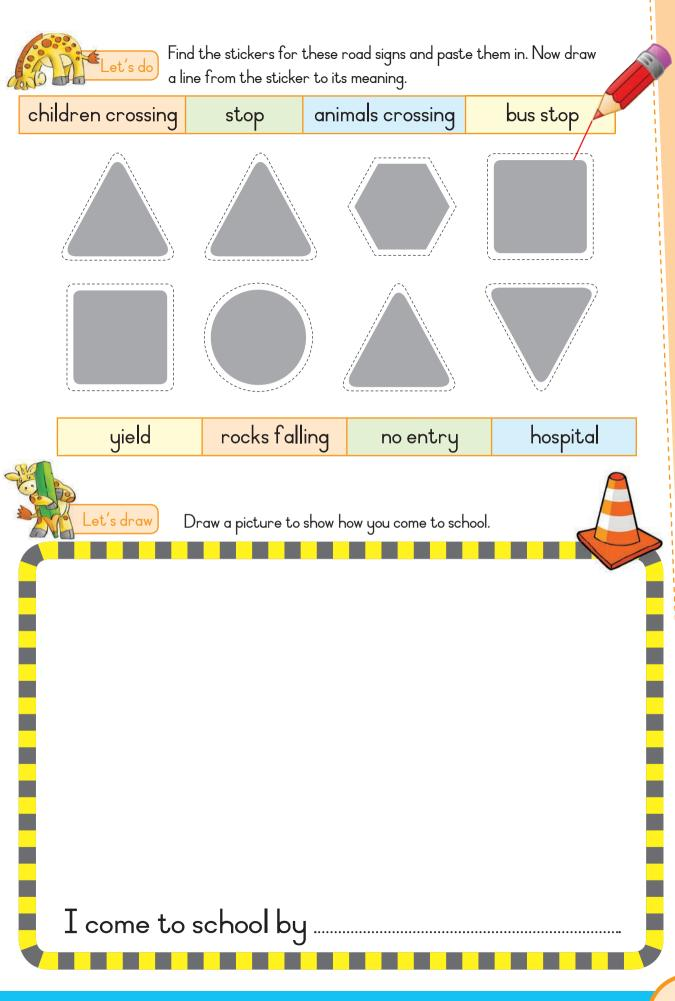
Ken is in hospital. He was knocked off his bike and has a broken leg. The doctor had to X-ray his leg to see the bones in his leg. Today his friends came to visit him. They gave Ken a book. The doctor told the children that they must learn about road safety.




Hello Ken, how are you? Are you feeling better?



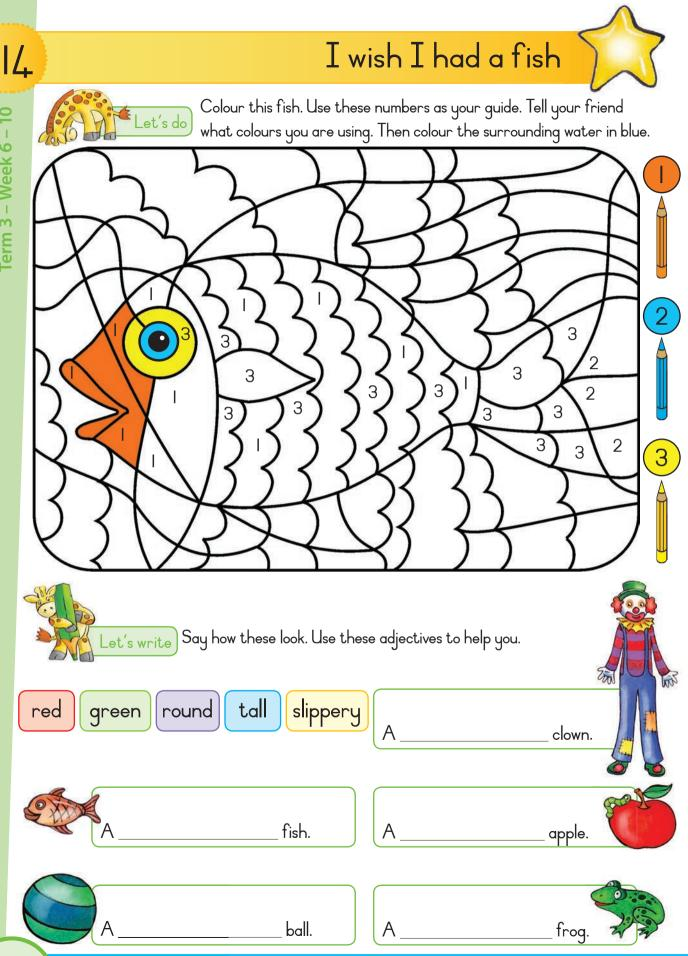









| walk <mark>ed</mark> | talk <mark>ed</mark> | play <mark>ed</mark> | jump <mark>ed</mark> |
|-----------------------|----------------------|----------------------|----------------------|
| slipp <mark>ed</mark> | kick <mark>ed</mark> | baked | cooked |



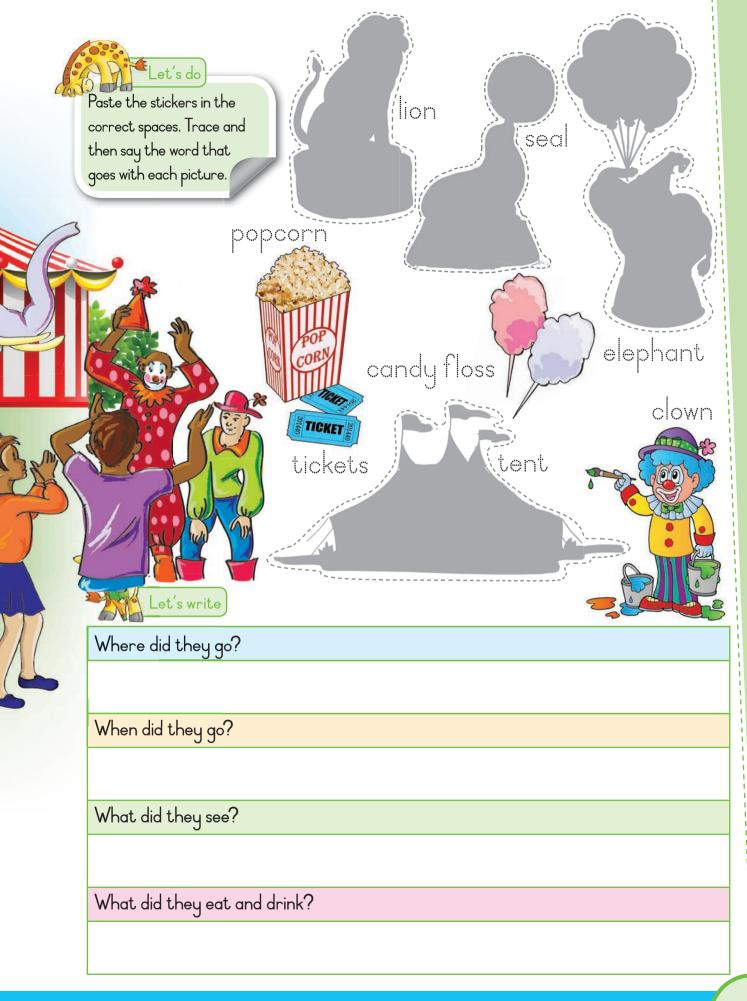
28

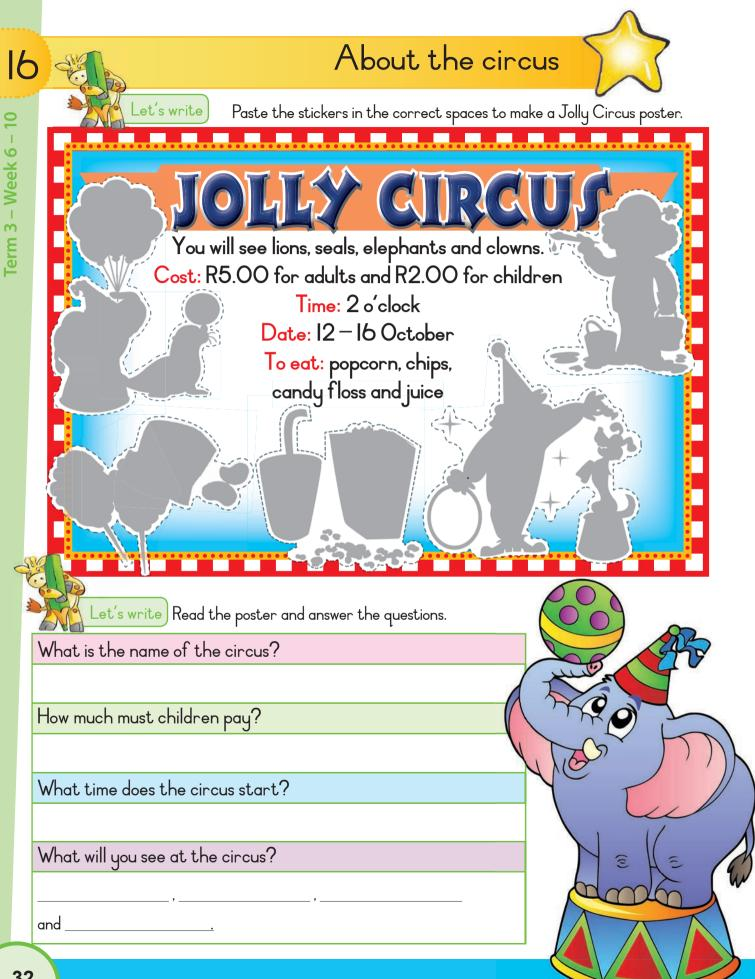






The clown was very funny. The seal was very funny too. Jim likes popcorn. I like popcorn too.





| Look at the pictures and then fill in the missing words. Under in front of The ball is the seal's nose. | |
|--|--|
| The lion is the cage. The people are the tent. The clowns are the tent. When it is hot we sit the tree. The clown is the ball. | |
| Look at the pictures and then fill in one of these adjectives to complete each sentence. fast slow big small long pretty The aeroplane is The snail is The mouse is The mouse is | |
| The snake is The girl is The tree is | |

THEME 5 THE FOOD WE EAT

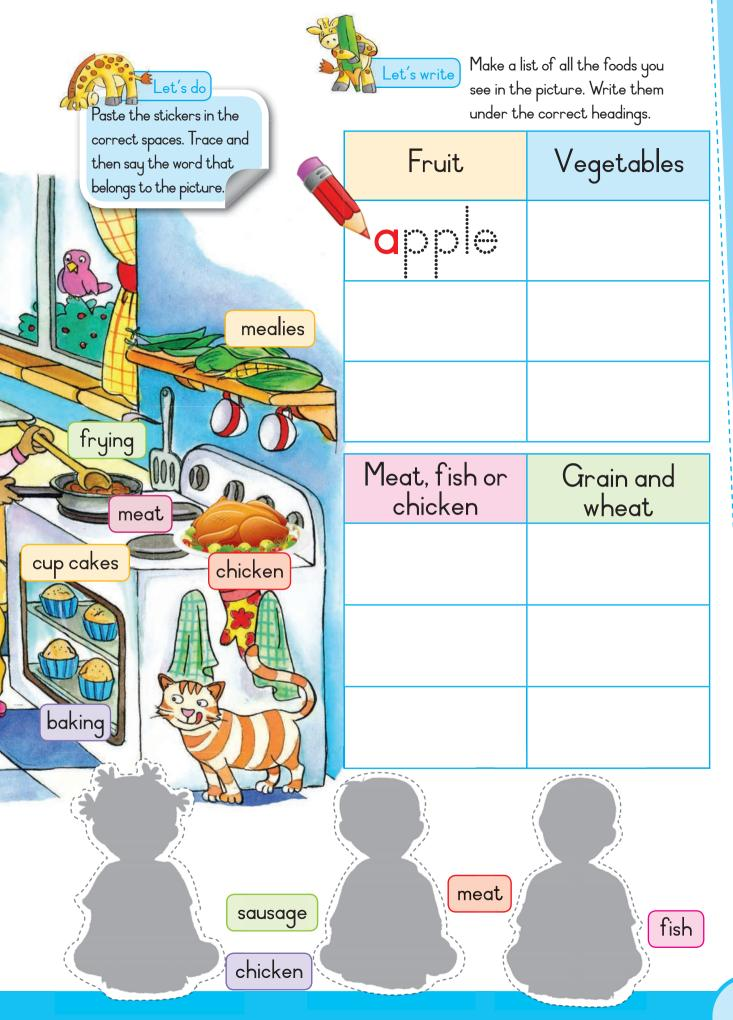
We cook our food

Term 4 – Week 1 – 5

17



We like cooking. We bake cakes to eat with our tea. Ann and Nomsa cook meat and mealies. We like to eat beans, peas and carrots.





et's read) Read this recipe.

How to make a peanut butter sandwich

What will you need?

- 2 slices of bread
- 2 spoons of peanut butter
- I banana
- A knife and a plate

Method

- I. Wash your hands.
- 2. Spread peanut butter with a knive on one side of each slice.
- 3. Peel, then slice the banana into thin slices.
- 4. Put the banana slices on top of the peanut butter.
- 5. Press the two slices of bread together.
- 6. Cut the sandwich into four pieces.
- 7. Eat and enjoy.


18

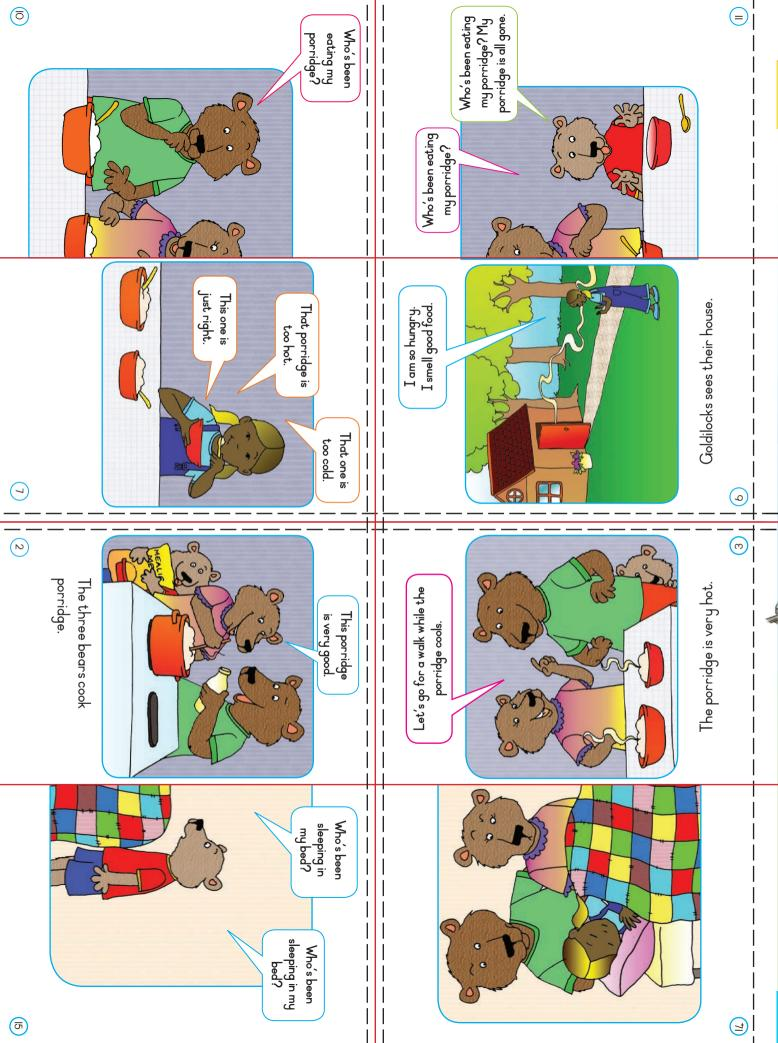





Term 4 – Week 1 – 5

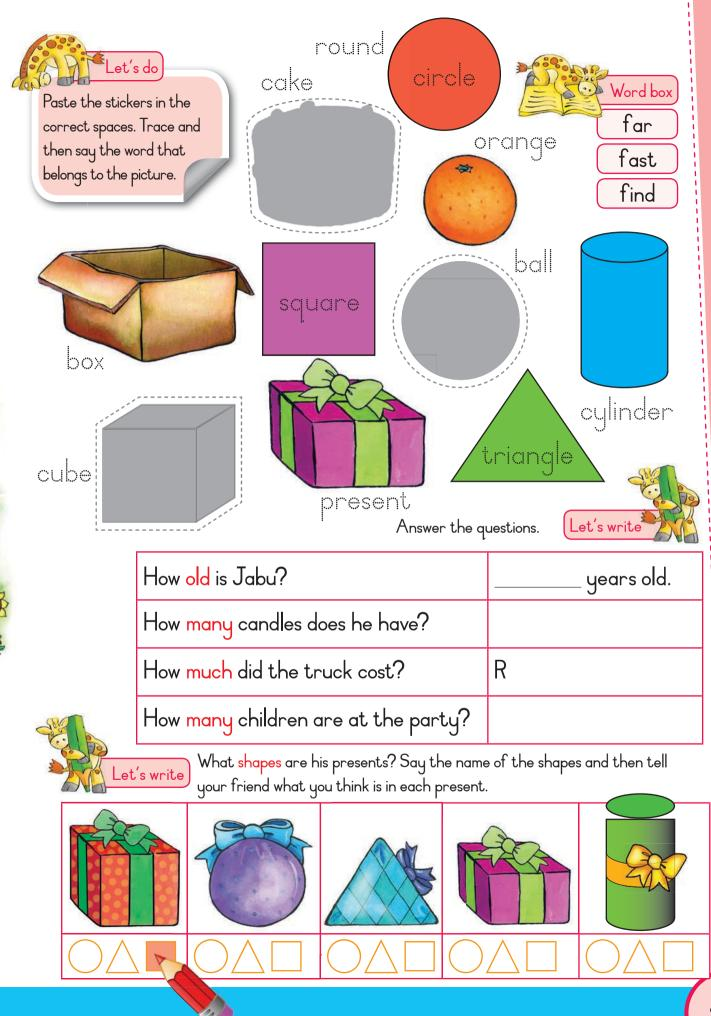
38









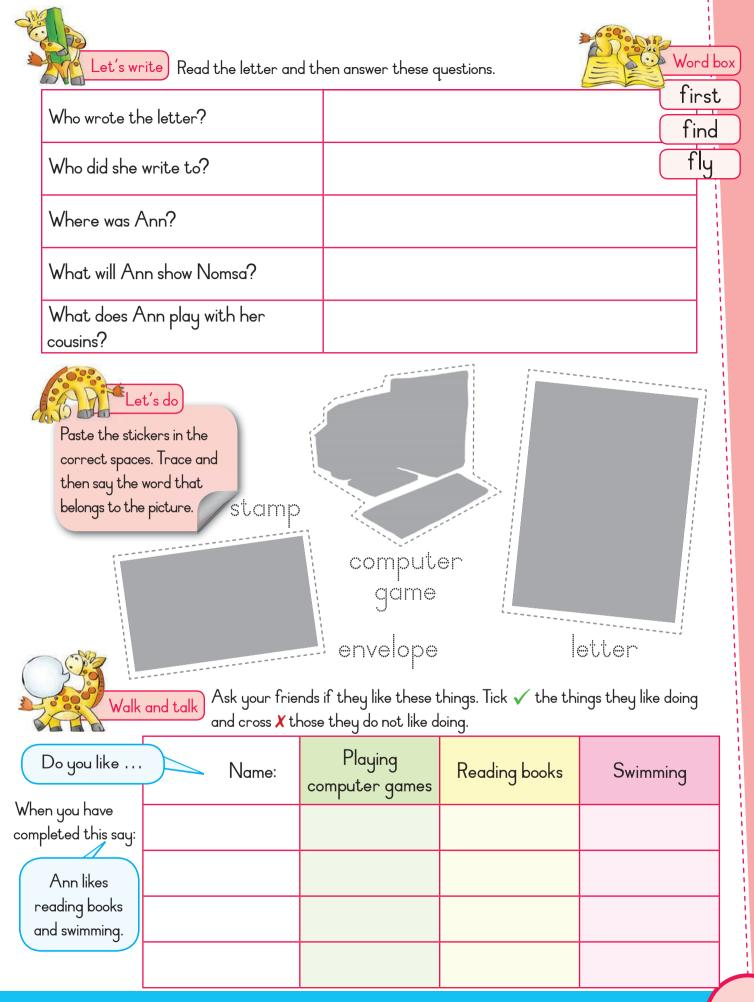


A birthday card 22 Term 4 – Week 1 – 5 Let's read Dear Ken Please come to my party I am turning 8 When: Sunday 23 August 2015. Time: 3 pm - 5 pm Where: Green Park Phone: Jabu at 10 23225 From: Jabu _et's write Read the birthday card and then answer these questions. Whose birthday is it? When is the party? Where is the party? What time is the party? Who must you phone?

| | | Dear | | party |
|-------------|---------------------|---|-----------------|-------|
| Let's write | | Phone: From: h or th to complete to the second sec | | |
| | Choose 3 pictures o | and write a sentence | about each one. | |

Ann writes a letter 23 Term 4 – Week 1 – 5 Let's read Read the letter and then answer the questions on the opposite page. . . . 6 Dear Nomsa 🖌 I am with my granny for the holidays. I miss you very much. I play netball with my cousins. We play in the park. I have a new computer game. I will show it to you when I come back after the holidays. Your friend Ann 10.00 PName: Street: Let's write Suburb/City: Make up an address for Nomsa and write Postcode: it on this envelope or you can write your own

address.




| 24 | Write a letter |
|-----------------|---|
| Week 1 – 5 | Let's write Write a letter to your friend. Fill in the missing words in the spaces. |
| lerm 4 – Week 1 | Dear |
| | I am at |
| | I play |
| | When I come back I will show you |
| | |
| | Your friend |
| | XXXXXXXXXXXXXXXXXXXXXXXXXXXXXXXXXXXXX |



Read the words and listen to the sounds.

Then choose five words and use them in five sentences. Write the sentences in your exercise book.

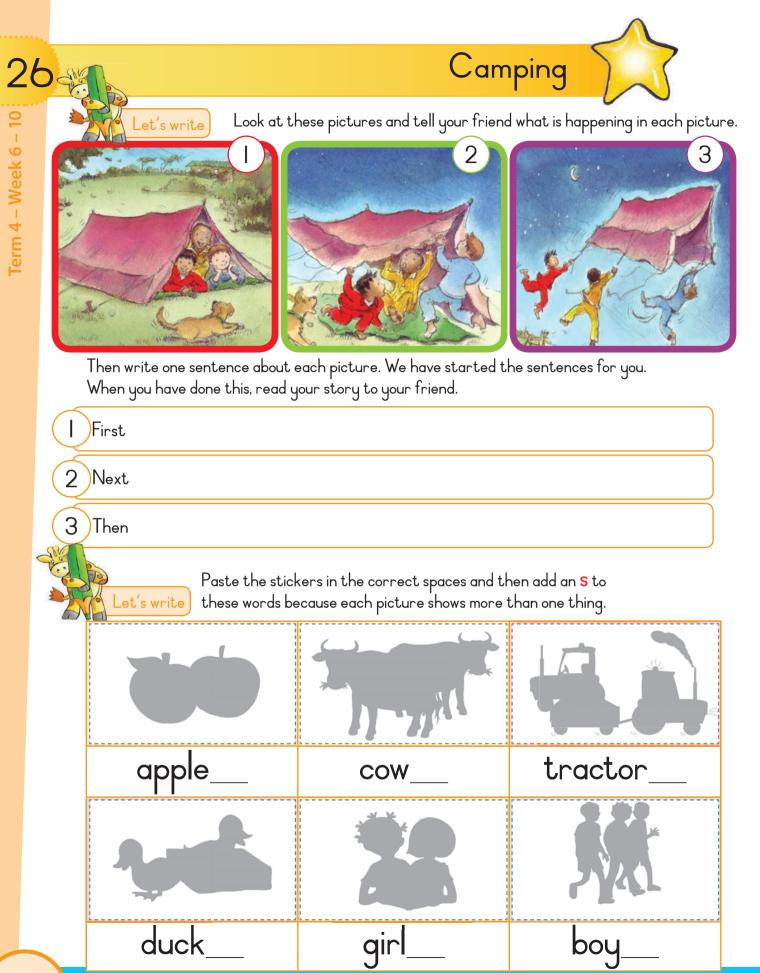
| | walked | dressed | cooked | | |
|-------------------------------|----------------------|---|------------------------|----------------------------|----|
| | talked | brushed | baked | | |
| | play <mark>ed</mark> | danc <mark>ed</mark> | raked | | |
| all start v | with "yesterday | Ind then write 3 . Use the words danced | above to help y | Jou. | |
| Yesterday I | | | | | |
| Yesterday I _ Yester | | | | | |
| Let's write | | | | Listen and repeat | |
| Punctuate these sentences. Us | | | | lp me, I am lost. | |
| Ann went to visit her g | grandmothe | | Ŭ | rrow your book? | |
| Do you like cabbage |) | | What is t What is t | he time? he date today? | |
| Don't eat all the ice cr | eam | | | | 7 |
| How old are you | | | | | |
| | | | | | 49 |



We are at a school camp. We sleep in our tents and we cook our food on a fire. We go for walks at night. We use our torches for light. We see lots of animals looking for food at night.



What do they see at night?



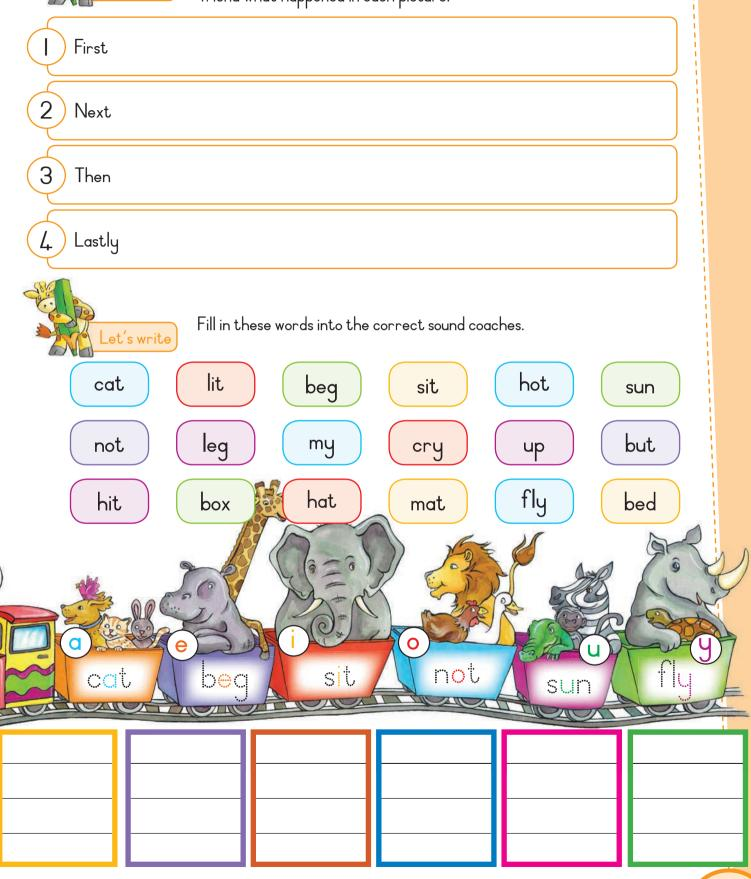


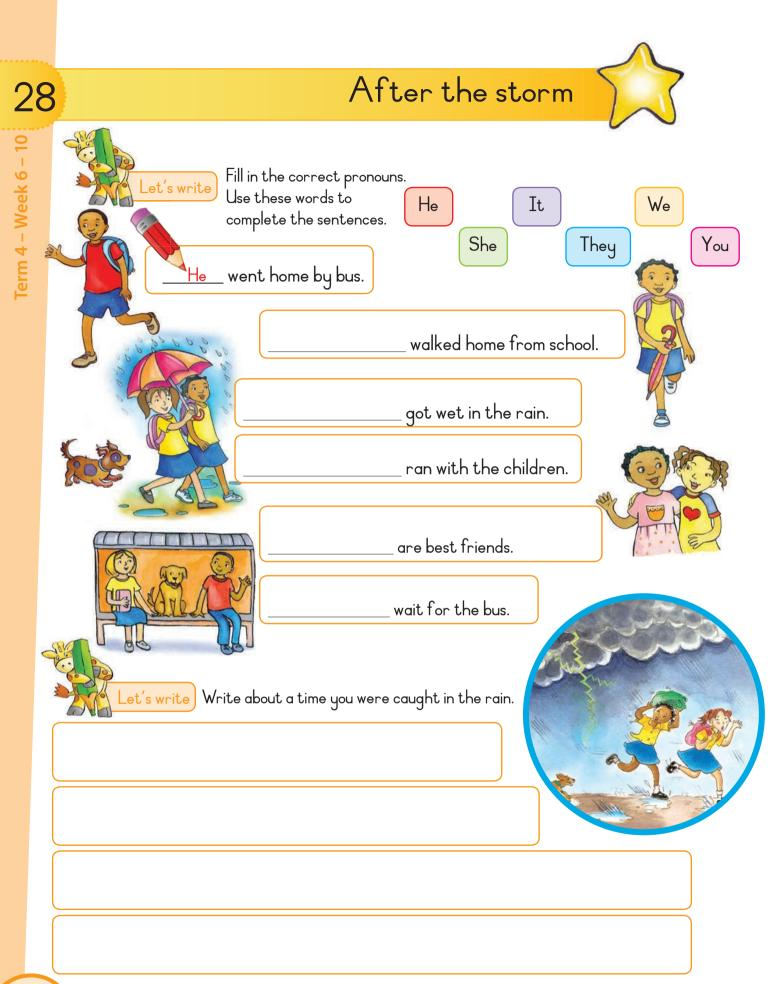


Today the bus left without us. Jabu and Sam were on the bus. We ran after the bus, but we were too late. Then it started to rain. It rained harder and harder. We were scared of the lightning. At last we reached home. We were very wet by the time we got home.



Look at the pictures on the opposite page and then tell your friend what happened in each picture.





Write these words in the correct order to make sentences. Remember to start with a capital letter and end with a full stop.



| ti | NH | | | ind with a rull stop. | | MALL |
|------|----|-------------|--------------------------|--|--|---------------------|
| | | is rainir | ng it | | | |
| | | weti | am | | | |
| C.S. | | bus the | left | | | |
| | | Let's write | Choose and the word m | d then fill in the corr natches the correct | ect letters at the start o picture. | of the word so that |
| 1 | | | pl | bl cl | fl sl | |
| | _F | um | | | | ag |
| | | ant | Ĥ | | | oud |
| | | Ue | | | | y |
| | | _ocks | | | | ip |
| | | _eep | | | | ab |

More about sounds





Read the words and listen to the sounds. Choose 5 words and use them to write sentences in your excercise book.

| clap | flap | plum | blow | slap |
|---------------------|-------|------|-------|--------------------|
| <mark>cl</mark> own | flow | plot | blue | slow |
| <mark>cl</mark> ing | fling | play | black | <mark>sl</mark> ip |

See page 14 for instructions on how to make the cut-out book.



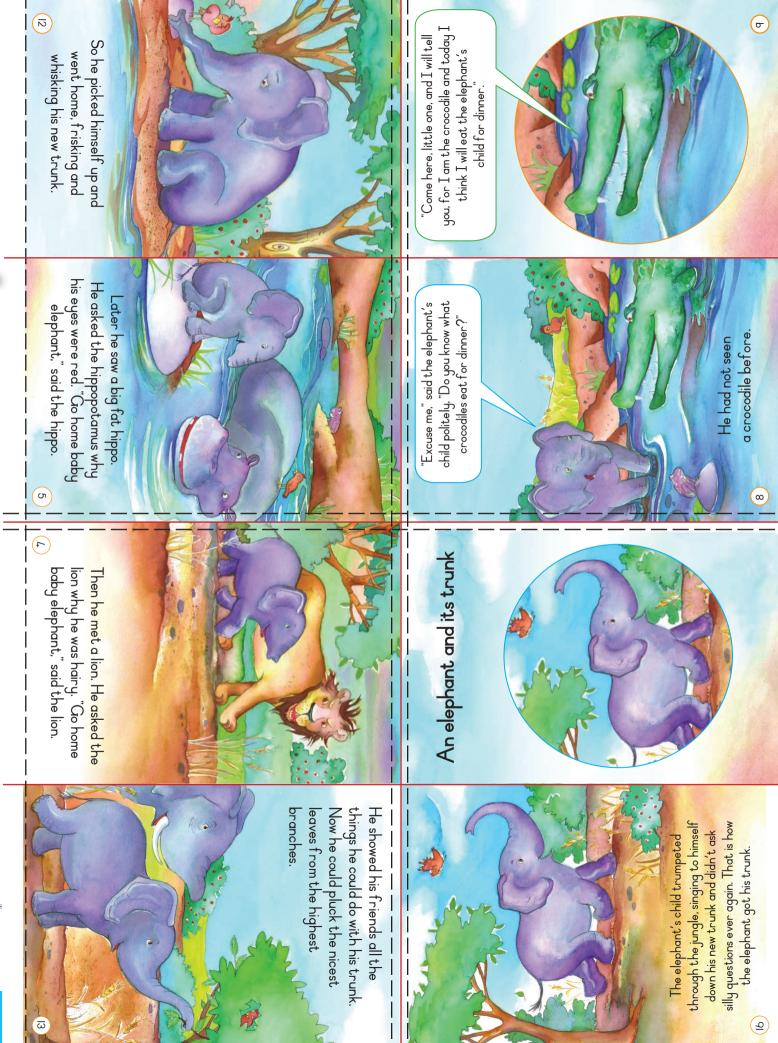
s write

Read the words and listen to the sounds. Choose 5 words and use them to write sentences in your excercise book.

| brag | crop | drip | grip | trip | |
|-------|-------|------|--------------------|------|--|
| brim | crab | drop | <mark>g</mark> rab | trap | |
| brown | creep | drag | grin | try | |


Now fill in these words into the correct sound coaches.

| free cras | h floor | drink be | et crab | greet |
|------------|-----------|----------|------------|-------|
| heel black | drum flip | blow | flat crash | drag |
| crown | reed flop | weep | blue | drip |
| ee | fl | dr | cr | bl |
| | | | | = |
| | | | | |
| | | | | |



teeth and pulled. Then the elephant's chilc elephant's child's nose between his sharp pulled. At each pull his nose grew longer, spread out his four legs and pulled and The crocodile grabbed the and longer, and longer.


ō




At last the crocodile let go of the nose whole days for his nose to shrink, but it with a plop that you could hear all up child sat down and waited for three and down the river. The elephant's never grew any shorter.



Nobody answered, So he went off to find out for himself. crocodile eat for dinner?" He asked, "What does the





-

N



His friends were so impressed

banks of the river to borrow that they all went off to the

noses from the crocodile.

what made his neck so long. "Go home He was surprised to see a tall giraffe. lhe baby elephant asked a giraffe



with trunkfuls of water when He could splash himself the sun was hot.

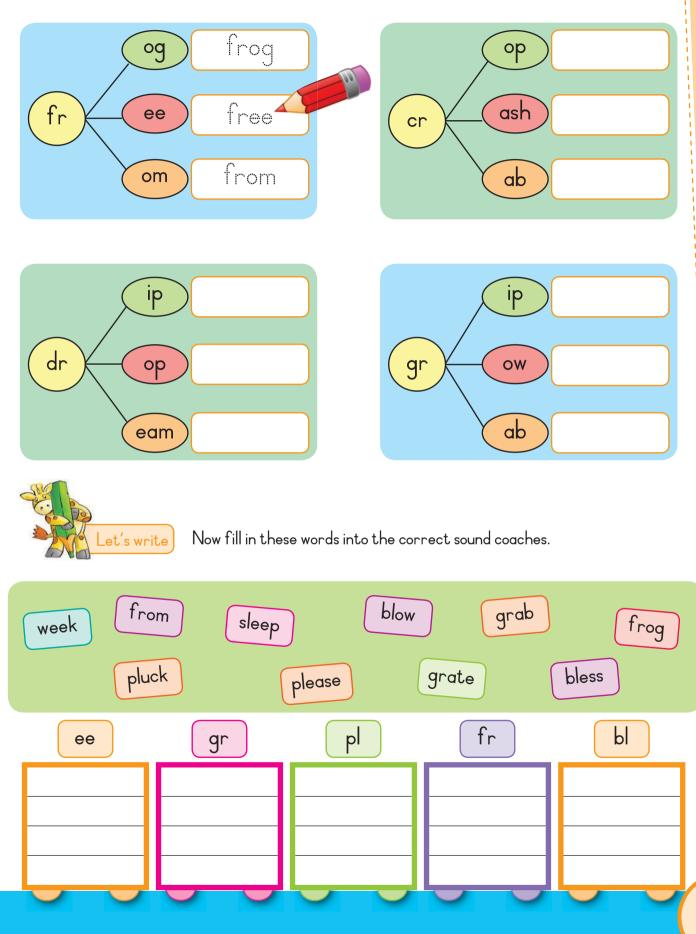
E

baby elephant," said the giraffe.

ភ



Join these word parts to form words. Read the words aloud.




THEME 8 CELEBRATIONS

It's nearly Christmas

[erm 4 – Week 6 – 10

31



Christmas is on 25 December. On Christmas day we will go to church. We will sing Christmas songs. Our friends will visit us. We will eat good food and we will give presents to our family. I hope that I will get a nice present too.



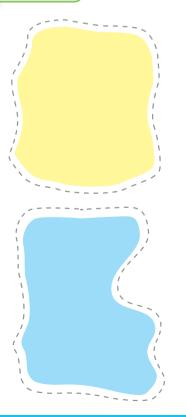
About Christmas



_et's write

Look at the picture and then write 5 sentences about it.

Paste in the stickers of the four seasons. Then draw a line to match each caption with the correct sticker.

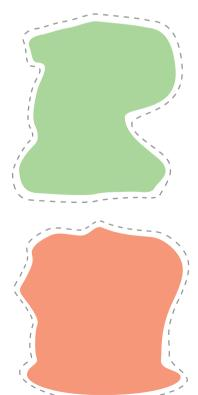


It is **summer** and we are swimming and playing outdoors.

It's **winter** and it is very cold.

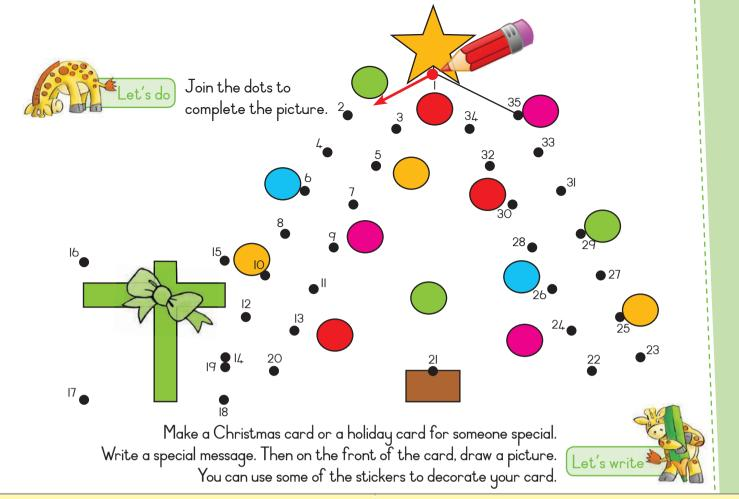
It's **spring** and the flowers are growing.


It's **autumn** and the leaves are falling.



Term 4 – Week 6 – 10

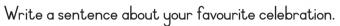
32







.et's write



_et's draw Draw a picture of your favourite celebration.



Sing a song that you sing at Christmas time. Sing it in your first language. If you don't celebrate Christmas, sing a song from one of the special days you celebrate.

Now sing this English Christmas song.

Little Drummer Boy

Come they told me, pa rum pum pum pum, A newborn King to see, pa rum pum pum pum. Our finest gifts we bring, pa rum pum pum pum, To lay before the King, pa rum pum pum pum, rum pum pum pum, rum pum pum pum,

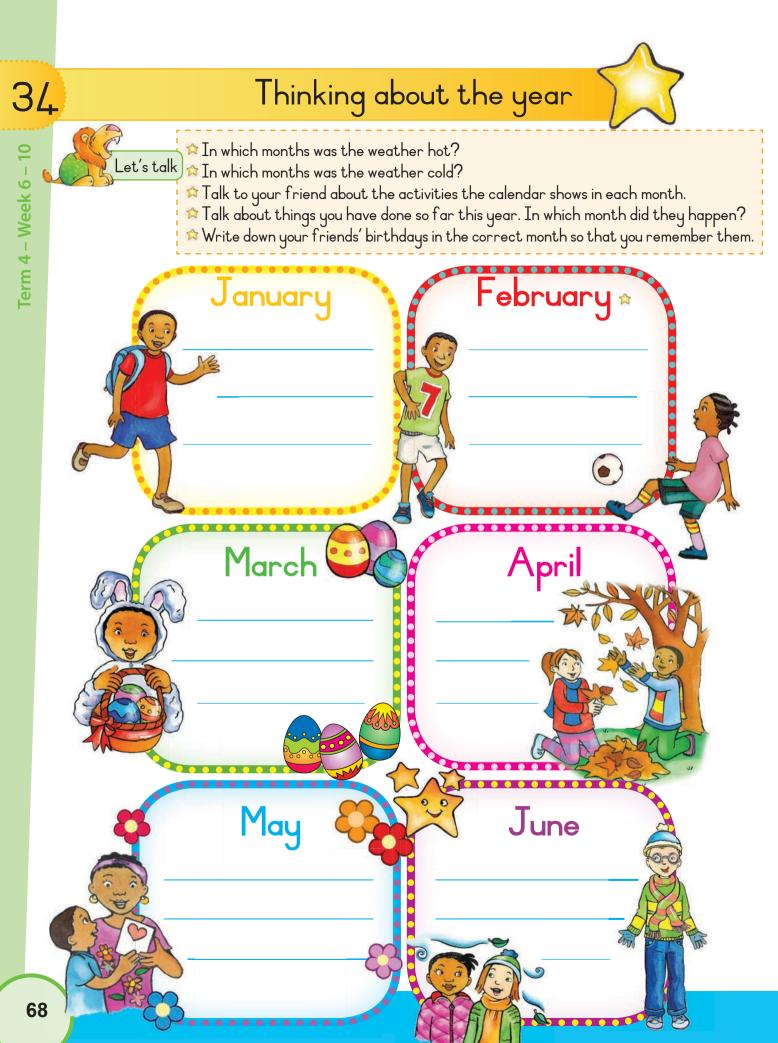
So to honour Him, pa rum pum pum, When we come.

Little Baby, pa rum pum pum pum, I am a poor boy too, pa rum pum pum pum. I have no gift to bring, pa rum pum pum pum, That's fit to give the King, pa rum pum pum pum, rum pum pum pum, rum pum pum pum.

Shall I play for you, pa rum pum pum, On my drum?

Mary nodded, pa rum pum pum pum. The ox and lamb kept time, pa rum pum pum pum. I played my drum for Him, pa rum pum pum pum. I played my best for Him, pa rum pum pum pum, rum pum pum pum, rum pum pum pum,

Then He smiled at me, pa rum pum pum Me and my drum.





You are special. Your whole body is special Your body belongs to you!

You need to tell someone if anybody touches your private parts.

You need to tell someone if anybody makes you do things that you do not want to do.

Who to call for help: Child Line: 0800 05 55 55 SAPS Crime Stop: 086 00 10111 SAPS Emergency Number: 10111 Life Line: 0861 322 322 Child Protection Unit: 012 393 2359/2362/2363




NOBOD

should touch

your private

parts.





From:

From:



| dict | i o n a r y |
|------|-------------|
| | |
| | |
| 6 | |
| | |
| | |
| | |
| | |
| | k |
| | |
| | |
| | |
| | |
| F | |
| | |
| | |
| | |
| | |
| | |

 $^{\circ}$



| _ | _ |
|---|---|
| | |
| | |
| | |
| | V |
| | |
| | |
| P | |
| | |
| | |
| | |
| | |
| | |
| | |
| | Ŷ |
| | |
| | |
| S | 2 |
| | |
| | |
| | |
| | |
| | |
| | |
| | |





