

Choose a glass of water rather than having a sugary drink



Always carry water with you



Keep a reusable water bottle with you and make sure to refill it regularly



Take a bottle of clean, safe water to school



Try setting reminders using your cellphone or notes at your desk to drink water regularly



Make it a habit to drink water with meals



Increase daily water intake when the weather is hot



Drink one to two glasses of water 30 minutes before exercising and sip extra water for the next few hours afterwards

FIRST ADDITIONAL LANGUAGE - ENGLISH GRADE 3 - TERM 3 - 4

9th Edition


THIS BOOK MAY NOT BE SOLD.

Workbooks available in this series:

- Grade R (in all official Languages);
- Literacy/Home Language Grades 1 to 6 (in all 11 official Languages);
- Mathematics Grades 1 to 3 (in all 11 official Languages);
- Mathematics Grades 4 to 9 (in Afrikaans and English);
- Life Skills Grades 1 to 3 (in all 11 official Languages); and
- Grades 1 to 6 English First Additional Language.

ISBN 978-1-4315-0206-6





Paste the stickers in the correct spaces.

ENGLISH First Additional Language — Grade 3 Book 2

ISBN 978-1-4315-0206-6





ENGLISH



Mrs Angie Motshekga, Minister of Basic Education



Mr Enver Surty,
Deputy Minister of
Basic Education

These workbooks have been developed for the children of South Africa under the leadership of the Minister of Basic Education, Mrs Angie Motshekga, and the Deputy Minister of Basic Education, Mr Enver Surty.

The Rainbow Workbooks form part of the Department of Basic Education's range of interventions aimed at improving the performance of South African learners in the first six grades. As one of the priorities of the Government's Plan of Action, this project has been made possible by the generous funding of the National Treasury. This has enabled the Department to make these workbooks, in all the official languages, available at no cost.

We hope that teachers will find these workbooks useful in their everyday teaching and in ensuring that their learners cover the curriculum. We have taken care to guide the teacher through each of the activities by the inclusion of icons that indicate what it is that the learner should do.

We sincerely hope that children will enjoy working through the book as they grow and learn, and that you, the teacher, will share their pleasure.

We wish you and your learners every success in using these workbooks.

Published by the Department of Basic Education 222 Struben Street Pretoria South Africa © Department of Basic Education Ninth edition 2019

ISBN 978-1-4315-0206-6

This book may not be sold

The Department of Basic Education has made every effort to trace copyright holders but if any have been inadvertently overlooked, the Department will be pleased to make the necessary arrangements at the first expect the

Celebrating 100 years of courageous leadership

Nelson Rolihlahla Mandela 1918-2013

"Educating all of our children must be one of our most important priorities. We all know that education, more than anything else, improves our chances of building better lives."

15 May 2008 | Message for Schools for Africa campaign Johannesburg | South Africa



Photo: NMF/Matthew Willman

Nelson Mandela was born on 18 July 1918 in the Eastern Cape in a village called Mvezo. He started school when he was 7 years old. And it was his school teacher who gave him the name Nelson. When he finished school he went to university but this was interrupted when he took part in school protests. After that he came to Johannesburg where he worked in first a mine and then in a law firm. He also went to law school but had to drop out because he couldn't afford to pay for the university fees. In 1944 he helped form the African National Congress Youth League (ANCYL) with various other people like Walter Sisulu and Anton Lambede and joined the ANC to fight against apartheid. He was jailed many times for his activities fighting for a better South Africa and in 1962 he was arrested and sentenced to 5 years in prison for leaving the country illegally and getting workers to go on strike. In 1964 he was sentenced to life imprisonment in the Rivonia trial for his role in the ANC's armed struggle. He spent over 27 years in jail. Because education was important to him he continued studying while in prison and in 1989 he received his law degree from the University of South Africa (UNISA). On February 11 1990 he was release from prison, and on 10 May 1994 he became South Africa's first black President.

Oliver Reginald Kaizana Tambo

On the 27th of October 1917, Kaizana Tambo was born in Nkantolo, Eastern Cape, then known as Pondoland. Raised with a solid foundation of hard work and respect for culture, and groomed in a village filled with strong morals and values, the "Son of Nkantolo" grew up to be loved and respected by South Africa, and the world.




On his first day at school, Kaizana's teacher asked him to come to school with an English name. His parents chose Oliver. This, and a host of experiences with some of his teacher's strict nature, made him hate school. A meeting with a smart, young man, who was a member of the debating society in a different school, changed his attitude towards education and gave him a love for discussion and debate. He later went to Holu Cross Mission near Flagstaff, where he became one of their star students

College, in Johannesburg, where he matriculated with top marks. Swelling with pride, the Eastern Cape Assembly of Traditional Leaders gave Oliver Tambo a bursary to study at Fort Hare University, where he graduated with a Bachelor of Science degree in Maths and Science. The following year, while studying towards his post-graduate qualification in Education, he was expelled from the University for participating in a student strike. St. Peter's College offered him a job as a Maths and Science teacher. It is while teaching in Johannesburg that he became a very active member of the African National Congress.

Oliver Tambo was a founding member and Secretary of the ANC Youth League in 1944; the general secretary of the ANC from 1952; the mandated leader of the ANC's Mission in Exile 1960; the President of the ANC from 1977 until 1990; then National Chairperson until 1993.

Oliver Tambo was a thoughtful, wise and warm-hearted leader. His simplicity, nurturing style, and genuine respect for all people, seemed to bring out the best in them. His life was remarkable for the profound influence he had on the ANC during the difficult years of struggle, sadness and uncertainty. During his almost fifty years of political activity in the ANC, Comrade O.R., as he affectionately came to be known, played a significant role in every key moment in the history of the Movement, until his death in 1993. Like Moses, he had led his people to the Promised Land, but was never able to enjoy the fruits of his toil.



Theme I: Back to school again Term 3: Weeks I - 5

School in winter

Discusses the picture. Reads a dialoque

Answers multiple choice questions based on the dialoque.

Phonics: oi and oy-sounds.

Uses given words to write sentences.

Writes sentences about the cold weather.

2 The seasons

Draws a picture of himself/herself dressed for the day's weather.

Tells a friend what clothes they are wearing. Writes five sentences about their picture.

Uses expressions about the weather Joins the sentences and then underlines oi and oy

Paste stickers and traces and reads words.

3 The school market

Discusses the picture

Reads text about school market.

Answers specific based on the text and the poster. Classifies different food types.

Writes sentences about the school market.

About my weekend

Draws what they did the previous weekend. Explains drawing to a friend.

Writes sentences about the picture in the past

Phonics (ai-sounds).

Rewrites sentences in the past tense. Writes a postcard in the past tense.

5 The school concert

Reads school concert programme and text Underlines and the counts frequency of "will" used

Answers questions based on the text. Phonics (ay-sounds).

Chooses five words and uses them in sentences. Paste the stickers to match the words in word box. Writes sentences about a school concert.

Theme 2: Health and safety Term 3: Weeks I – 5

6 Safety Day

Reads pamphlets on safety. Uses the words "First you must ... Then ...

Performs a role play about safety.

Completes the maze to help the fireman collect all his equipment.

Staying safe

Draws a picture to depict what the fire and road safety messages.

Writes sentences about their picture.

Phonics (i and ea-sounds).

Writes sentences using given words.

Writes words with the i- and ee-sounds copies them into the correct sound boxes.

Listen and repeat. (How much?)

Paste the stickers in the correct spaces.

Health Day

Reads text about health day Tabulates what foods should be eaten and what foods should be avoided

Discusses the food pyramid with a friend. Paste stickers to build vocabulary about the different food types.

Don't get lost

Writes a diary entry about a problem they had. Writes their personal information required in an

Sorts and writes the words into the correct sound boxes (tch, ss, sh, ch, str, ur, ea, oa-sounds)

O Just checking

Practise "I like" and "I don't like" Lists food they like and don't like.

Reads their friends' lists. Fills in the plurals.

Phonics (ou-sounds).

Chooses five words and uses them in sentences. Fills in "these" or "those"

Makes suggestions (Let's play, Let's run, Let's go)

Theme 3: he outdoors Term 3: Weeks 6 — 10

We go camping

Reads text on camping

Paste stickers to build vocabulary on camping.

Answers questions based on the text.

Phonics (a, e, sh ch-sounds).

Breaks up the words into their sounds

Writes the words in alphabetical order.

At night

Sings Twinkle twinkle little star.

Rewrites sentences in past tense.

Phonics (str-sounds).

Chooses five words and uses them in sentences.

Completes the maze by following the footprints of each animal to see what they find.

13 We go fishing

Reads a letter.

Answers questions about the letter.

Phonics (II, ss and ff sounds).

Uses given words to write sentences. Fun activity.

After fishing

Discusses school news and home news with a friend. Writes a letter to a friend about their news. Phonics (tch-sounds).

Uses given words to write sentences.

Completes the words with these sounds ch, tch

15 The fun fair

30

Reads a diary entry.
Discusses questions based on the diary entry. Phonics (ph-sounds).

Paste stickers to match words in box.

Writes sentences in the past, present and future

Theme 4: Fun with friends

16) The fancy-dress party

Reads text and invitation about a party. Answers questions based on the text. Formulates questions and then asks friends the

Getting it right

Concord using "is" or "are".

Identifies a pronoun for the underlined word. Phonics (ch-sounds)

Chooses five words and uses them in sentences. Fills in the correct punctuation marks.

Makes requests (Please can you ... Please would you)

Bongi and her friends build a tree house

Reads narrative text.

Answers specific questions based on the text.

Tabulates answers in a table.

Matches adjectives and nouns.



36

Term 3: Weeks 6 -

Fun with a friend

Plays language game. Uses a, an or some

Gives correct plurals.

Forms sentences in future tense.

Forms sentences in the past tense

Your friends are my friends

Sings a song.

Creates a verse for the sonq.

Fills in the commands in the correct speech bubble.

ENG FAL G3 BODY.indb

Theme 5: Under the sea Term 4: Weeks 1–5

21 We go deep-sea diving

Discusses picture.
Reads narrative text.
Labels diagram of a fish.
Answers questions based on the text.
Phonics (ar-sounds).
Chooses five words and uses them to write

22 Getting it right 44

Uses stickers to show degrees of comparison. Writes a caption for a picture.

Matches sentences to the correct picture.

Uses pronouns to complete the sentences.

Word game: Finds and circles the hidden words.

Paste the stickers (starfish, fish)

23 Make a shoe-box aquarium 46

Reads instructions to make a shoe-box aquarium. Explains the instructions to a friend.

Answers specific questions based on the text.

24. I can make a ... 48

Writes instructions to make an item.
Explains instructions to a friend.
Phonics (ur, er and ir-sounds).
Chooses five words and uses them to write

Tell your friend how many things there are in each circle.

Identifies plurals.

25 What we will do

50

Trace the lines to say what they will do on the weekend.

Practises sentences in the future tense.
Asks questions and records the answers.
Matches the antonyms.

Theme 6: Storybooks Term 4: Weeks 1 – 5

26 Making up a story

Chooses a book cover for the book they would like

Discuss in group what the book is about.

Answers questions about the book.

Rewrites sentences in past and future tense. Fun activity — maize.

27 Dragon and alien stories

Draws a picture of a dragon or alien.
Writes adjectives to describe the dragon or alien.
Completes the dialogue bubbles.
Writes own story using a frame.
Paste stickers in correct order.

28 About the characters 5

Writes a diary entry summarising what happens to a character.

Formulates questions to ask the characters. Asks questions based on a chart. Uses stickers to show degrees of comparison.

29 Telling the Pooh story 5

Reads story of Winnie the Pooh and tells a friend the story using "First . . . ", "Then . . . ", "Then after that . . . ", "Then finally . . . ".

Answers specific questions based on the text.

Tear-out book 5

Takes turns to read and role play the poem about Christopher Robin.



Theme 7: About time

Term L: Weeks 6-10

31 The months of the year

62

Answers questions about the months of the year. Fills in on the calendar things showing what they happened in each month.

Writes about your favourite month.

32 What we do

64

Discusses pictures with a friend.

Categorises what each child is doing and write a

Phonics (ing-sounds).

Puts picture of story into sequence. Writes a sentence for each picture. Makes up a role play about the story.

33 Telling the time

66

Discusses with a friend the things done at different times.

Paste stickers to show what is done in the day or at night.

Identifies day and night-time activities.
Uses clock hands to show different times and
discusses these with a a friend.

Phonics (y-sounds).

Draws different times on the clock and writes sentences for activities done at these times.

Practises (Say it again. Excuse me. Please could you say that again).

34 What we like to do

68

Write sentences about what each child likes and does not like.

Underline all words ending in -ing.
Writes a letter about what they did the previous

Draws a picture about what they did the previous weekend.

Theme 8: Celebrations

35 Little drummer boy

Sings the Christmas song Little Drummer Boy. Paste the stickers to make a Christmas alphabet. Tells a friend what each letter stands for. Writes the words for a celebration song.

36 Christmas time 7

Identifies which sentences are correct based on the picture.

Phonics (str, cr, dr, gr, br)

Writes Christmas cards with special messages for friends and for teacher.

37 Words and sounds

Forms words by joining the sounds (eam, ick, str, gr and tch-sounds).

Fills in card.

Makes requests (Do you have? May I have?)
Use the sounds to complete the words so that
they match the pictures.

Term 3: Weeks 6-10

38 Enter a drawing competition

Draws a picture and writes a paragraph about it. Post the form.

Certificate for completing FAL Grade 3.



ENG FAL G3 BODY.indb 1 2014/07/28 1:32 AM

THEME 1 BACK TO SCHOOL AGAIN

School in winter



et's talk Look at the picture and talk about what you see.



It is July. It's very cold and we are back at school after the school holidays.

Nomsa: I wish I had a hot-water bottle. I am very cold.

Ken: I wish I had a cup of hot soup.

Teacher: Now, children, we are going to learn about the different seasons.

Lulu: Brrrr! It's freezing!

Teacher: What season is it now? And how do we know this?

There are no leaves on the trees and it is the middle of July. Sam:

And it was below zero degrees last night. Ann:

We have a thermometer in our garden and it was

minus two degrees last night.

We had frost in our garden and it killed the plants. Nomsa:





Read the story and look at the picture again.

Then circle the number next to the correct answer.

What season was it?	
I	Summer
2	Autumn
3	Winter

Who v	Who wished for a hot-water bottle?	
I	Nomsa	
2	Sam	
3	Ken	

How did Ann know that it was freezing	
I	There was frost in the garden.
2	She saw the temperature on the thermometer.
3	The plants died.

Who wished for a cup of hot soup?	
I	Ken
2	Ann
3	Sam



Read the words and listen to the sounds. Then choose five words and use them to write five sentences in your exercise book.

Circle the words in the word box that match the picture.

boil	soil
toi	coin
oil	spoil

soya	toys
coy	boy
Roy	annoy



Write five sentences about what the children wanted to do to get warm.

1	1
3	~
1	U

ENG FAL G3 BODY.ii

The seasons



Draw a picture of yourself dressed for today's weather. Tell your friend what clothes you are wearing.



Let's write

Write five sentences about your picture.



Listen and repeat



It is very cold.

I am shivering.

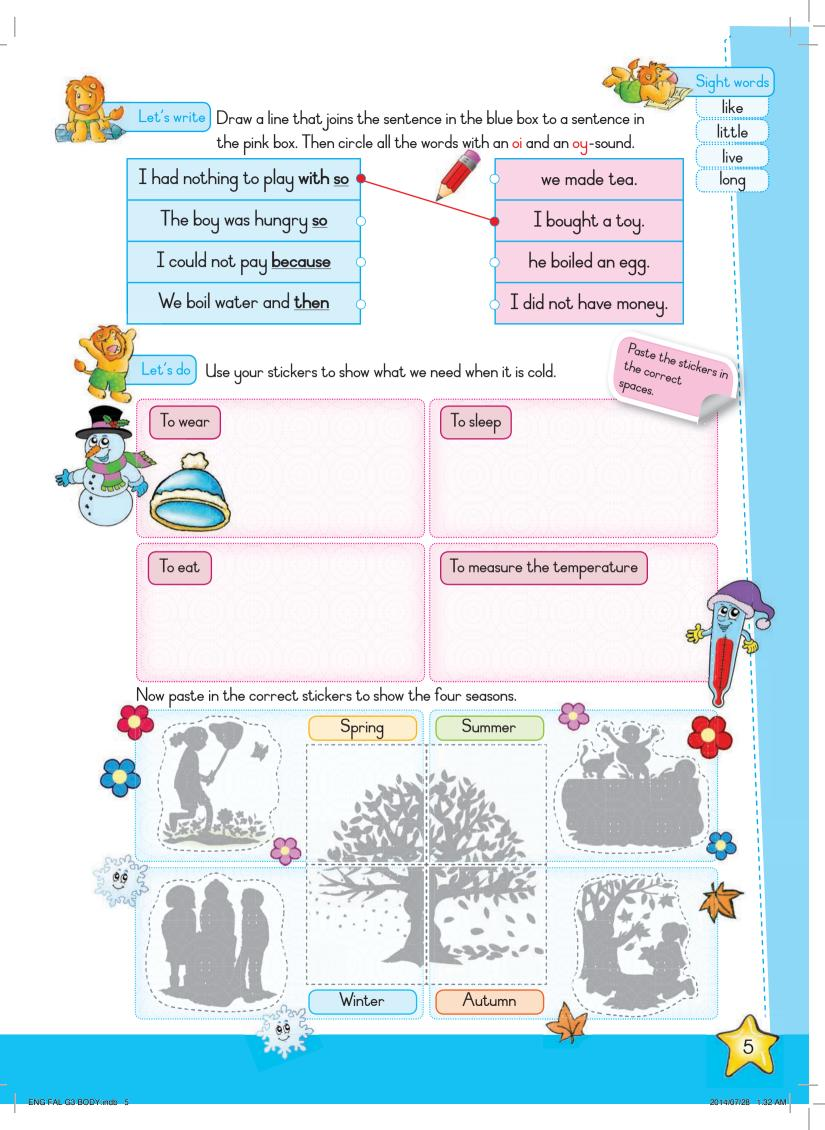
I am as cold as ice.

My fingers are cold.

I wish I had a hot-water bottle.








The school market

Look at the picture and then talk to your friend about the school market.



Every year in August our school has a market to raise money. We all help. Even our parents and teachers help. They cook the food and the children play games and have different kinds of races.

We always enjoy the market. There is always lots do and so much to eat. We hope that it will not rain.



ENC EAL C2 RODV inch 6



ENG FAL G3 BODY

Let's write

Read the poster and the story and then fill in the correct answers.

On what date is the school market?

What time will the school market start and end?

How much is the entry fee?

Will you see old people or young people at the market? Why?



Make a list of different foods that you can buy at the school market.

Meals	Snacks	Sweet food

Let's write Write five ser	tences about the school	ol market.	

About my weekend



Draw three things you did last weekend.

Show your friend your pictures and tell him or her what you did.





Let's write

Now write a sentence about each picture. You must write them in the past tense.

2

3




Read the words and listen to the sounds. Then choose five words and use them to write five sentences in your exercise book.

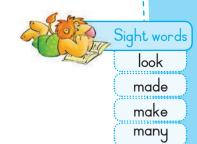


rain	pail	stain
main	trail	strain
pain	grain	tr <mark>ai</mark> n

Circle the words in the word box that match the pictures.







Use these words to help you to write these sentences in the past tense.

was

went

walked

It is cold.	
Yesterday it was	
It is raining.	
Yesterday	
${ m I}$ go to school by bus.	
Yesterday	
John walks to school.	
Yesterday	



Let's write

Now write a postcard to your friend and tell her or him what you did last weekend.

When we talk about things that happened in the past we usually add -ed to the verb.

Friend's name
House number and street
City or town
Postal code

ENG-FAL G3-BODY.indb 9 2014/07/28 1:33 A

The school concert



Read the programme and the story. Then underline the word will and count how many times it is used on this page.

What will you see?

New Town School Concert

| September Date:

New Town School Hall Time:

Where:

Programme

Grade 4 Choir

Grade 3 Gumboot dancers

Grade 2 Spring dance

Grade 5 The cat and the mouse

Prizegiving

When we talk about things that will happen in the future we use the future tense.

Next month New Town School will have its Spring Concert. The children will sing and dance. First the choir will sing. They will sing The Lion King and Twinkle Twinkle Little Star.

Then Nomsa and Ann will do a special dance about the Cat and the Mouse.

Lastly, the principal will hand out prizes.

I hope that I will get a prize.





Read the programme and the story and then answer these questions.





Which class will sing in the choir?

What songs will they sing?

Which class will do the Gumboot Dance?

Which class will do the Spring Dance?

Who will do the Cat and the Mouse Dance?

On what date will the concert be held?

At what time will it start?



Word work

Read the words and listen to the sounds. Then choose five words and use them to write five sentences in your exercise book.

Circle the word in the word box that match the picture.

day	pay	ray
may	bay	gay
say	lay	hay



Let's write

Write five sentences about a school concert.





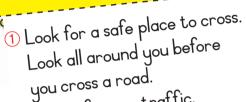
ENG-FAL G3-BODY.indb 11 2014/07/28 1:33 A

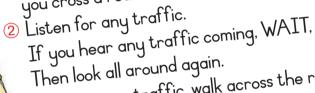
6

Ferm 3 – Week 1 – 5

Safety Day







3 If there is no traffic, walk across the road. Look and listen for traffic while you cross





Use the words:

Then you must ...


Lastly you must ...

• Make up a role play to tell your friends what the traffic officer says.

• Then make up a role play to tell your friends what the fireman says.







ENG-FAL G3-BODY.indb 13 2014/07/28 1:33-A





Now draw a picture to show one of the warnings the fireman or the traffic officer gave the children.



Now write five sentences about your picture.




Read the words and listen to the sounds. Listen to how the words in the blue boxes sound different to those in the pink boxes. Use five words to write five sentences in your exercise book.



hip	heap
lip	leaf
nit	neat


rip	reap	
tip	teat	
clip	clean	





ENG-FAL G3 BODY.indb 15 2014/07/28 - 1:33 All





Let's read

Today the nurse came to our school.

She said that we must eat good food to stay healthy.

She showed us a food chart. We must eat more food from the bottom of the food pyramid. We must not eat sweets

or chips, and we must not drink fizzy cooldrinks.

We must rather drink milk and water.

We should eat fruit and vegetables every day. We should start a vegetable garden and grow vegetables around our house.



Let's write

In the first column write down what foods we should eat every day.

Then in the second column write down the foods that we should not eat.

Should eat	

	Sho	uld n	ot e	at	



Meat, fish, chicken and eggs

Dairy products



17

ENG-FAL G3-BODY.indb 17 2014/07/28 1:33 A

Don't get lost s





Write down the details you should know if you get lost. Try to memorise the information.

NAME AND SURNAME:

TELEPHONE:

ADDRESS:

MY FINGERPRINTS:

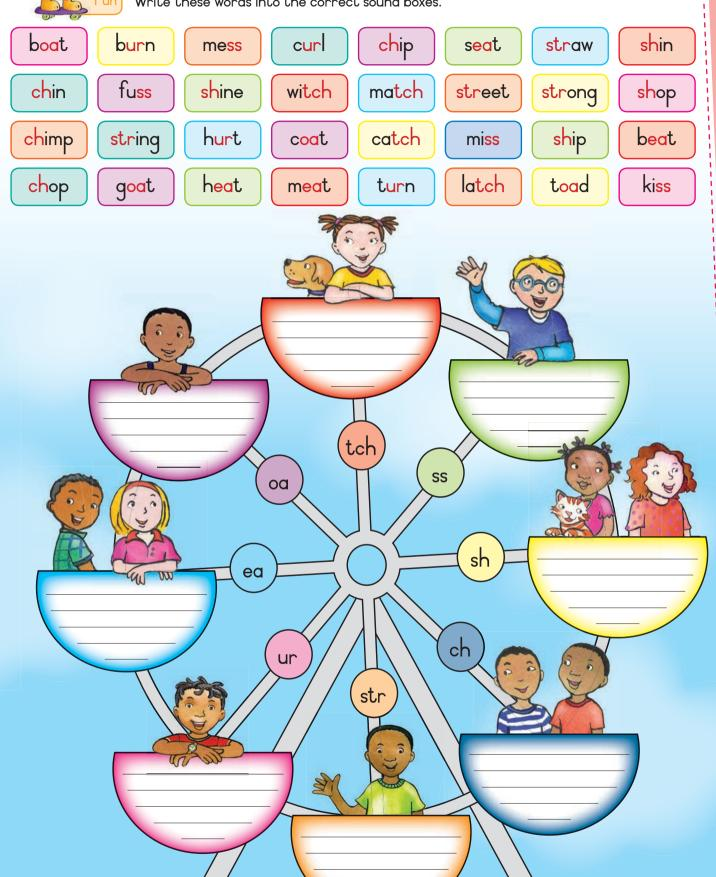
Use lipstick or ink and press your left and right thumbprint here.

LEFT

RIGHT



Write these words into the correct sound boxes.



19

Just checking



Now make a list of foods you like, and foods you don't like.

Then read your friend's lists and say what foods he or she likes and does not like.

	J
I like	
carrots	



Tell your friend what foods you like, and what foods you

don't like.

Say:

I like carrots but I don't like beans.



Plurals

Let's write

Fill in the plurals.

Remember

Some unusual plurals to remember:

Singular	Plural 🔎
cat	cats
dog	
star	
apple	
book	
lip	
pet	

	Singular	Plural
SE	tooth	teeth
	child	children
	foot	feet
	man	men
	person	people
E S	fish	fish 🎸
	sheep	sheep





Read the words and listen to the sounds.

Then choose five words and use them to write five sentences in your exercise book.



that match the picture.

Circle the words in the word box

	round
100 A	found
	bound

round	sound	mouse
found	loud	house
bound	out	count

Fill in either these or those.

If things are near, use these.

If they are far, use those.



These are my books.

are planes.

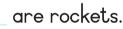


are stars.

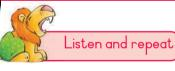


are pets.

are planets.



are vegetables.






Making suggestions
Let's play in the park.
Let's play soccer.
Let's go to the beach.
Let's run to class.
Let's read a story.
Let's go to the library.



21

We go camping

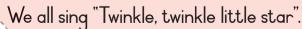


Have you ever been camping? We are at a school camp in a game park and we are having a good time. We cook our food on a fire and we sleep in a tent. Tonight it is very, very dark and so we have to use our torches for light.

We hear the animal noises all the time. The owls hoot and the frogs and toads croak.

Ken and Nomsa want to follow the animal footprints to see if they can find a lion or an elephant. I hope that they don't find any lions near our tent.

Because it is a dark night we can see millions of stars shining through the trees.







2014/07/28 1:34 AM

At night



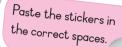


Twinkle, twinkle little star

Twinkle, twinkle, little star, How I wonder what you are. Up above the world so high, Like a diamond in the sky.

When the blazing sun is gone, When he nothing shines upon, Then you show your little light, Twinkle, twinkle, all the night.

Twinkle, twinkle, little star. How I wonder what you are. Up above the world so high, Like a diamond in the sky.







Re-write these sentences starting with "Yesterday". We have done the first one for you.

We walk in the dark.

Yesterday we walked in the dark.

We cook our food on the fire.

Yesterday

Nomsa and Ken look for a lion.

Yesterday

Today we are at a camp.

Yesterday



Read the words and listen to the sounds.

Then choose five words and use them to write five sentences in your exercise book.

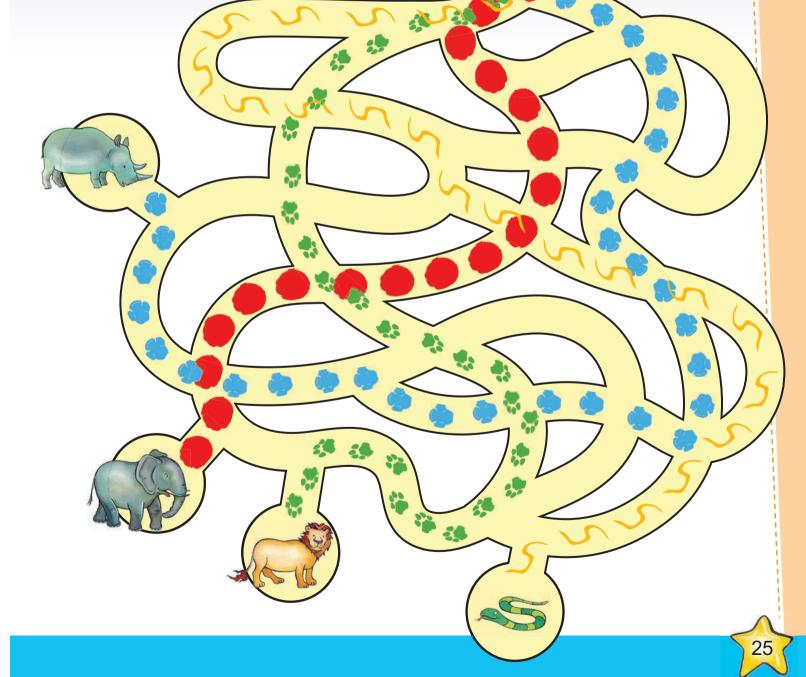
Circle the word in the word box that match the picture.




street	stretch	strut	
stroll	stress	stream	
string	strum	strong	



Follow the footprints and see what animal you find.



ENG-FAL G3-BODY, indb 25 2014/07/28 1:34 AM





27 Lake Road New Town 3074 6 September 2015

Dear John

We had a long weekend and so my father took us to the dam to fish. We took our fishing rods. We also took a big pot and pan to cook the fish that we caught.

We waited and waited but we did not catch anything. Then Nomsa played with the frogs. Sam climbed the tree and Ann fed the ducks.

Soon the sun started to set and so we drove home.

We were all very hungry by the time we arrived

home. I hope that next long weekend you

will go fishing with us.

Your friend

Jabu



Sight words jump

jump just

keep

kind

Who wrote the letter?

Who did he write the letter to?

On what date did he write the letter?

Why did they take a pot and pan to the river?




Word work

Read the words and listen to the end sounds. Then choose five words and use them to write five sentences in your exercise book.



bell	fuss	stuff
tell	mess	bluff
sme	miss	cuff
we	bless	fluff

Circle the words in the word box that match the picture.



ENG FAL G3 BODY.indb _ 27 2014/07/28 _ 1.34 .

After fishing

Postal code

Write the date here



Talk with your friend about your news.

Talk about things that happened at school and at home.



Now write a letter to tell your friend all your news.



Dear

From

Write your name here



28



Read the words and listen to the sounds.

Then choose five words and use them to write five sentences in your exercise book.

Circle the words in the word box that match the picture.

hatch	witch	latch
catch	hitch	patch
match	kitchen	watch





Complete these words by adding ch, tch or str.

ch

tch

str



hatch



__ong



bun___



wa



___eet



ca____



tor___




wi____



aw



scra____



____ipes



___eese



.et's talk

The fun fair

Read this page from Ann's diary.

15 September

Dear Diary

Today we went with our friends to the fun fair. We went for lots of rides on the big wheel and on the merry-go-round.

Later, Nomsa and I got lost. We did not know where to find the others.

We looked all over and we called our teacher's name, but we could not find them. It was starting to get dark and I was afraid. Nomsa started to cry.

Then we saw a police woman. She helped us to find our teacher.

We had one more ride and then we got

back on the bus and we drove home.

I never want to be lost again.

Talk to your friend about what happened to Nomsa and Ann.



Circle the words in the word box that match the picture.



Read the words and listen to the sounds. Then choose five words and use them to write five sentences in your exercise book.



phone	phonics	geography	elephant
phase	phony	nephew	dolphin
photo	orphan	trophy	alphabet



Write sentences about each of the pictures. We have started one of the sentences for you. Use these words to help you.

sing

sanq

singing

ride

rode

riding

paint

painted

painting



Yesterday I

 $\mathsf{Today}\, I$

 $\label{tomorrow} \mbox{Tomorrow I will sing.}$





Yesterday I

 $\mathsf{Today}\, I$

 $\mathsf{Tomorrow}\;I\;\mathsf{will}$



Yesterday I

 $\mathsf{Today}\, I$

Tomorrow I will

ENG-FAL G3-BODY.indb 31 2014/07/28 1:34-A

16

Term 3 – Week 6 – 10

The fancy-dress party



Today Jabu turned nine. We had a party under the trees next to the lake. Spring is a good time to have a party because it is not too hot

Everyone dressed up for the party. We had Superman and Spiderman and Minnie Mouse and even Winnie the Pooh.

We could not recognise our friends.

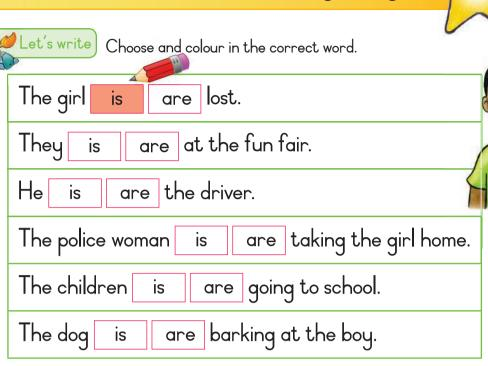
or too cold.





ENG FAL G3 BODY:indb 33 2014/07/28 1:35 AM

Getting it right





Read each sentence, then circle the pronoun that you can use instead of the underlined word.

You	He	She	We	They	It
You	Не	She	We	They	It
You	Не	She	We	They	It
You	Не	She	We	They	It
You	Не	She	We	They	It
You	Не	She	We	They	It
You	Не	She	We	They	It
You	Не	She	We	They	It
You	Не	She	We	They	It
You	Не	She	We	They	It
	You You You You You You You	You He	You He She	You He She We	You He She We They

Read the words and listen to the sounds. Then choose five words and use them to write five sentences in your exercise book.

Circle the words in the word box that match the stickers.

change	church	bunch	chair
chase	child	lunch	cheese
charge	chop	crunch	chain

Fill in the correct punctuation mark at the

How old are you

I live in Limpopo

Where do you live

No, don't do that

Ken is my best friend

When is your birthday

Will you give me a lift, please

champion

end of each of these sentences.

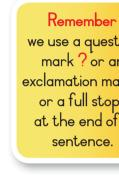
Congratulations, you are the new





we use a question mark? or an exclamation mark or a full stop at the end of a

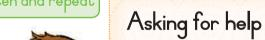












Please can you help me? I am lost.

Please can you show me the way?

Please would you switch on the light?

Will you give me a lift, please?


Please would you bring back my book?

Please would you send my mom an SMS?

Please would you open the door?

Please would you sharpen my pencil?





Today the children decide to make a tree house. Ann brings some long planks and Jabu brings some sharp nails, a thick rope and some heavy tools.

They want to build a tree house in the big green tree in Bongi's garden. Bongi's dad helps them to cut the wood and nail it to the strong branches. They tie the thick rope to the branch so they can climb up to the tree house.

"This will be a good place to sit and read," Ann says excitedly.

"Yes!" says Jabu with delight. "On the weekend I will bring my computer games and sit and play them in the tree house."

"I will bring a soft pillow and my blue blanket and have a sleep," says Bongi as she yawns. "You'd better be careful not to fall asleep," her father warns.

And then, just as they are about to climb up into the tree house, the dark clouds cover the sky. There is a loud clap of thunder and it begins to pour with rain.

"Oh no!" Ann wails.



Write what each child brought to make the tree house. Then write what each child wanted to do in the tree house.

Name	What did he/she bring to build the tree house?	What did he/she want to do in the tree house?
Bongi		
Ann		
Jabu		


Why did Bongi's father warn them not to fall asleep in the tree house?

Why could they not climb into the tree house on that day?



Look at the words in bold in the story. They are adjectives. Circle the nouns they describe.

Then draw lines to match the adjectives in the top row with the nouns they describe.



soft

hard

cold



sharp

hot

knife pillow rock fire cupcake ice cream

Fun with a friend



Play this game with your friend. Throw a dice and then say the correct answer. Then fill in the answer in the correct space. The first one to

complete the game is the winner.

Play this game again to make sure you fill in all the answers.

Level 1: Fill in the missing words. Choose from a, an or some.

Level 2: Form sentences in the future tense (will).

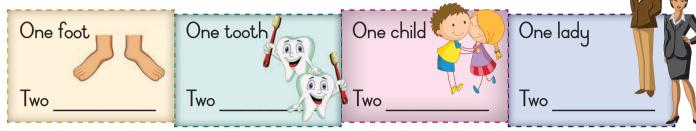
Level 3: Form sentences in the past tense.


Level 4: Give the correct plurals for these words.

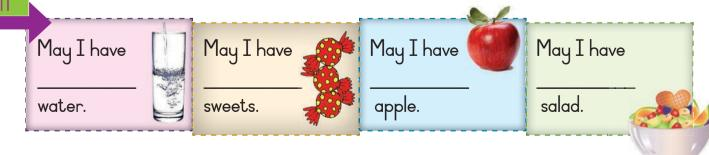


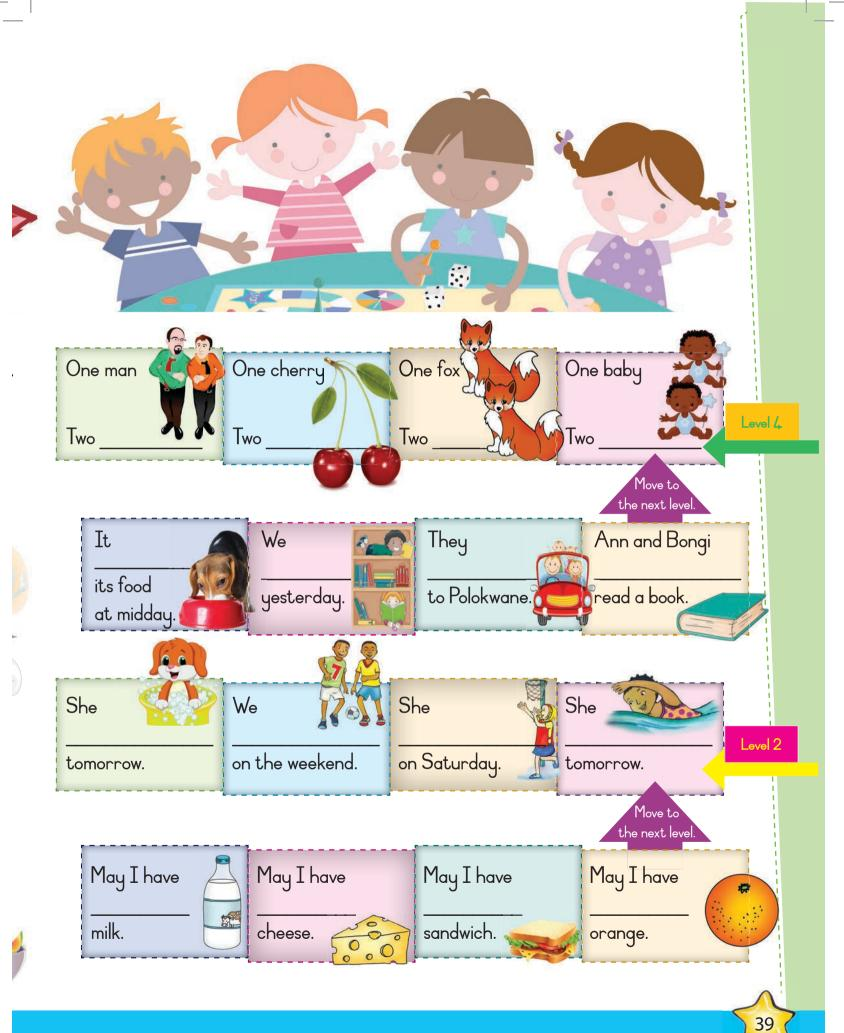
to help

You.









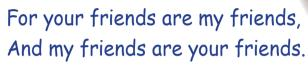
ENG-FAL G3-BODY.indb 39 2014/07/28_1:35-AM

Your friends are my friends



The more we get together, Together, together. The more we get together, The happier we'll be.

Chorus



The more we get together,

The happier we'll be.

The more we play together, Together, together.

The more we play together, The happier we'll be.

Chorus

The more we sing together, Together, together. The more we clap together,

The more we clap together, The happier we'll be.





Now make up your own verses by filling in verbs.

The more we _____together,

Together, together.


The more we _____together,

The happier we'll be.

Chorus







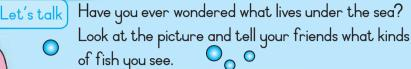
ENG-FAL G3-BODY.indb 41 2014/07/28 1:36 A

THEME 5 UNDER THE SEA

21

erm 4 – Week 1 – 5

We go deep-sea diving





Paste the sticker in the correct space

Last weekend Jabu and his friends went diving. They went under the sea. They wore flippers on their feet to help them swim strongly. They also wore goggles so that they could see under the water. They saw hundreds of different fish swimming in and out of the seaweed.

Sea horses

They can change their colour to protect themselves. Their eyes move separately so they can see all around them.



They can also change colour. They are soft and can squeeze through small spaces. They have eight long arms that help them swim very fast.

Clown fish

They are quite small, but they are easy to see They are orange or red, with big white stripes all over their bodies.

Starfish

They have five arms. If one arm breaks off, another one just grows in its place.

Sea snakes

They look like stripey snakes swimming in the sea.

Jellyfish

They look like big blobs of jelly floating around.





Label this fish. We have filled in some of the labels for you. Write the rest into the correct spaces.

old on once

nostrils

gill

eye lower jaw

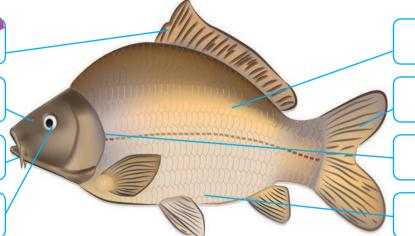
belly

tail

fin

scales

fin 🗸



scales



Let's write

Answer these questions.

Name three different fish that Jabu and his friends saw in the sea.

What happens if a starfish loses one of its arms?

Why do sea horses change their colour?



Read the words and listen to the sounds. Then choose five words and use them to write five sentences in your exercise book.

Circle the words in the word box that match the pictures.



star	hard	alarm	car
jar	barn	far	card
yard	harm	smart	farm

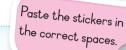


ENG FAL G3 BODY.indb 43 2014/07/28 1:36 AN

Getting it right



Paste in the missing stickers in the correct order.





hotter

hottest



higher

highest

Now write a sentence about one of the pictures.



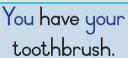
isten and repeat


Say the sentence aloud. Then draw a line $\,$ from the sentence to the correct picture.













It has its bone.

We have our books.

They have their dolls.










ENG FAL G3 BODY.indb 45 2014/07/28 1:36 AM

Make a shoe-box aquarium



What you need

- A shoe box
- A paint brush
- Some blue and green paint
- Sticky tape
- A pair of scissors
- Fish and seaweed stickers
- Stones and shells

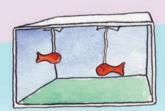


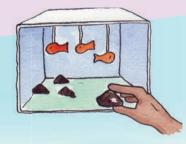


What you must do

- I. Paint the inside of a shoe box using blue and green paint.
- 2. Turn the box on its side.
- 3. When the paint is dry, paste the seaweed stickers on the back and sides of the box.
- 4. Cut out the fish on the next page.
- 5. Cut five pieces of string about 10 cm to 15 cm long.
- 6. Stick a piece of string onto each fish using sticky tape.
- 7. Stick the other end of the string onto the top of the shoe box so that the fish hang down.
- 8. Put stones and shells onto the bottom of the box so that it looks like the sea bed.









Now explain to your friend what you need and what you must do to make the shoe-box aquarium. Take it in turns to say:

First you must ...

Then you must ...





Look at the instructions and then write down answers to these questions.



only onto

What is the first thing you must do?

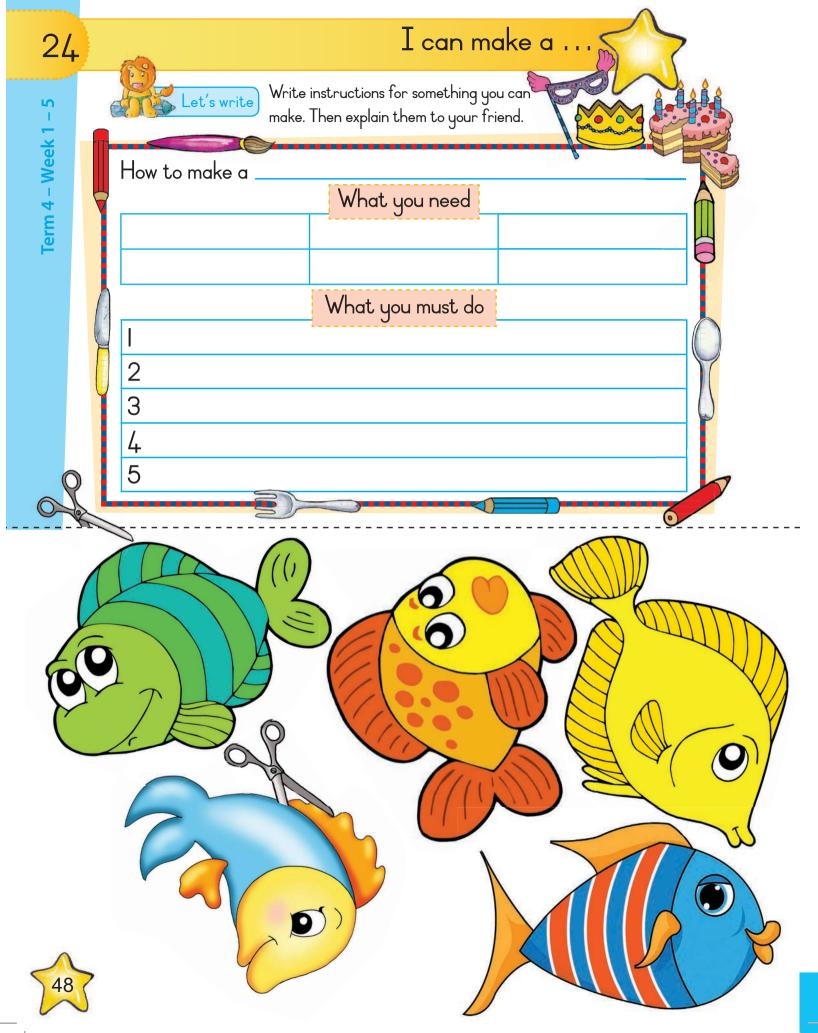
What is the last thing you must do?

What do you need the sticky tape for?

Why do you need blue and green paint?

What do you do after the paint is dry?



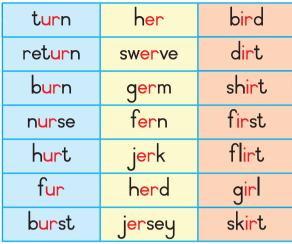




Read the words and listen to the sounds. Then choose five words and use them to write five sentences in your exercise book.

Circle the words in the word box that match the pictures.







00




Tell your friend how many things there are in each circle. Say:

These are cherries.

This is a cherry.

39

Now complete this table. Look at the pictures on the right to find the plural of each word in the column on the left. Rewrite the word.





ENG-FAL G3 BODY.indb 49 2014/07/28 - 1:37 AM

What we will do





Paste the stickers in the correct spaces.

Trace the lines to find out what they will do on the weekend. Then say:



Nomsa will play with the cat.











Nomsa


Sam and Dan

Jabu

Ann

Ken

Read



Ride his bike



Play tennis



Play with the cat

Play soccer



Tomorrow I will do my homework. Tomorrow he will go to soccer.

Tomorrow she will go to school.

Next week we will have a concert.

Next week they will go to Durban.







Ask five of your friends what they will do on the weekend.

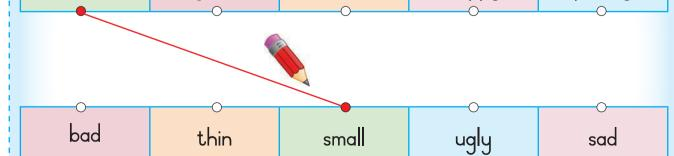
may me

Name	What will he or she do?	much must
John	Play soccer	

Now say what each of your friends will do on the weekend.

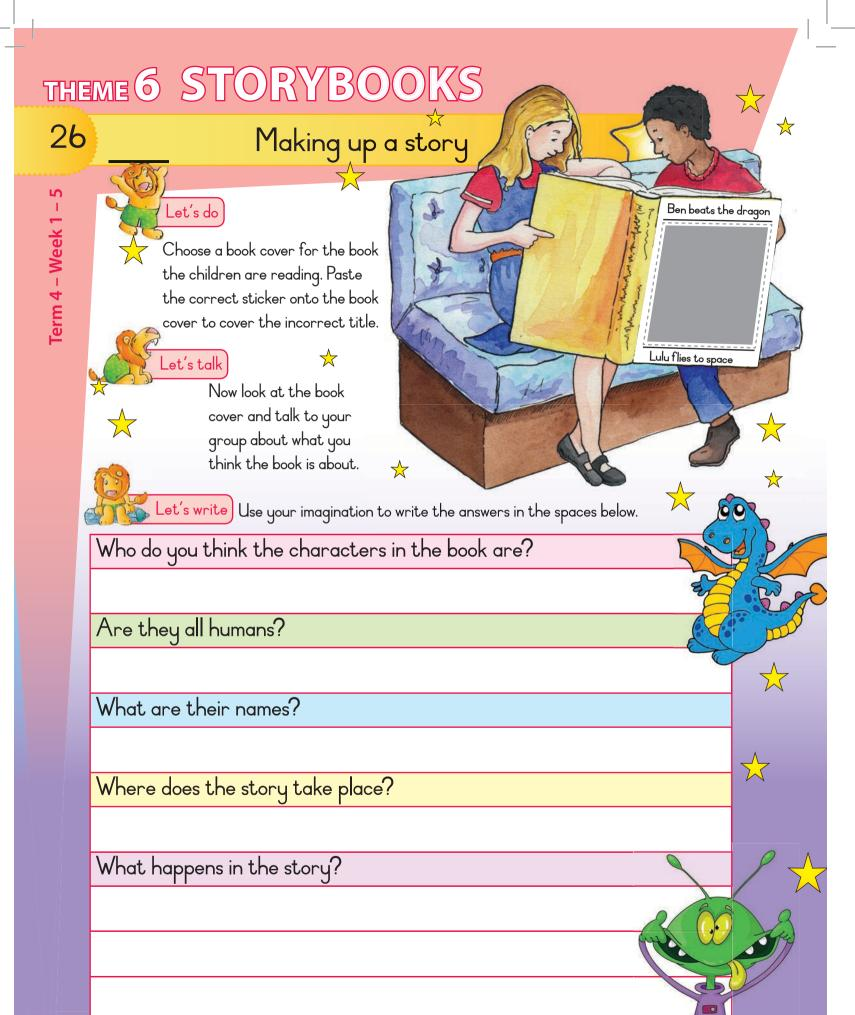


big good fat happy pretty



51

ENG-FAL G3 BODY.indb _51 2014/07/28 _ 1:37 AN







Re-write these sentences in the past tense and then in the future tense.

open

or

our out

Today I am meeting a dragon.

Yesterday

Next week

 ${
m I}$ am flying to space to see an alien now.

Yesterday

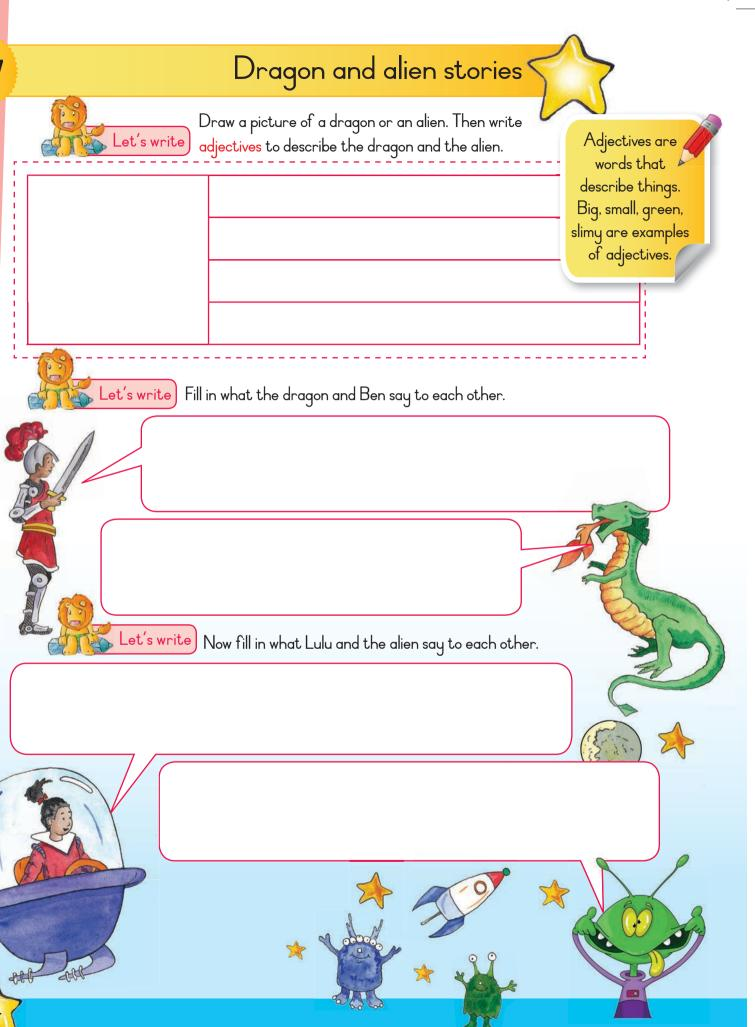
Tomorrow

I am doing my homework.

Yesterday

Tomorrow







Find out from the children in your class how many of them chose the dragon book and how many chose the book about the alien.

Draw a chart to show which book the

Colour in one block on the left for each child who chose the dragon book.

Colour in one block on the right for each child who chose the alien book. Start at the bottom.



Ю

6





How many children chose each book?

Which book did most children choose?

Why do you think most children chose this book?



Paste in the missing stickers in the correct order. Then write a sentence about one of the pictures.

Paste the stickers in the correct spaces.







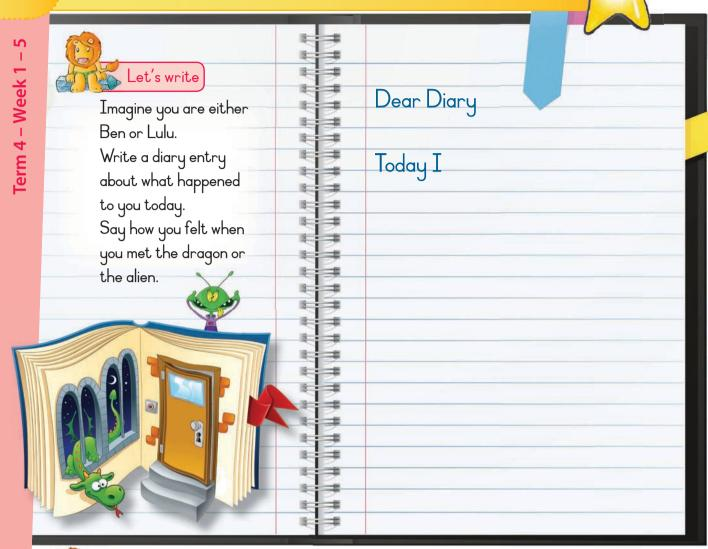






ENG FAL G3 BODY.in

About the characters





Write down the questions you would ask the alien or the dragon. Start with these words and remember to use a question mark? at the end of each question.

What	
Where	
Why When	
Who	
How	

Can you write a story?

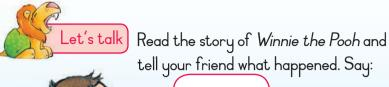




Write a story about Let's write meeting an alien or meeting a dragon.	No.
Today I	2
Then	
After that	
Finally	
	ſ
	ſ
	1



Telling the Pooh story




First ...

Then ...

Then after that ...

Then finally ...




Now fill in the answers to these questions.

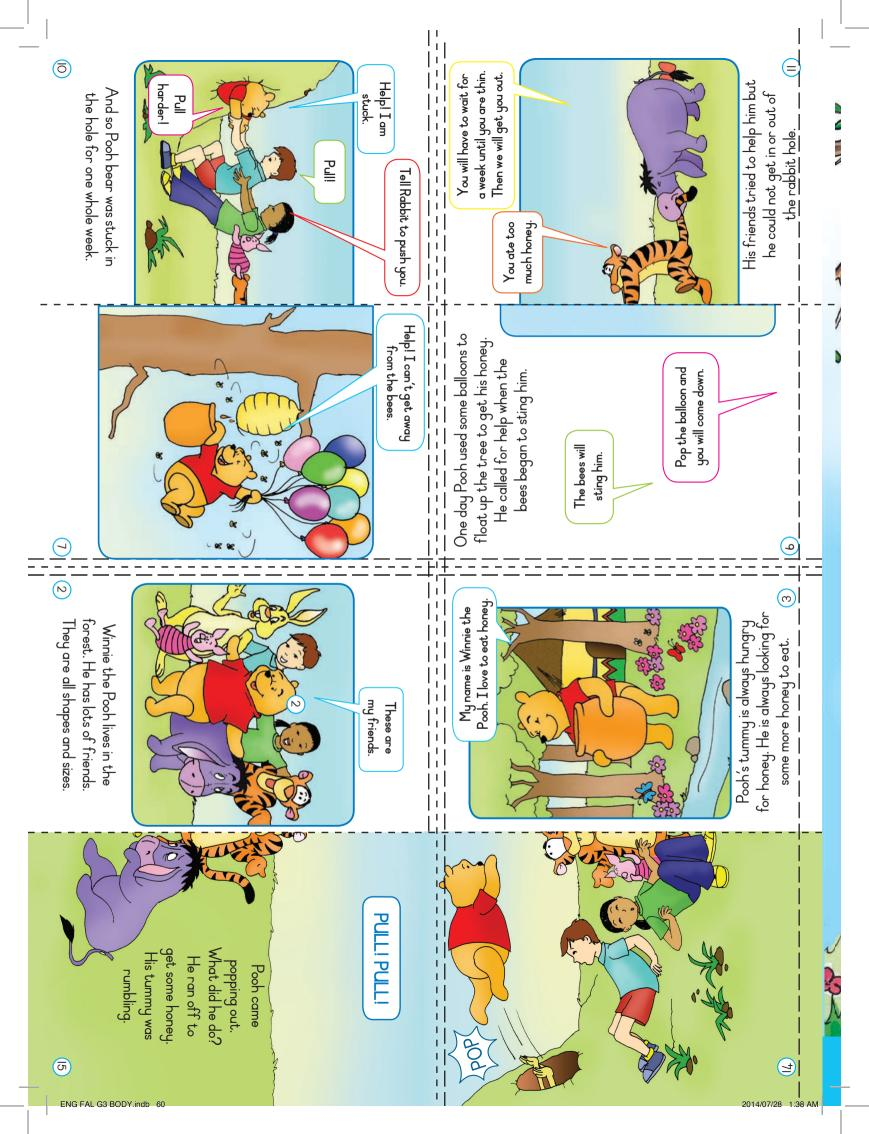
Who are the characters in the story?

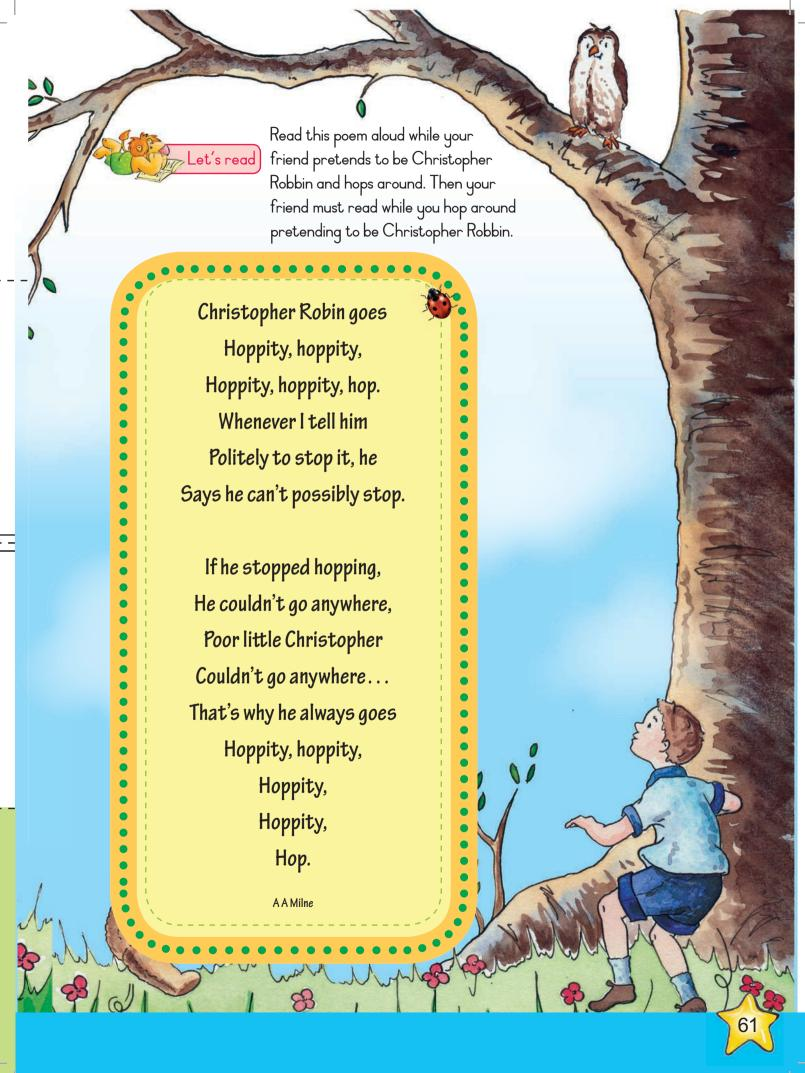
Where did the story happen? What is the setting?

What happened at the end of the story?









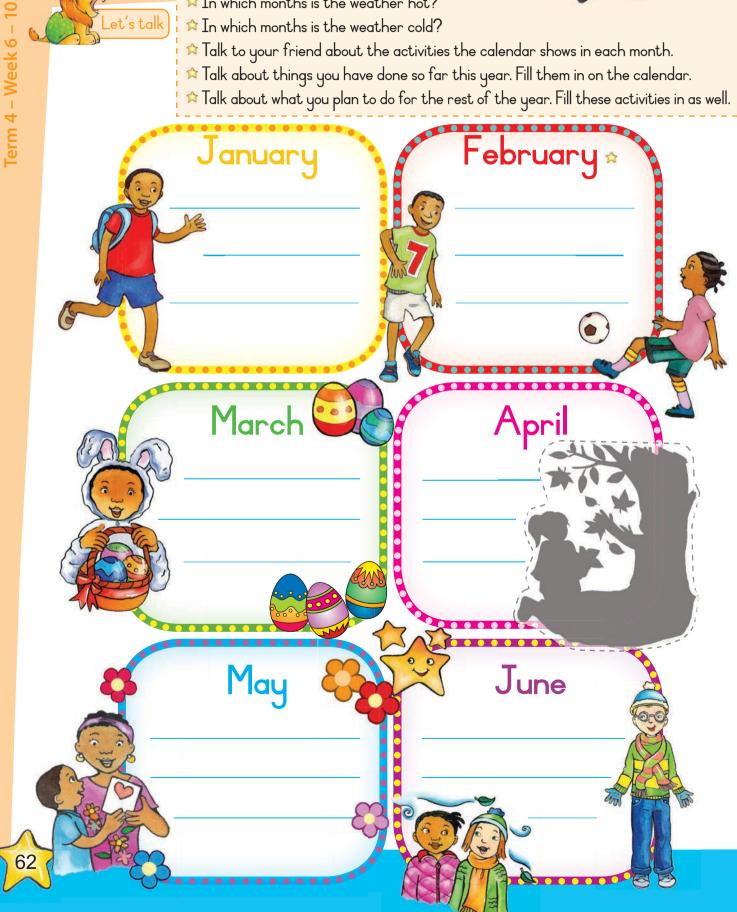
ENG-FAL G3-BODY.indb - 61 2014/07/28 - 1:38 AM

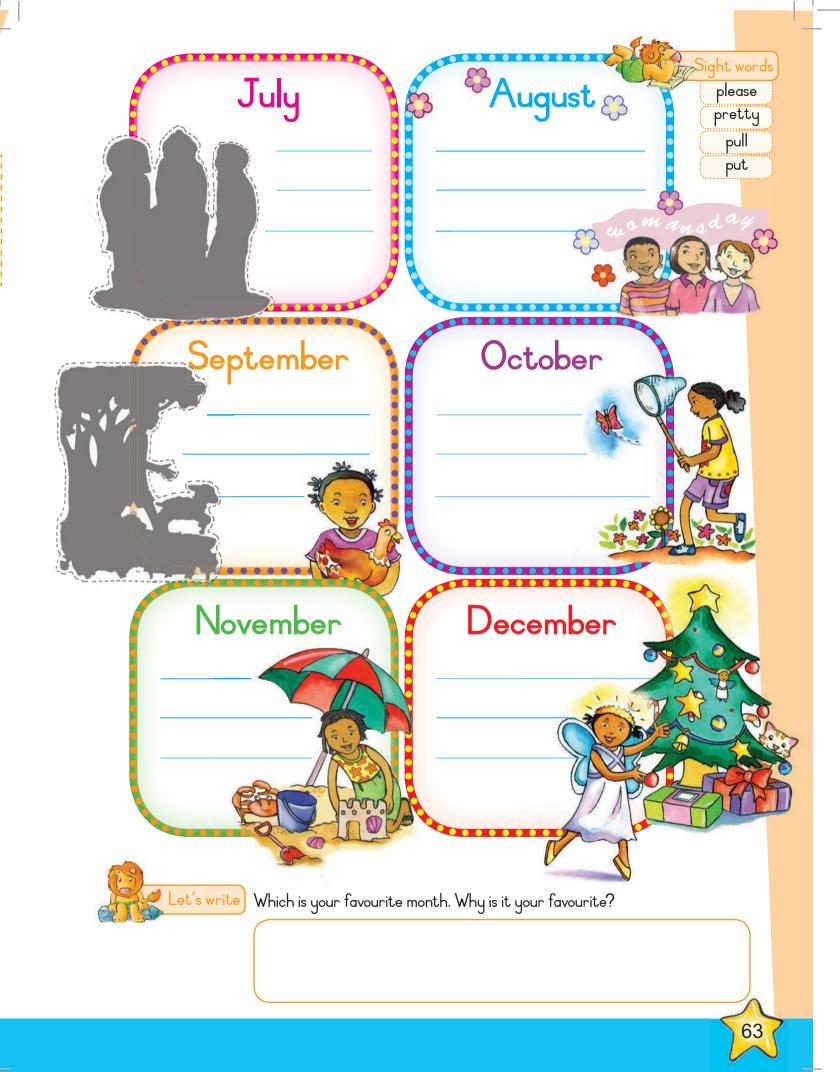
31

The months of the year



- ☆ In which months is the weather hot?
- in which months is the weather cold?
- Talk to your friend about the activities the calendar shows in each month.
- Talk about things you have done so far this year. Fill them in on the calendar.
- Talk about what you plan to do for the rest of the year. Fill these activities in as well.





FAL Gr3 Theme 4.indd 63 2014/07/28 2:00 AM

What we do



Let's talk

Look at what these children are doing.

Talk to your friend about what each child is doing.



Let's write

Now fill in the number of the picture under the correct heading.

Then write a caption next to the number saying what they are doing.

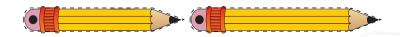
Schoolwork 13 reading Playing

Caring for myself

Using transport

Housework

64





Read the words and listen to the sounds. Then choose five words and use them to write five sentences in your exercise book.

Circle the words in the word box that match the pictures.




swimming	walking	baking	dancing
singing	talking	waking	skipping
running	joking	taking	jumping

Let's write

Put these picture stickers in the correct order and then write a sentence about what is happening in each picture.


Paste the stickers in the correct spaces.



The dog chased the cat up the tree.

4

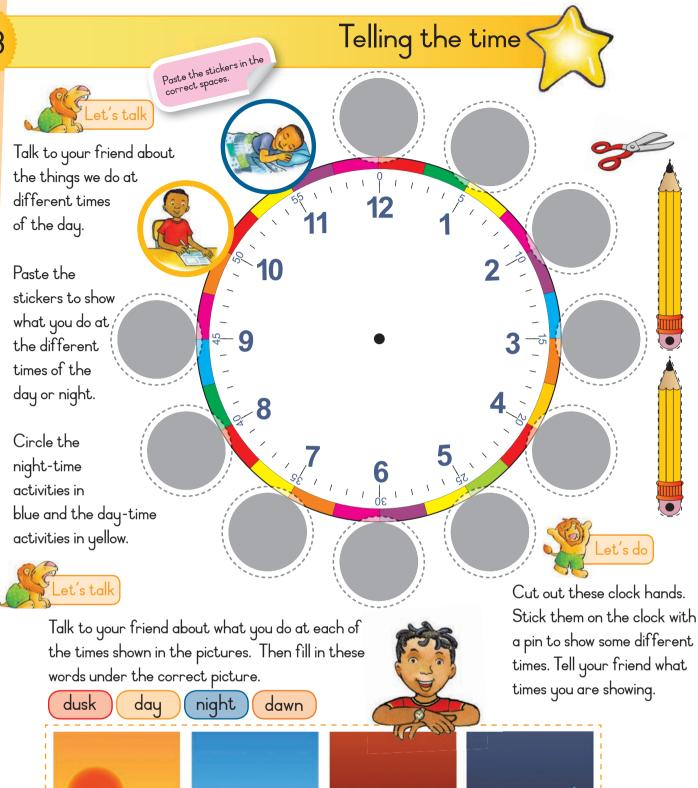
3





Make up a role play about this story. Decide how many role players you will need. Then present your role play to the class.

ENG-FAL G3 BODY.indb 65 2014/07/28 - 1:39 AM





ENG-FAL G3-BODY, indb = 66 2014/07/28 = 1:39 AM



Read the words and listen to how the letter y in the blue box sounds different from the letter y in the yellow box. Then choose five words and use them to write five sentences in your exercise book.

Circle the words in the word box that match the pictures.



dummy	berry
bunny	silly
funny	puppy

why	fly
try	cry
my	sly



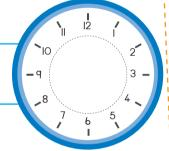


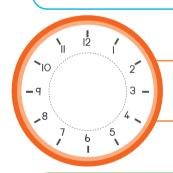
Let's write

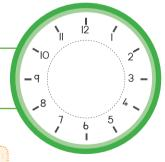
Draw the clock hands to show different times on these clocks. Then write a sentence about what you usually do at those times.













_isten and repeat




Say it again!

I am sorry, I did not hear you.

Excuse me, I did not hear you.

Please could you say that again.

Please repeat what you said.



67

What we like to do



Look at the pictures and tell your friend what the children like or don't like.

Say:

Ann likes riding a bike and eating bananas.

Ann does not like watching TV and eating chips.

	Likes	Doesn't like	Likes	Doesn't like
Ann	3	TV NEWS © 6		
Ken				
Sam				
Nomsa				



Now write one sentence about what each child likes and does not like. Then underline all the words that end in -inq.

68

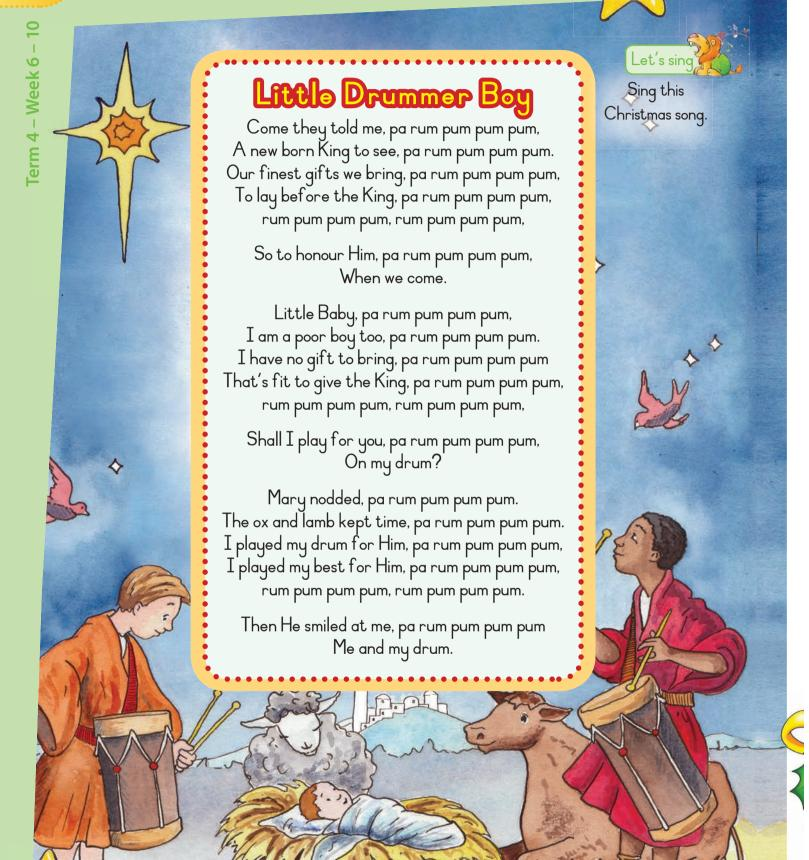


ENG-FAL G3-BODY.indb - 69 2014/07/28 - 1:39 A

THEME 8 CELEBRATIONS

35

Little drummer boy



70



Paste the stickers and make a Christmas alphabet. Tell your friend what each letter stands for.




ď	² b	3 C	4 d	⁵ e
⁶ f	⁷ 9	g	q	j
" k	12	m n	14 O	15
16 Q	¹⁷	I8 S	ig t	20 U V
2l W	22	〈	²³ y	24 Z



Do you know any other Christmas songs?
Write the words of another song that is sung for a celebration.

Christmas time



Listen and repeat Tick v the sentences that are correct. If they are not correct, put an x and then write the correct answer.

There are ten people in this picture.	
The baby is crying.	
The cat is running from the dog.	
There are ten presents under the tree.	
There is a star on the girl's pink blouse.	
Everyone looks unhappy.	
It is night time.	
Three children are about to come through the door.	
\ \ \ \ \ \ \ \ \ \ \ \ \ \ \ \ \ \ \	



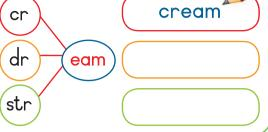
ENG FAL G3 BODY.indb - 73 2014/07/28 1:39 AM

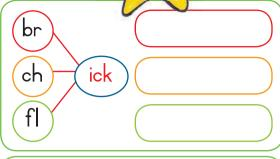


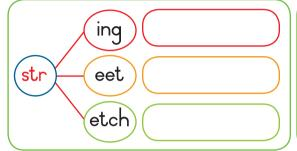
Word work

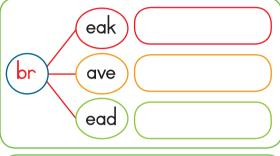
Do these word sums.



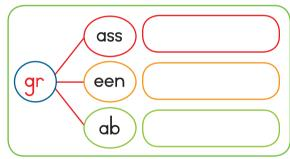


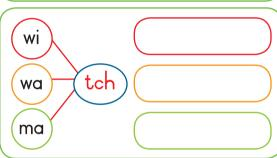







Cut out and fold the competition form and post it to.







Enter a drawing competition





- Have you enjoyed learning English?
- Have you benefited from learning English?
- Have you been able to use English outside of the classroom?
- Enter this competition and tell the Minister of Education about a special experience you had using English.













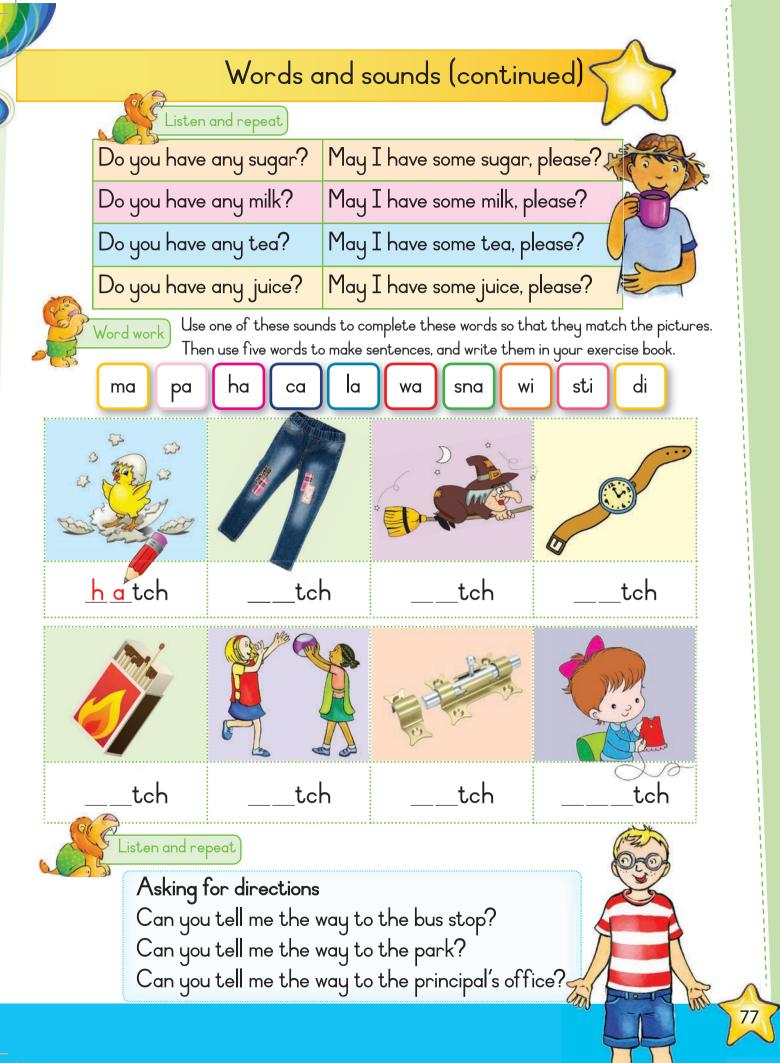
Name:	Grade:
Surname:	School:
Phone number:	School phone number:
Home language:	Address:
Address:	
	Teacher's name:

ENG FALCS RODV inch 75

_		
_	glue here glue here	
	Let's write Draw a picture to show a situation where you have needed to use English.	1
ľ		1
ı		
ı		
	I I I	
	I I I	
	I I I	
	1 1 1	
	I I I	
	1 1 1	
	, 	
	I I I	
	1 1 1	
ı	I I	
ı	I I I	
ı		
ı	1 1 1	
	I I	
ı	I I I	
	I I	


ENG FAL G3 BODY.indb 76 2014/07/28 1:40 AN

Write a paragraph explaining your picture.



ENG-FAL G3 BODY.indb 77





You need to tell someone if anybody touches your private parts.

You need to tell someone if anybody makes you do things that you do not want to do.

Who to call for help:

Child Line: 0800 05 55 55

SAPS Crime Stop: 086 00 10111

SAPS Emergency Number: 10111

Life Line: 0861 322 322

Child Protection Unit: 012 393 2359/2362/2363

FAL Gr3 Theme 4.indd 78 2014/07/28 11:48 AN





