

Childline Hotline: 08000 55 555



LoveLife Free Plz Call Me 083 323 1023




SADAG

Suicide Crisis Line 0800 567 567 / 0800 212 223 or SMS 31393

Substance Abuse Line 0800 12 13 14 or SMS 32312

3 LACK



FIRST ADDITIONAL LANGUAGE - ENGLISH
GRADE 5 - TERMS 1 - 2

ISBN 978-1-4315-0197-7

11th Edition
THIS BOOK MAY NOT BE SOLD.



AU Anthem

Let us all unite and celebrate together
The victories won for our liberation
Let us dedicate ourselves to rise together
To defend our liberty and unity

O Sons and Daughters of Africa Flesh of the Sun and Flesh of the Sky Let us make Africa the Tree of Life

Let us all unite and sing together
To uphold the bonds that frame our destiny
Let us dedicate ourselves to fight together
For lasting peace and justice on earth

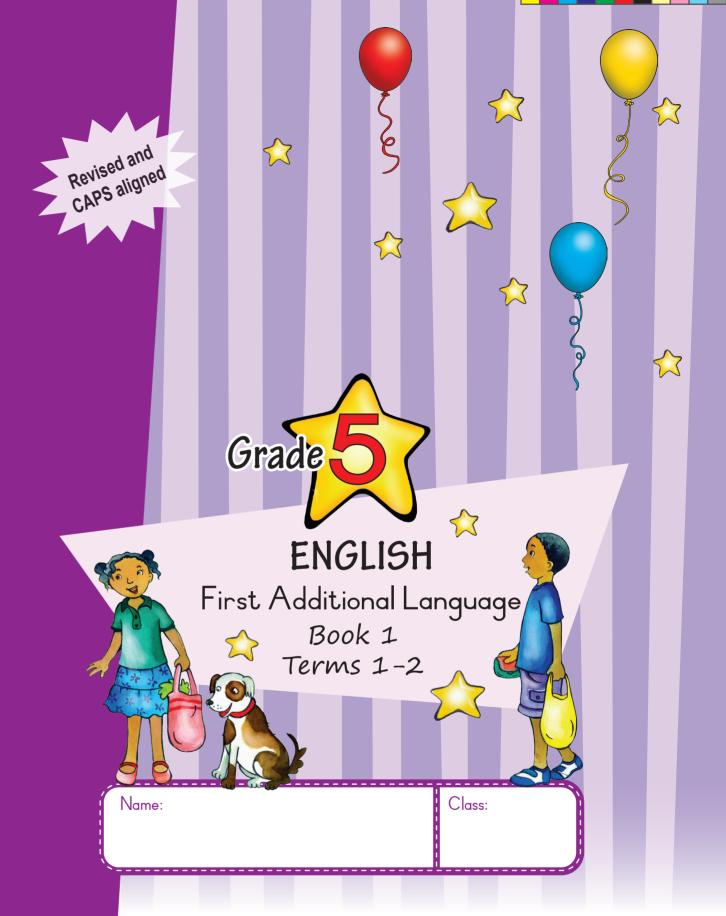
O Sons and Daughters of Africa Flesh of the Sun and Flesh of the Sky Let us make Africa the Tree of Life

Let us all unite and toil together
To give the best we have to Africa
The cradle of mankind and fount of culture
Our pride and hope at break of dawn

O Sons and Daughters of Africa Flesh of the Sun and Flesh of the Sky Let us make Africa the Tree of Life

Workbooks available in this series:

- Home Language Grades 1-6 (In all official languages)
- Mathematics Grades 1-3 (In all official languages)
- Mathematics Grades 4-9 (In English and Afrikaans)
- Lifeskills Grades 1-3 (In all official languages)
- First Additional Language Grades 1-3 (Only in English)
- First Additional Language Grades 4-6 (In English)





ENG_FAL_Gr5_B1_cover.indd 1 2020/05/02 13:



Mrs Angie Motshekga, Minister of Basic Education



Dr Reginah Mhaule, Deputy Minister of Basic Education

This workbook for English First Additional Language (FAL) is the newest addition to the Department of Basic Education's Rainbow Workbook Series.

The English First Additional Language books are an important enhancement of the series and support the Department's approach to additive bilingualism.

Many children start using their additional language, English, as the Language of Learning and Teaching (LoLT) in Grade 4. The switch from learning in their home language to learning in a second language means that children have to reach a high level of competence in English by the end of Grade 3 so that they are able to read and write well in English in Grade 4. The Rainbow Workbooks, in the eleven official languages from Grade 1 to Grade 6, help develop a strong literacy foundation upon which children can build in acquiring an additional language.

The new FAL workbooks start by constructing a sturdy oral foundation in Grade 1 to enable learners to read and write in English in Grades 2 and 3, and thereafter.

However, the school curriculum makes particular language demands, requiring learners to use a special style of language for learning purposes — for reading school texts, writing academic texts, listening to teachers and taking notes, doing group work, using charts and graphs, writing exams, and so on. We have attempted therefore to develop the learners' understanding and use of academic language (their Cognitive Academic Language Proficiency) so they are able to use the specialised language they will need when they use English to learn their other subjects.

We have built in many methods and techniques to help learners acquire the skills they need in the foundation and intermediate phases. We hope that teachers will use these as a springboard for innovation in their teaching of English. We hope also that the children will have as much joy in working through these workbooks as we had in preparing them.

We wish you well as you proceed to develop the language skills of your learners so that they learn English well enough to use it to learn their other subjects.

Published by the Department of Basic Education 222 Struben Street Pretoria South Africa

 Department of Basic Education Eleventh edition 2021 ISBN 978-1-4315-0197-7

This book may not be sold

The Department of Basic Education has made every effort to trace copyright holders but if any have been inadvertently overlooked, the Department will be pleased to make the necessary arrangements at the first opportunity.

We, the people of South Africa,

Recognise the injustices of our past;

Respect those who have worked to build and develop our country; Honour those who suffered for justice and freedom in our land;

Believe that South Africa belongs to all who live in it, united in our diversity.

We therefore, through our freely elected representatives, adopt this Constitution as the supreme law of the Republic so as to:

Heal the divisions of the past and establish a society based on democratic values, social justice and fundamental human rights;

Lay the foundations for a democratic and open society in which government is based on the will of the people and every citizen is equally protected by

law.

Improve the quality of life of all citizens and free the potential of each person; and

Build a united and democratic South Africa able to take its rightful place as a sovereign state in the family of nations.

May God protect our people.

Nkosi Sikelel' iAfrika.


Morena boloka setjhaba sa heso
God seën Suid-Afrika.
God bless South Africa.

Mudzimu fhatutshedza Afurika.

Hosi katekisa Afrika

ENG_FAL_Gr5_B1_cover.indd 2





Different kinds of texts

Theme 1: Different kinds of texts

Weeks 1 - 2 Different kinds of texts

A story with a moral

Talks about a picture relating to the story. Tells a story that has a moral. Reads a story with a moral.

Answers specific questions based on the text. Determines what the story will be about based on the title, plot, and pictures. Expresses an opinion about the story.

Determines the purpose of using capital

Matches words with their meanings.

The hiss of the snake

Writes sentences in the past tense about the story using link words.

Writes a flow chart.

(

Writes sentences expressing an opinion. Works with words that have the same sounds but different meanings. Writes three sentences to complete a story and illustrates the sentences. Uses words in sentences.

3 A blind brave girl

Has a group discussion.

Reads an autobiography. Answers questions about the passage.

Writes down the main ideas of the passage.

Gives an opinion with a reason.

Determines genre.

Matches words with their meanings.

4 A special day

Brainstorms a topic.

Writes a paragraph in the past tense using appropriate punctuation.

Corrects a paragraph using capital letters for proper nouns.

Identifies countable nouns and articles. Writes sentences using the correct concord.

An autobiography 10

Talks about a picture and own life story. Reads a story about Mirriam Makeba. Answers questions about the story. Identifies meanings of phrases. Matches words with their meanings. Enacts out a song. Identifies proper and common nouns.

6 My autobiography

Makes a mind map.

Writes a paragraph.

Uses phrases in sentences.

Writes sentences using words that are spelled differently but sound the same. Uses and identifies pronouns.

A very clever girl

Talks about a picture.

Discusses family habits.

Reads a story.

Answers questions about the passage. Identifies main and supporting ideas in the passage.

Determines meanings of words and phrases. Gives an opinion.

Matches words with their meanings.

Writing a story about

Writes three lines to describe a character. Makes a mind map about someone special. Writes a paragraph about the person.

Completes sentences using commonly confused words.

Completes a list of words using double consonants.

Writes sentences.

Unscrambles words to form names of books.

Weeks 3 - 4

Reading information texts

Fantastic foods

Takes part in a familiar conversation about being healthy.

Reads an information text about healthy

Answers questions about the text. Gives the passage a title.

Matches words from the text with their meanings.

Uses "may", "can" and "must" in sentences.

(10) More about being healthy

Completes a graph.

Answers questions about the graph. Writes instructions using the present tense. Uses regular and irregular forms of the verb. Uses verbs in the present tense.

Term 1: weeks 1 – 4

Meet some African elephants

Discusses a picture.

14

Reads an informative text about elephants. Answers questions about the text. Identifies meanings of words taken from the text

12 Thinking about elephants

Writes a paragraph using facts. Puts information in the right order under headings.

Uses adverbs of frequency.

Writes factual paragraphs about an animal. Acts out a poem.

13 Sharks matter

Discusses a picture with her/his group. Reads an information text about the bull

shark. Answers questions about the text. Reads a graph and answers questions about the graph.

Matches words with their meanings.

14) More about sharks

28

Edits a paragraph.

Labels a diagram.

Identifies topic sentences.

Writes a summary using the topic sentences. Gives the paragraph a heading.

Looks up meanings of words in a dictionary.

Writes words and meanings in his/her own dictionary.

Writes sentences using words from the text. Rewrites a paragraph in the present tense.

15 Touring Africa

30

Discusses her/his province and main attractions in the province.

Reads a map of Africa.

Reads information texts about places in Africa.

Reads a chart.

Identifies countries in Africa.

(16) More about Africa

32

Orders information using connectives.

Writes factual paragraphs about a country. Uses the library, book box or internet to find information.

Orders information and writes a paragraph in the present tense.



LEA story with a moral





Look at the picture and talk about what you see.

The Khoisan told stories that taught a lesson. Do you know of any stories that teach a lesson? Tell your group the story. Make sure that when you tell it you speak clearly and loudly enough so that everyone in your group can hear you.





The Man and Snake

A long time ago, a Man saw a Snake that was caught under a large rock.



"Please help me," hissed the Snake. "The rock has fallen on me and I can't get out. If you don't help me, I will die." The Man was kind so he lifted the stone off the Snake. As soon as the stone was removed, the Snake raised his head and said, "Now I'm going to bite you."

"Wait," said the Man. "Let us ask another creature if it is fair for you to bite me."

First the Man asked the Hyena, "Is it fair for the Snake to bite me after I saved his life by lifting a stone off his back?" The Hyena barked, "Man has never been fair to me! So why should the Snake be fair to you?"

The Snake raised his head to strike. But the Man said, "Wait! Let's ask Rabbit."

"Is it fair for Snake to bite me after I lifted a rock off his back?" The Rabbit squeaked, "Man has never helped me before, so why should I help him? It is fair that that Snake bites you."

The Snake again raised his head to bite the Man. "Wait," said the Man. "Let us ask the Jackal."

"Is it right for Snake to bite me, after I saved his life by lifting the Stone off his back?"

The Jackal howled, "I do not believe that Snake could be caught under a stone so he could not get away. Show me where it happened so I can see it."

When they arrived at the place where the Snake had been under the rock Jackal howled, "Snake, let me see how the rock sat on you." The Snake lay down, and the Man covered him with the stone.

The Jackal howled, "Is this how you were when the Man found you?"

"Yes," said the Man and the Snake at the same time. Then the Man started to take the rock off the Snake once again. The Jackal stopped him. "Do not lift the stone off the Snake. He wanted to bite you before. If you lift the rock, he will do it again. Let him make a plan to get out."

Then they both went away and left Snake under the stone.

Before you read
Look at the pictures and headings and try to predict what the text will be about. Skim the page to see what you will read about.



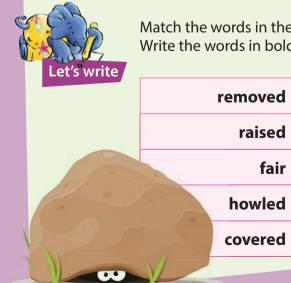


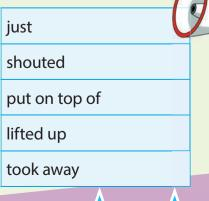






Let's write Read the questions and then write down your answers.
What animals did the Man ask for advice?
Which animal, do you think, gave him the best advice? Why?
What lesson do you think the man learned?
Where do you think the story took place?
Why do you think the animals' names are spelt with capital letters?
Match the words in the first column with their meanings in the second column. Write the words in bold in your dictionary.







Term 1 – Weeks 1 – 2 The hiss of the snake Write sentences about the story. Start the sentences with these words. Write the sentences in the past tense. et's write First, the man Then the snake, After that Then Next the man **Finally** Write a flow chart saying which animals the man spoke to. First the man spoke to Then After that Write two sentences saying what you liked about the story. Now write two sentences saying what you did not like about the story.

	read	reed
	sea	see
	feat	
	meat	
	beat	
	seam	
Let's write	happened. In the	right-hand blocks draw pictures to illustrate the sentences.
EB ₆		
R	Use these words ir	n sentences of your own. feat beat meat
Let's write		

•

3 EA blind brave girl





Do you know anyone who managed to achieve great things because of their determination? Tell your group about this person.

Do you know anyone who has a disability? Tell your group about this person's determination to succeed.

about Helen Keller who lost her sight and hearing when she was 18 months old. This short part of her life story shows how she developed ways to communicate although she

could not see or hear.

You will now read a story

THE STORY OF MY LIFE

One day, while I was playing with my new doll, Miss Sullivan put my big rag doll into my lap also, spelled "d-o-l-I" on my hand and tried to make

me understand that "d-o-I-I" **applied to** both. Earlier in the day we had had a struggle over the words "m-u-g" and "w-a-t-e-r." Miss Sullivan had tried to show me that "m-u-g" is mug and that "w-a-t-e-r" is water, but I always mixed up the two. But, however hard she found it, she didn't stop trying. I became **impatient** as she tried again and again and, seizing the new doll, I threw it upon the floor. I was delighted when I felt the pieces of the broken doll at my feet. I did not feel sad. I had not loved the doll. In the still, dark world in which I lived there was no real tenderness. I felt my teacher sweep the pieces to one side of the fireplace, and I felt satisfied that the cause of my **discomfort** was removed. She brought me my hat, and I knew I was going out into the warm sunshine. This thought, if a wordless feeling may be called a thought, made me hop and skip with pleasure.



We walked down the path to the well. Someone was drawing water and my teacher placed my hand under the spout. As the cool stream gushed over one hand she spelled in the

other hand the word water, first slowly, then rapidly. I stood still, my whole attention fixed upon the movements of her fingers. Suddenly and somehow the mystery of language was shown to me. I knew then that "w-a-t-e-r" meant the wonderful cool something that was flowing over my hand. That living word awakened my soul, gave it light, hope, joy, set it free! There were **barriers** still, it is true, but barriers that could in time be swept away.

I left the well eager to learn. Everything had a name, and each name meant something new to me. As we returned to the house every object which I touched seemed to tremble with life. That was because I saw everything with the strange, new sight that had come to me. On entering the door I remembered the doll I had broken. I felt my way to the fireplace and picked up the pieces. I tried vainly to put them together. Then my eyes filled with tears; for I realized what I had done, and for the first time I felt sorrow.

I learned a great many new words that day. I do not remember what they all were; but I do know that *mother, father, sister, teacher* were among them. It would have been difficult to find a happier child than I was as I lay in my bed at the close of that **eventful** day and

thought about the joys it had brought me, and for the first time longed for a new day to come.

Before you read

 Look at the pictures and headings and try to predict what the text will be about.
 Skim the page to see what you will read about.





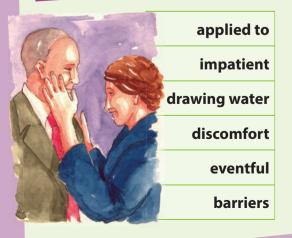
Read the questions and then write down the answers.

Look at the title of the passage. When you saw it, what did you think the passage was going to be about?

Read the passage and, with the help of your partner, write down the main points of the passage. Remember, the main idea usually comes at the beginning of a paragraph.							
What did you think	was the mos	t interesting	g thing in this story?				
Do you think Helle	r Keller was b	rave? Say w	vhy.				
How do you think s	he felt before	she unders	stood what words mean	t? Choose the best word.			
lonely	sad	gloomy	abandoned				
What kind of writing	g do you thin	k this book	is?				
a biography	a story		a diary entry	an autobiography			
How do you think I	Helen Keller f	elt after she	realised that each thing	g has a name?			

Let's write

Match the words with their meanings. Write the words in bold in your dictionary.











The day that Helen Keller realised that each word had a meaning was a wonderful day for her. Think of something or someone that made a day of yours wonderful: it could be because you met someone, realised something or learnt something. Brainstorm all the words you can think of about this day and write them down.



Now write a paragraph about the day. Write it in the past tense. Remember that your paragraph must have a topic sentence and supporting sentences that tell you more about the main sentence. Also make sure that you start your sentences with a capital letter. Don't forget to use punctuation marks (full stops, question marks and exclamation marks) properly.



Punctuate this paragraph.

helen keller was able to see and hear when she was born. At 18 months she became very ill. The illness left her both deaf and blind. helen went to the Perkins school for blind children. she met anne sullivan who was also blind. she became helen's lifelong friend and teacher.











Underline the countable nouns in blue and circle the articles (a or the) in red.

My trousers need ironing. Have you got the iron? Could you go to the baker's and buy a loaf of bread? I'd like some information about the train to Pretoria. The war ended many years ago.

Vanessa bought a magazine and read it on the bus. Do you know the people in the village? Countable nouns refer to nouns that can be counted; can be used in the singular and plural; can use a definite number in front of them; can use words such as **several**, **few** and **many** before them to express quantities.

e.g. I ate **one** tomato, my sister ate **two** tomatoes and my brother ate **many** tomatoes.



Underline the correct verb.

She and her friends are/is at the circus.

The book or the pen (are/is) in the drawer.

He (don't/doesn't) like it.

I am/are opening the boxes.


We are/is excited about our presents.

The children are/is having a wonderful party.





Fill in the correct verb.











Have you ever told anyone your life story? Tell the class your life story. Tell them what you have done from the time you started school till now.

of two words: "auto" meaning self and "biography" meaning story. So, autobiography is a story about oneself.



Read the autobiography of Mirriam Makeba, who died when she was 76.

I was born in Johannesburg. When I was thirteen, I entered a talent show at a missionary school and walked off with the first prize. In 1952

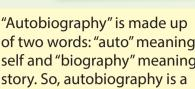
I was chosen to sing with the Manhattan Brothers and toured South Africa with them. Then, in 1956, I wrote and released the song "Pata Pata".

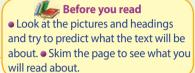
In 1959 I became the first South African to win a Grammy Award. That was a very special occasion.

One of the saddest days for me was when South Africa banned me from returning home because I appeared in a documentary called "Come Back" Africa". This upset the apartheid government of South Africa. I only returned to South Africa 30 years later.

I toured with great singers such as Paul Simon, Nina Simone, Hugh Masekela and Dizzy Gillespie. Finally I returned to South Africa in December 1990, one of the happiest days of my life. Four years later I started a charity project to raise funds to protect women in South Africa.

Although I have weathered many storms, including car accidents, a plane crash and cancer, I have tried to remain active and serve my fellow South Africans.









Read the passage again and then write down answers to these questions.

Mirriam Makeba was very talented. What facts in the first paragraph tell us this?

This passage is called an autobiography. What words show that it is being told by Mirriam Makeba herself?

What was the name of the popular song that made Mirriam Makeba famous?









What was one of the saddest days of her life?

What was one of the happiest days of her life?



Tick the best meaning for the two phrases in bold:

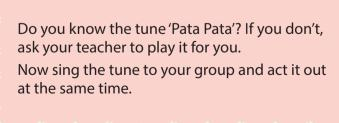
walked off:	got very angry	received	went on a trip
weathered many storms:	got caught in a gale	went through many difficult times	



Draw a line from each word or phrase on the left to match it with its meaning on the right. Write the words in bold in your dictionary.

talent
missionary school
released
occasion
banned
documentary
toured

travelled around
made available
event
excluded
a factual film
school run by a church
gift; ability





Teacher:







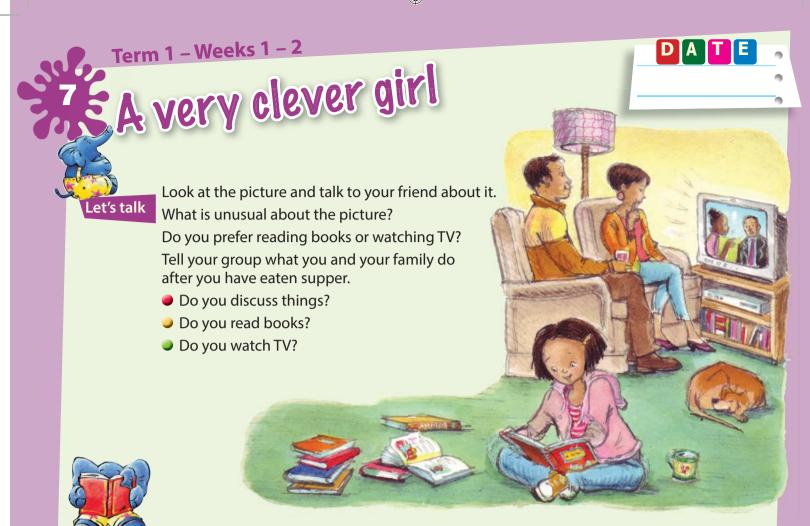


Let's do



	Write sentences using these words:
Let's write	Write sentences using these words.
quiet	
quite desert	
dessert	
weather	
whether	
Let's write	Rewrite each sentence. Change the underlined nouns to one of the pronouns below. All the literature we have a solution of the pronouns below.
I he	er them they you
Sarah r	made dinner for the whole family.
	mon played with Mirriam Makeba.
The ho	use needs a new coat of paint.
Let's write	Circle the pronouns in the sentences below. Some sentences have more than one pronoun.
200	e went to the shops with Maria.
My Eve	mom's car was tiny but six of us had to fit into it.
Eve	ery Saturday, we go with our mom to the shops.
I lea	ave for school before the sun comes up.
Ho	ve seeing them perform on stage. Date:
	★ ★ ★ 13

(



Read this passage adapted from a book called *Matilda* by Roald Dahl.

Every now and again one comes across parents who show no interest in their children. Mr and Mrs Wormwood were two such parents. They had a son called Michael and a daughter called Matilda, and the parents looked upon Matilda in particular as nothing more than a scab.

It is bad enough when parents treat ordinary children as though they were scabs, but it becomes a lot worse when the child is **extraordinary**, and by that I mean sensitive and brilliant. Matilda was so quick to learn that her ability should have been obvious even to the most half-witted parents. But Mr and Mrs Wormwood were so dull and so wrapped up in their own silly lives that they failed to notice anything unusual about their daughter. To tell the truth, I doubt whether they would have noticed had she crawled into the house with a broken leg.

By the age of one and a half Matilda's speech was perfect and she knew as many words as most grown-ups. The parents, instead of telling her how wonderful she was, called her a noisy chatterbox. By the time she was three, Matilda had taught herself to read by studying magazines left around the house. At the age of four she could read fast and well and she began wanting more and more books. The only book in this household was something called *Easy Cooking* and when she had read this from cover to cover and had learnt all the recipes by heart, she decided she wanted something more interesting.

When she asked her father to buy her some books he screamed, "What's wrong with the telly? We've got a lovely telly and now you come asking for a book! You're getting spoiled my girl!"

Nearly every afternoon Matilda was left alone in the house. Her brother went to school, her father went to work and her mother went to play bingo. One afternoon, Matilda set out all by herself to walk to the public library. When she arrived, she asked the librarian if she might sit a while and read a book. The librarian told her she was very welcome.

Before you read

 Look at the pictures and headings and try to predict what the text will be about. • Skim the page to see what you will read about.











What is unusual about Matilda?

In what way was she very clever? Name three things.

What do you think is the main idea of this passage?

Underline all the supporting ideas in the passage in red.

The parents' surname is Wormwood. What does their name tell you about them as parents?

What do you feel about Matilda?

What do you feel about her parents?

We are told that Matilda loves books and reading. Do you like books and reading? Say why.

A scab means both a crust over a sore and someone who is excluded from a group. Why do you think Matilda's parents called her a scab?



Match the words with their meanings.
Write the words in bold in your dictionary.



sensitive
brilliant
half-witted
chatterbox
lone

a stupid person
alone; by yourself
someone who doesn't stop talking
exceptional; talented
thoughtful; profound

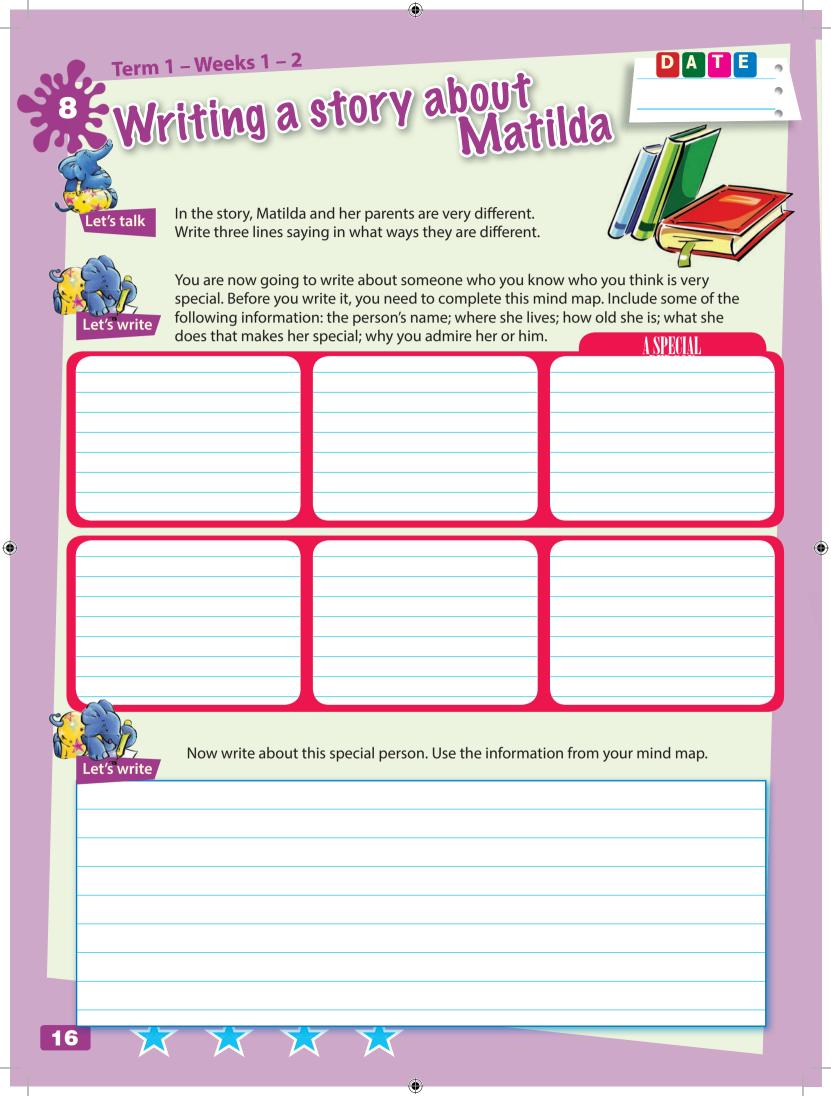












Use these commonly confused words to complete the sentences below.
Let's write to too no know of off
I want go the library the library
take out books. Will you come ?
wonder you are hot. Take your jersey!
It is made nylon which does not breathe!
I learnt my tables and I that 15 x 10 = 150.
My friends are going away. off tomorrow.
are going with parents.
Add the missing pairs of letters to complete these words. Use either ss, ff, II or nn
dre ce
fe sni
si y
Now use three of these words in sentences of your own.
Teacher: Sign:
Date:
$\begin{array}{cccccccccccccccccccccccccccccccccccc$

(

>

•

Fantastic foods





Do you think you are healthy? What are your favourite foods?

Discuss with your group what a balanced diet is.

Do you think you have a balanced diet? If not, what foods do you need to add to your diet?

Do you do a sport to keep healthy?

Tell your group what sport you play and why.



Before you read
 Look at the pictures and headings

and try to predict what the text will be

about. • Skim the page to see what you



Read this pamphlet and then answer the questions that follow.

Eating the right kind of food and being active, for example by playing a sport, is the best way to stay healthy.

What is a good meal? Remember the five food groups. For a healthy, balanced meal you need to choose something from each group every time you eat. If you have to leave something out, try to have it at another meal that day. These are the groups, with some examples of the foods in them:

Protein: chicken, fish, meat, eggs, peanut butter, soya, beans, nuts

Dairy products: milk, cheese, yoghurt

Fruit and vegetables: oranges, bananas, potatoes, spinach, tomatoes

Grains: bread, mealie meal, rice **Fats and oils**: margarine, butter, oil

You should not eat too much from the fats and oils group, and you should eat plenty of fruit and vegetables.

Add fibre to your diet

Fibre is important in your diet. It helps your body to digest food. Waste products leave your body faster because fibre helps to break them down. Cereals, whole-wheat bread, carrots, celery, spinach, pumpkin, apples, pears and legumes (beans and peas) all contain fibre.

Tips on how to add fibre to your diet

- Do not peel fruit such as apples. Eat the skin as well as the fruit because it has fibre in it.
- Do not peel potatoes and sweet potatoes. Scrub them, cook them and eat them with their skins on.
- Eat lots of salads and raw vegetables.
- Eat whole-wheat pasta and brown bread instead of white pasta and white rice.
- Unrefined mealie meal is also full of fibre.



Let's write Which food gro	what is the best wa	offormation given in this worksheet, ay to stay healthy? It for a healthy meal? Set? Give two reasons.	
		ck your lunch box. Fill in the table and say what three the information in the pamphlet to help you. Reason	
In addition to e	hlet a title.	diet, what else should you do to keep healthy? in bold on the left with their meaning on the right.	
Let's write	balanced fibre digest waste products unrefined	unprocessed; organic; natural roughage correctly proportioned	
Let's write I know I I know you dor I am not a good	I have a chocolo play so n't like spinach but	Can is about ability. Must is about doing something that the speaker thinks is necessary. Deccer and tennis well. I now choose one sport.	
Tail flot a good	COOK BULLY	FLOY 19	

•

(

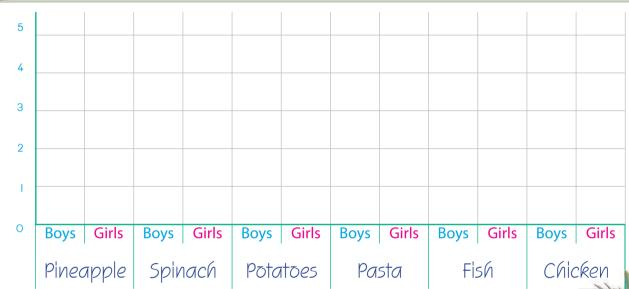
More about being healthy





Complete this graph.

Ask five friends to pick their favourite food from those listed along the bottom of the graph. Then fill in the information on the graph, using different colours for boys and girls.





Now answer these questions.

Which foods did the boys like most?

Which foods did the girls like most?

What were the most well-liked foods among boys and girls?

What were the least liked foods among boys and girls?

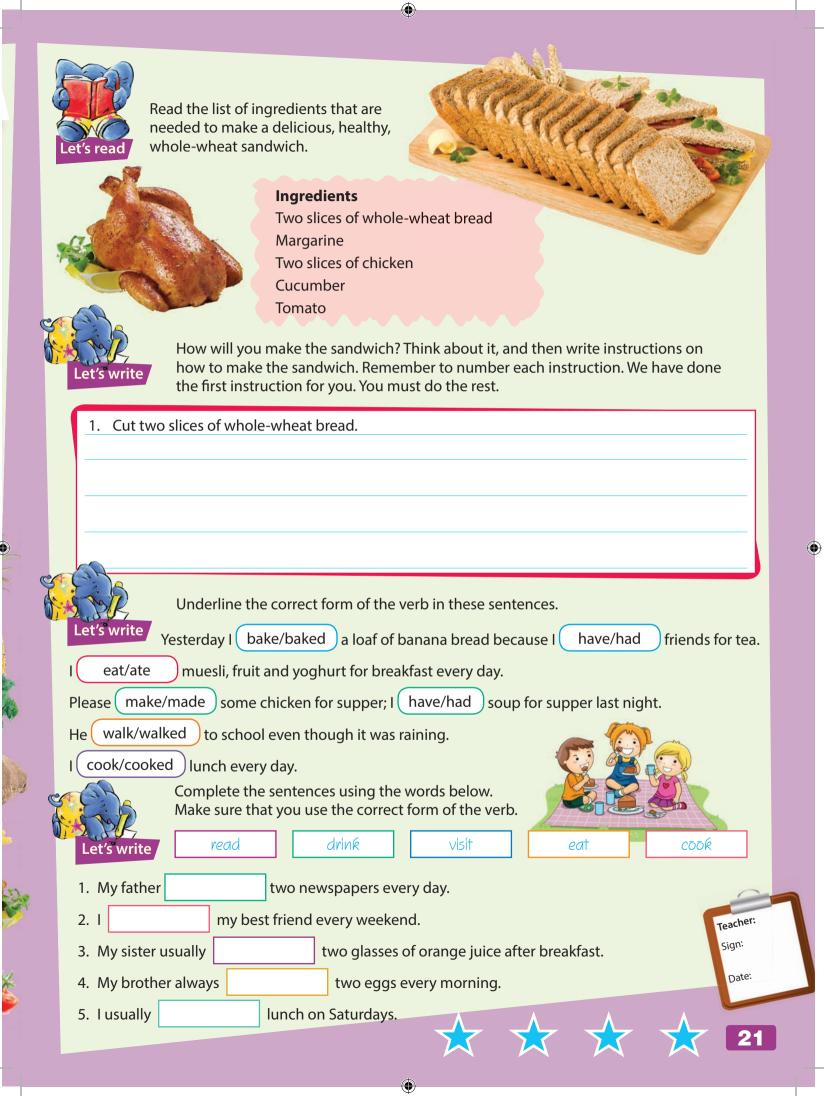
Do you think these boys and girls eat properly? Say why.














Our very own elephants

Have you ever seen an elephant? Have you ever touched an elephant? Has an elephant ever given you a big sloppy kiss with its trunk?



Amarula

He is the oldest bull elephant at the Hartebeespoort Elephant Sanctuary. He spent most of his life in zoos before coming to the sanctuary. He loves being with people. He has only one tusk – his right side tusk was lost many years ago.

Khumba

Khumba is the matriarch, the "mother" of the herd at the sanctuary. She loves all the attention she gets and always looks after the other elephants. She loves water and spends a lot of time washing and enjoying herself in the water.

Masadi

Masadi is a little bit bigger than most 15-year-old elephants. She is "second in command" and helps Khumba to keep the family together. She loves being with the other elephants and has a much louder trumpet than they do. She also loves hearing her own voice, so if there is loud trumpeting coming from the enclosure you can be sure it is Masadi "singing".

Temba

Temba is the "baby" of the herd and she loves the fact that all the other elephants always look after her and give her plenty of love and attention. She loves children and thrives on all the attention she gets from them.































Write down your answer to these questions in the space provided.

699	Non
(n)	4
60	3
400	1
Tan.	1



What is a sanctuary	?
---------------------	---

Why do you think the elephants are in a sanctuary?

Why do you think there are only five elephants in the sanctuary?

Do you think elephants like being together or alone? Why?

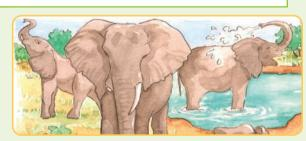
Who is the youngest elephant at the sanctuary?

Who is the oldest elephant?

Who trumpets the loudest?

Which elephant do you think is the most spoilt?

Who loves playing in water?





What do the words in bold mean? Circle the closest meaning in each line.

Write the words in bold in your dictionary.

sanctuary	place of safety	asylum	hotel	farm
tusk tooth		horn	ivory	nail
attention	curiosity	interest	inattention	oddity
enclosure	a space that is fenced off	roofed home	exposed area	bare area
thrive	grow	expand	flourish	increase











Teacher: Sign:

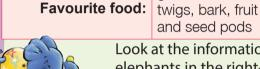
Term 1 – Weeks 3 – 4

ihinking about elephants



This table gives you some facts about the African elephant. Write a paragraph using these facts.

VVIII	write a paragraph using					
Let's write Name:	elephant					
Weight at birth:						
Top speed:	40 km/h					
How long they live:	80 years					
Colour:	grey					
	grass, leaves,					





Look at the information about elephants in the right-hand column. Then fill in the information under the right headings, in the right order.

Do elephants live together?					
What do elephants eat?					
How do elephants cool themselves?					
How do elephants talk?					
How long do elephants live?					

Elephant Facts

Elephants talk to each other by making a "trumpeting" sound with their trunks.

All the babies and other females follow the leader. Several families live together in a herd.

Because they are such big animals, they need to eat a lot of leaves, but they also eat grass and tree bark and fruit, when they can get it! They can spend twenty hours a day eating!

Elephants eat plants.

Elephants can live as long as eighty years. The leader of the herd is usually the oldest female elephant. Elephants live in families. They also use their trunks to spray water and dust on their bodies.

When it is hot, elephants like to get into water and mud.

Wrinkles on their skin trap the water and help to cool them.

Rewrite these sentences using the adverb in brackets to complete the meaning.

The young elephant leaves its mother. (seldom)

The mother elephant stands under the shade of the tree. (often)

The bull elephant throws water over its wrinkled skin. (occasionally)



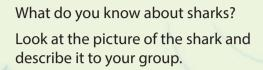







The baby elephant eats straw. (never) The elephant sleeps in the afternoon. (sometimes) Draw a picture of an animal you like. Use a mind map to help you to plan your writing. • Write a Then write four paragraphs about the animal. rough draft. • Ask a friend to edit the draft. • Revise your text and make the necessary corrections. In your first • Then write it neatly in your book. paragraph, say where the animal lives and whether it lives alone or in a group. In your second paragraph, describe your animal: how big is it, and what does it look like? In your third paragraph, explain how your animal communicates: what sounds does it make? Finally, say how long your animal lives and whether or not it is an endangered species. Read this poem and act it out: The elephant goes (Move around slowly on all Like this, like that. fours, like an elephant.) He's terribly big, (Stand up, reach up high with your arms.) Teacher: And he's terribly fat. (Stretch your arms out to the sides to show how fat the elephant is.) sign: He has no fingers, (Make fists, hiding your fingers.) Date: And he has no toes. (Wiggle your toes.) But he waves his trunk wherever he goes.

Sharks matter





Bull sharks are thought to be the most dangerous sharks in the world. This is because they tend to hunt in waters where people often swim. Bull sharks live throughout the world, in shallow, warm ocean waters. There have even been cases of these sharks swimming up into freshwater rivers.



People are not part of a bull shark's usual prey. Scientists think that when a bull shark goes after a person it's because it is curious or because it simply mistakes a person for prey. Bull sharks will eat almost anything, but their diet consists mainly of fish. They also sometimes eat dolphins and sea turtles. Bull sharks even eat other sharks.

They hunt during the day and at night. Before the bull shark attacks its prey, it head-butts the animal. This head-butting habit, along with its short, blunt snout and grumpy personality, led to its name of "bull" shark.

Bull sharks are unusual among sharks in their ability to survive in fresh water. Sharks must keep salt in their bodies to survive, and most sharks can live only in salt water. But bull sharks have special kidneys and glands near their tails that help them to keep salt in their bodies even when they're in fresh water. Scientists are still studying these sharks to find out why they developed this unusual ability.

Although bull sharks are not on the endangered species list, people try and catch bull sharks mainly for their fins. Researchers believe that their populations may be shrinking.

Let's write

et's talk

Why are bull sharks thought to be very dangerous?

 Before you read
 Look at the pictures and headings and try to predict what the text will be about.
 Skim the page to see what you will read about.

What do bull sharks usually eat?

How do bull sharks attack their prey?











In what way are bull sharks different from other sharks? Why is the number of bull sharks decreasing? When, do you think, is an animal thought to be endangered? Look at the graphs. How much do the male, female and cub bull sharks weigh? How long are the male, female and cub bull sharks? 250 400 200 350 Males 300 Males **Females** 150 250 **Females** Cubs 200 Cubs 100 150 100 50 50 0 Length of bull sharks in metres Mass of bull sharks in kg Match the words or phrases on the left with their meaning on the right. Write the words in bold in your dictionary. .et's write prey rounded tends to character Teacher: personality different Sign: unusual is likely to Date: blunt an animal hunted for food

More about sharks



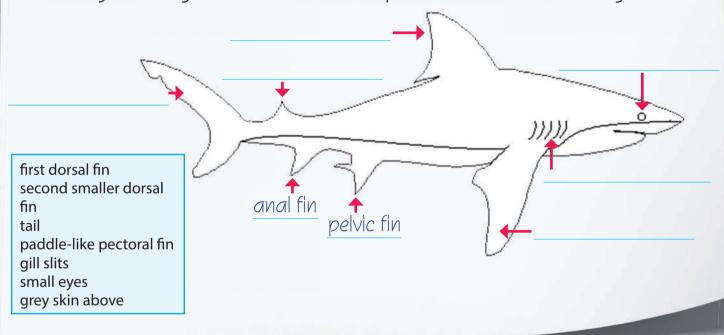


Your friend has written a paragraph that she wants you to correct. She has also asked you to label the diagram of the bull shark. She wants the paragraph and diagram to be published in your class newspaper.

Edit this paragraph and then label the diagram. Find and correct all the wrongly spelled words and then label the shark using the labels in the box next to the diagram. We have labelled a few parts to help you.

If you are not sure how to spell a word, look it up in your dictionary.

The bull shaak is thout to bee very dangerus and is most famus for its remarkabel ability to life in both saltwater and freshwater. It has a grey, strong body, a wite underside, and a blunt, rounded snowt. The large, triangular first dorsal fin and second smaller dorsal fin as well as the other fins, have dusky tipps. Bull sharks have small eyes, showing that site is not the most important sens needed for hunting.





Look up the meaning of these words in your dictionary. Write the words and their meanings in your dictionary.

Now write sentences of your own using these words.

dangerous	

curious

ability

28











Go back to the article about bull sharks in worksheet 13. Underline the topic sentence of each paragraph in blue.

Let's write	se the topic sentences to write a paragraph that is a summary of	of the article.
Give your paragr	raph a heading.	
Let's write	Rewrite this paragraph in the present tense.	
beach behind he turned boat was! Down on the beach. The was like a bird's song.	e flash of lightning lit up the scene. Nancy thought she saw sorer house. She looked through her binoculars and saw what sees hed up on the shore. Nancy grabbed her raincoat and ran out each, what Nancy found was not a boat. It was a black whale, single smacked its tail against the sand and called out in whistly. Nancy was frightened by the size of the animal. Then she saw d back. "You poor thing," said Nancy. "Don't worry, I'll find some	emed to be an over- into the storm. x metres long, lying on es that sounded almost y a fishing net over the
whale's flead and	a back. You poor thing, sala nancy. Don't worry, i i lina some	eone to help you.
		_
S		



Change **hunt** to **cart** in three moves.

Change **shark** to **stake** in three moves.

Change **bull** to **belt** in three moves.

















Before you read Look at the pictures and headings and try to predict what the text will be about. • Skim the page to see what you will read about.

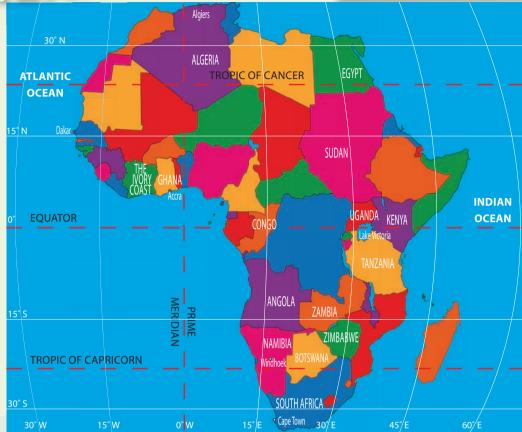


et's talk

Look at the map and show your group where you live. Each person in your group should talk about a different aspect of your province: the tourist attractions, the weather, the main sporting activities and directions on how to get to a hotel or a bed and breakfast place.



Read the information about the different countries.



Without the Nile River, Egypt would be desert. It only has 2.5 cm of rain each year. But each summer, the river rises. Floods cover the river's valleys, leaving a mud-like substance needed for trees, plants and crops to grow. Egypt has many animals and plants, including cheetahs, hyenas, crocodiles and cobras.

Around 3 100 B.C., different parts of Egypt were brought together under a pharaoh (the Egyptian word for a king). These kings built huge pyramids and temples.

Tourism brings money into Egypt. Crowds of visitors go to the country to see ancient monuments like the Great Pyramids and the Sphinx.

Official language: Literary Arabic

KENYA

Kenya is in East Africa. It is next to the Indian Ocean. Nairobi is the capital. Millions of people visit Kenya each year to see its grasslands, called savanna, and the animals such as elephants, lions, cheetahs and rhinos. Music and storytelling are important parts of Kenyan culture. Official languages: Swahili and English

PRETORIA

Climate data for Pretoria													
Month	Jan	Feb	Mar	Apr	May	Jun	Jul	Aug	Sep	Oct	Nov	Dec	Year
Record high °C	42	37	35	33	29	25	26	31	34	36	39	37	36
Average high °C	29	28	27	24	22	19	20	22	26	27	27	28	25
Average low °C	18	17	16	12	8	5	5	8	12	14	16	17	12
Record low °C	8	11	6	3	-1	-6	-4	-1	2	4	7	7	-6
Rain mm	154	75	82	51	13	7	3	6	22	71	98	120	703

Source: South African Weather Service









Pretoria is a city in the northern part of Gauteng Province. It is the administrative capital of South Africa. It is known as the Jacaranda City because of the thousands of <u>Jacaranda</u> trees planted in its streets, parks and gardens. Jacarandas have beautiful purple flowers, and in October, when the trees start flowering, they form purple arches across many of the city's streets.

LIMPOPO

Limpopo is South Africa's most northern province. It is remarkable in that it has bushveld, majestic mountains, indigenous forests and farmland. The province borders the countries of Botswana to the west, Zimbabwe to the north and Mozambique to the east. In the eastern region lies the northern half of the magnificent Kruger National Park. The capital city of Limpopo is Polokwane. Other important Limpopo towns are the major mining centres of Phalaborwa and Thabazimbi, and Tzaneen, which produces tea, forestry products and tropical fruit. Through the centre of the province runs the Great North Road, an important route into Africa that crosses into Zimbabwe at the major border post of Beit Bridge.



You have won a trip through Africa. You are going to fly to a destination and then drive back home through different countries in Africa. Skim through the information to find out where you will be going. If you're not sure, use the map of Africa to help you.

It has little rainfall.

A huge river runs through it.

Its southern neighbour is Sudan.

It has huge pyramids and temples.

The tropic of Cancer runs through it.

It lies between two lines of longitude: approximately 30°E and 35 °E.

Where are you?

It is South Africa's northernmost province.

It borders Botswana to the west, Zimbabwe to the north and Mozambique to the East.

Half of the Kruger Park is in it.

The Great North Road runs through it.

Its northern border is the Limpopo River.

Where are you?

Its capital is Accra.

The prime meridian runs through it.

Its northern neighbour is Burkina Faso.

Its western neighbour is the Ivory Coast.

Where are you?

Its capital is close to the tropic of Capricorn and is close to the 15°E line of longitude.

Its coast is on the Atlantic Ocean.

Its neighbours are Angola, Botswana and South Africa.

Where are you?

It is the administrative capital of South Africa.

It is known as the Jacaranda City.

Where are you?

Now look at the chart giving the climate data for Pretoria. Answer the questions and then say which months would be the best to travel through this city.

Which month has the highest average temperature?

Which month has the lowest average temperature?

Which two months have the lowest average temperature?

Which month has the highest recorded temperature?

Which month has the lowest rainfall?

Which month has the highest rainfall?

Its capital is Nairobi.

It has two official languages.

It has many different animal species.

Its eastern coast is on the Indian Ocean.

It lies on the equator.

Its southern neighbour is Tanzania.

Lake Victoria is on its south western border.

Where are you?













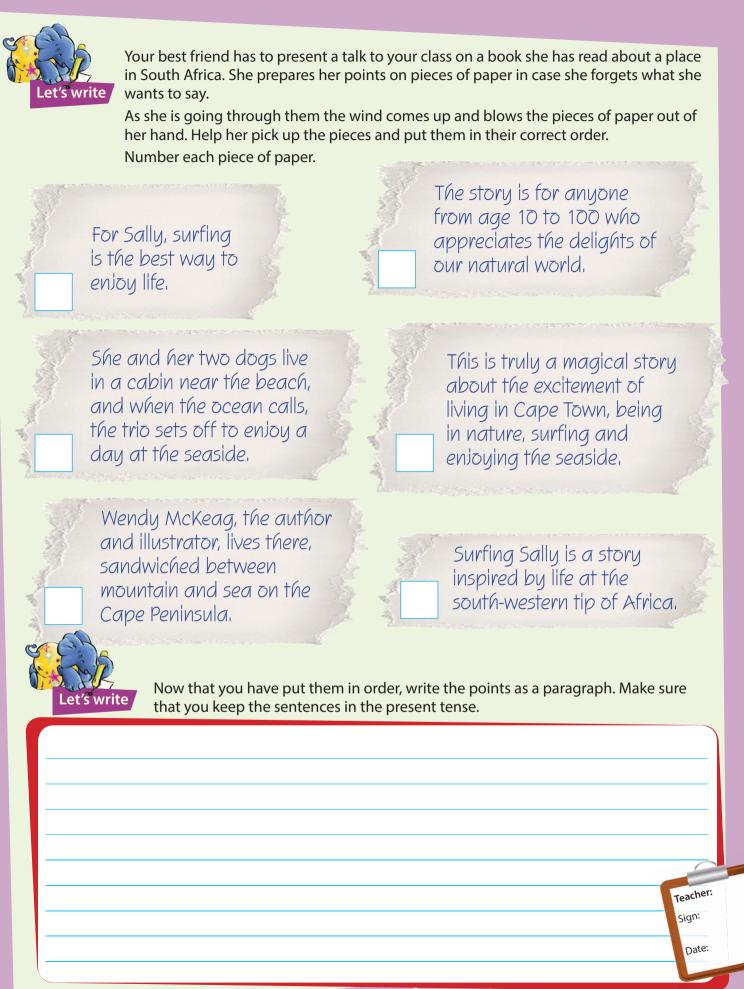
More about Africa





Once you have identified the countries you will be visiting, do the following: Put the countries that you will be travelling to in a logical order, starting with Egypt and ending with Pretoria.

	write a paragrapir a	bout the journey.	ose these connect	ives to write your paragraph.
First				
Then				
Afterwards				
Then				
Next				
Finally				
Perhaps there's or school. Or perhap the internet. Find Complete this wr your report in you		-	e it is situated	Its tourist attractions
	Name of country			
32	Its culture	>Its foo		Vrite a nd to edit text and rections.











Checklist

ICAN	U	<u></u>
read a text		
answer questions based on a text		
match words with their meanings		
talk about a picture		
tell a story that has a moral		
determine what the story will be about based on the title, plot, and pictures		
express an opinion giving a reason		
use capital letters		
write sentences in the past tense using link words		
make a flow chart		
write sentences expressing an opinion		
identify words that have the sound sounds but different meanings		
write sentences		
work in a group		
identify the main and supporting ideas of a passage		
identify genre		
brainstorm a topic		
identify countable nouns and articles		
write sentences using the correct concord		
identify meanings of phrases		
identify and use proper, common and countable nouns, articles, pronouns, regular and irregular verbs and adverbs of frequency.		
use pronouns		
spell words using double consonants		



-	<u>U</u>	<u></u>
take part in a familiar conversation		
give a passage a title		
match words from the text with their meanings		
use "may", "can" and "must" in sentences		
complete a graph		
answer questions about the graph		
write instructions using the present tense		
write a factual paragraph		
put information in the right order under headings		
act out a poem		
edit a paragraph		
label a diagram		
write a summary		
look up meanings of words in a dictionary		
write words and meanings in my dictionary		
write sentences using words from the text		
rewrite a paragraph in the present tense		
talk about my province		
read a map of Africa		
read a chart		
find and order information using connectives		









Different kinds of texts



Theme 2: Different kinds of texts

Term 1 Weeks 5 – 8

Weeks 5 - 6 Stories

17 A wonderland party

36

Takes part in a familiar conversation about a birthday party.

Uses a picture to identify characters in a story. Answers questions about the text. Identifies genre.

Uses the heading and picture to indicate what the text is about.

Relates text to own experiences.

Finds words from the text that have the same meanings.

18 More about Alice

38

Plans a descriptive paragraph.
Uses topic and supporting sentences.
Writes a paragraph about a character using the present tense.

Uses descriptive adjectives.

Rewrites a paragraph from direct to indirect speech.

Writes sentences using prepositions of position.

Have you been invited to the party?

40

Talks about a picture.
Reads an invitation.
Answers questions on the text.
Fills in information on the invitation.
Determines purpose of the text.
Identifies meanings of words taken from the text.

20 Sending a message

42

Writes a paragraph about a character using descriptive information.

Writes a message using correct format. Uses a mind map to plan paragraphs. Writes paragraphs using the future tense. Uses link words to link ideas. Checks spelling and punctuation.

21 Banding together

44

Discusses a picture with the group.
Reads a story.
Answers questions about the text.
Gives an opinion with a reason.
Matches words with their meanings.
Writes words and meanings in their own dictionary.

22 Learning language

46

Changes statements into questions. Edits a paragraph using capital letters and full stop.

Punctuates sentences.

Identifies and uses uncountable nouns.

Writes down meanings of phrases taken from the text.

23 Advertising a concert

48

Discusses planning a concert with the group.
Reads an advertisement about a concert.
Answers questions based on the text.
Identifies genre, audience, purpose, main message and features of the advertisement.
Looks up meanings of words in a dictionary.
Writes sentences using words from the text.

24 My concert

50

Forms compound words.

Writes sentences using compound words. Uses a mind map to plan a story or an event. Writes an essay about a concert.

Uses the future tense.

Uses connecting words such as and, then and next.

Checks spelling and punctuation.

Weeks 7 – 8 Reading procedural texts

25 Making bread

52

Uses senses to describe what bread looks, feels, tastes like.

Describes to the group how to make a sandwich. Reads a procedural text about making bread. Answers questions about the text. Identifies genre.

Explains meanings of phrases used in text. Relates text to own experiences.

Finds words from the text that have the same meanings.

26 More about bread

54

Plans a paragraph about writing an explanation. Writes down words and phrases to be used in paragraph.

Writes an explanation of how to make a sandwich.

Uses determiners to complete sentences. Uses possessive pronouns.

Uses the apostrophe to show possession.

27 Make something tasty

56

Gives and gets instructions on how to make a sandwich.

Reads instructions on how to make a banana shake.

Answers questions about the text. Writes down command words.

Gives an opinion and reasons.
Rewrites instructions in the form of an explanation.

28 Some more cooking

58

Brainstorms ideas for creating own recipes. Uses table to plan the recipe.

Uses words and phrases to write an explanation of how oatmeal is made.

Identifies meanings of words.

Completes a table of adjectives of comparison. Identifies correct use of the apostrophe.

29 Fly through the air

60

Gives and gets instructions on how to make a paper hat. Reads a text on how to make a paper jet.

Answers questions about the text.

Matches pictures with instructions.

Finds words in text to match meanings.

Writes words and meanings in own dictionary.

30 More information writing

Orders information.

Uses words such as first, then, next.

Uses possessive pronouns.

Writes sentences using words from the text.

31 Growing a plant

.

Discusses planting flowers, vegetables or trees with the group.

Uses words such as **first**, **then** and **next**. Discusses the importance of plants.

Reads a text on growing a plant. Answers questions based on the text. Gives an opinion with reasons.

Uses forms of the verb "to be" in sentences.

32 Puzzle it out

66

Reads and follows rules to play a game. Plays a dice game.



SA wonderland party

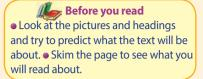




Have you ever been to a tea party or a birthday party? Did you have a party for your birthday? If you did, tell your group what you did at your party, what you had to eat, who you invited, what games you played and what presents you got.

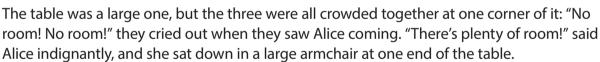
What is the best party you have ever been to? Tell your group about it.

Now, look at the picture and the heading and say what you think the story is going to be about. Talk about the characters you see in the picture and what they are doing.



THE MAD HATTER'S TEA PARTY

There was a table set out under a tree in front of the house, and the March Hare and the Hatter were having tea at it. A Dormouse was sitting between them, fast asleep, and the other two were using it as a cushion, resting their elbows on it, and talking over its head. "Very uncomfortable for the Dormouse," thought Alice; "but as it's asleep, I suppose it doesn't mind."



"Have some cool drink," the March Hare said in an encouraging tone.

Alice looked all around the table, but there was nothing on it but tea. "I don't see any cool drink," she remarked.

"There isn't any," said the March Hare.

"Then it wasn't very polite of you to offer it," said Alice angrily.

"It wasn't very polite of you to sit down without being invited," said the March Hare.

"I didn't know it was your table," said Alice; "there's place for many more than three."

"Your hair needs to be cut," said the Hatter. He had been looking at Alice for some time with great curiosity, and this was his first speech.

"You should learn not to make personal remarks," Alice said; "it's very rude."

The Hatter opened his eyes very wide on hearing this; but all he said was, "Why is a raven like a writing-desk?"

"Well, we shall have some fun now!" thought Alice. "I'm glad they've begun asking riddles." Out loud, she said, "I believe I can guess that."

"Do you mean that you think you can work out the answer to it?" said the March Hare.











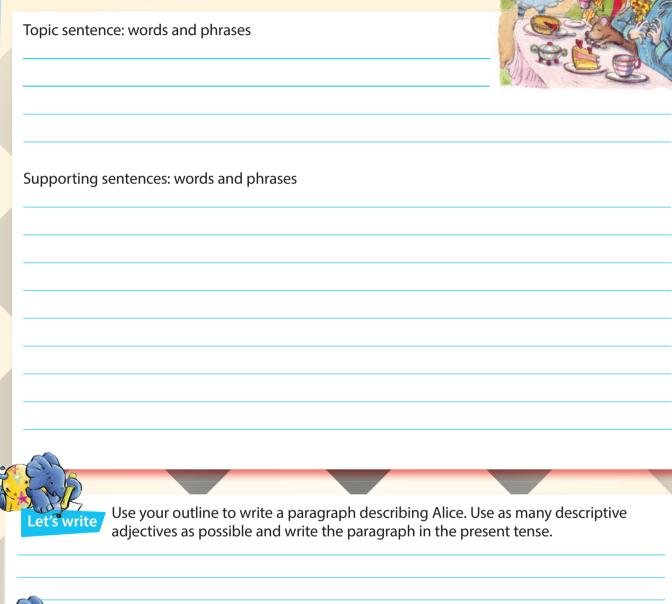
,	"I do," Alice hastily rething, you know." "Not the same thing see what I eat' is the Let's write Read the What kind of seal story Real story Factual story Write down the names	ay what you mean," the March Hare went on. eplied; "at least—at least I mean what I say—that's the same a a bit!" said the Hatter. "You might just as well say that 'I e same thing as 'I eat what I see'!" Adapted from Alice in wonderland e story and then answer these questions. think this is? Tick the right answer. s of all the characters in the story.	
	Do you think the head	ling of the story is a good one? Say why.	
ľ	Why do you think the	March Hare told Alice there was no room at the table?	
ľ	What was served at the	e Mad Hatter's tea party?	
	Do you think this is wh	nat is usually served at a tea party? Say why.	
ľ	Was Alice invited to the	e tea party? How do you know?	
	_		
	Alice felt that the Hatte your appearance? How	er's remark about cutting her hair was rude. Has anyone been rude to you abou	t
	your appearance: now	v dia you icci:	
		ords in the passage that have the same meaning as the words in the first column rite the words in your dictionary.	ì.
	unpleasant		-
	reassuring	To	eacher:
	more than enough		Sign:
	courteous		Date:
	guickly		

* * * * 37

(



Use the picture in the previous worksheet and plan a paragraph in which you describe Alice. Use the following outline.





Now write a paragraph describing yourself.













Rewrite the following using reported or indirect speech.

"Have some cool drink," the March Hare said in an encouraging tone. Alice looked all around the table, but there was nothing on it but tea. "I don't see any cool drink," she remarked.

"There isn't any," said the March Hare.

"Then it wasn't very polite of you to offer it," said Alice angrily.

"It wasn't very polite of you to sit down without being invited," said the March Hare.

There are no inverted commas in **reported speech**. Unless the sentence says something that is always true (such as "The sun sets in the west"), the verb changes from the present tense to the past tense. The pronouns change and we use reporting words such as **asked whether**, **exclaimed**, **remarked** and **stated** with **that**.



Write sentences of your own using these prepositions.

on above

under

belov

next to

elow) (betweer









To: Whoever is reading this

From: The Mad Hatter

A tea party with cool drink in the Wonder of lands Come stand and enjoy with the best of our bands The party's at night, so come in the day And bring all the presents you find on the way.

Join Hatter and Cat, Dormouse and Rabbit And no other guests except for Mac Tavit.

Our King and Queen will bring all their hearts And we'll make sure we eat some of their tarts.

Put on a crazy hat, some rabbit ears, or come as a cat, While sipping tea among the roses, we'll do this and that! This adventure in Wonderland is sure to be great, So don't be late for this very important date!

so dont be late for this ver	y important date!
Date:	
Time:	
Address:	
RSVP:	
	<u>a</u>







Read the invitation again and then answer these questions.

Who has been invited to a tea party?

Who is holding the tea party?

What other guests will be at the party?

When is the party going to be held?

What kind of entertainment will there be at the party?

What will there be at the party to eat and drink?

What games will the guests play?

Important information has been left out. Fill it in on the invitation. In what ways is this invitation different from the usual kind of invitation you get when you are invited to a party?

What is the purpose of the invitation?



What do the words in bold mean? Circle the closest meaning in each line. Write the words in bold in your dictionary.

dormouse	rat	rabbit	hamster	rattlesnake	
tarts	cakes	sandwiches	crisps	pies	
sipping	swallowing	drinking	eating	chewing	Teacher:
adventure	game	fun	exciting experience	car ride	Sign:
important	main	pompous	high-ranking	valuable	Date:











Term 1 – Weeks 5 – 6

Sending a message





Use these words and phrases to write a paragraph about each of these characters from *Alice in Wonderland*. Write the paragraphs in the present tense. Use conjunctions to link the ideas.

(

Let's write	the present tense. Use conjunctions t		
Mad Hatter: se	ells hats, stuck in tea-time, often impolit	te, confusing to people	
March H	Hare: Mad Hatter's friend, crazy, rude		
6,0			
Let's write	Write a message to the Mad Hatter thanking him for his invitation. Use the following outline.		
			Date
Thank you	J		<u> </u>
I would lov	ve		
Is there an	ything		
Looking fo	orward		
Name			










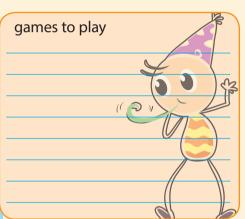


It is your birthday later this year. You have asked your best friend to help you plan your party. Write down all your ideas on the mind map.















Use your mind map to write about your party. Write three paragraphs in the future tense (use "will" with the verbs). Don't forget to use link words to make sure you link one idea to the next. Ask your friend to check your paragraph to make sure that you have spelled your Let's write words correctly and used punctuation properly.

> Teacher: Sign:









Term 1 - Weeks 5 - 6 21 Banding together



Tell your group who your favourite singer is and the name of your favourite song. Look at the picture and talk to your group about it. Would you like to play in a band? What is your favourite instrument? Would you like to perform on stage?



will read about.

and try to predict what the text will be

about. • Skim the page to see what you



"One more time, guys!" Sierra jabbed at her iPod.

Elly groaned as the *thud, thud, thud* of the electronic brass and drums started up again. Much as she loved the hit single, "All Together Now", she'd had enough. Her throat was sore from singing and her legs ached from dancing.

"Oh no, you don't." Tash staggered across the room and collapsed face down on her bed. "You've promised 'one more time' for hours now!"

"I need a break too." Elly sank onto the floor of Tash's bedroom. They'd cleared a big space in the middle to make a dance studio. "My legs and brain have stopped talking to each other."

"Come on, guys!" Sierra flicked her long dark hair over her shoulder. "You're not trying. The singing's good but, Tash, you've got to get the dance steps sorted or we'll never win *Tomorrow's Stars*!"

Tash groaned loudly. She rolled over to look at Sierra. "It's easy for you. Dancing's your thing. I can't help it if I'm good at surfing and sailing but rubbish at dancing."

"Tash, you're not rubbish, you're just tired," Elly cut in, seeing Sierra's face grow stubborn. She knew how much their friend wanted to win the talent contest and appear on stage at Sunday

Island's music festival. But she and Tash needed a break. "We've been practising all day, Sierra." Elly bit back a smile as a sneaky but brilliant idea flitted into her head. "I don't know about you, but I'm hungry."

Sierra sniffed. "You're not going to get me with that one. I know I'm a greedy pig, but there are more important things than food. Well, sometimes."

"OK." Elly shrugged. "I'll just have to take Aunt Dina's special spicy gingerbread cookies back home with me and tell her you didn't like them."

Sierra's eyes grew wide. "Gingerbread? The ones that are sort of chewy, but melt in your mouth?" Her stubborn frown faded into a dreamy look as Elly nodded.

From: The Flip-flop Club: Starstruck by Ellen Richardson







Read the passage again and then answer these questions.

What do you think Sierra meant by saying, "One more time"?
Do you think she meant it? Say why.
Why did Elly groan?
What was Elly's role in the band?
What was Tash's role in the band? Did she think she was good at what she had to do?
What was Tash good at?
Why were they practising?
Did Sierra enjoy eating the gingerbread cookies? How do you know this?
Match the words or phrases on the left with their meaning on the right.

jabbed

Let's write

flicked

sneaky

shrugged

stubborn

raised and dropped the shoulders
obstinate, determined
brushed back
poked, prodded, punched

Write the words in bold in your dictionary.





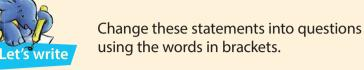






Sign:







Elly's throat was sore from singing and her legs ached from dancing. (Why)

They were singing "All together now". (What)

They were going to play at Sunday Island's music festival (Where)

Sierra loved gingerbread cookies. (Who)

They stopped after they had practised the whole day. (When)



Encircle all the words in this paragraph that need capital letters. Then rewrite it making sure that you put full stops in all the right places.

charmed summer is the first book in the *flip flop club* series set on sunday island elly is sent to the Island to stay with her late mother's sister for the summer holidays elly is bored and wants to go back to london until a mysterious note on her bed invites her to a secret meeting at midnight unable to resist the challenge she sneaks out and along the way meets sierra, who also has a note and finally they meet their inviter, tash and her dog mojo





Punctuate these sentences. Choose from these punctuation marks:





We can talk about costumes hair and make-up while we eat she said

Sierra gobbled up three cookies then grabbed a copy of *Music Trend*

Wow she sighed Don't they look totally amazing Why can't I ever look like that

Did you know that one of the singers cycled across China to raise money How cool is that

Tick the uncountable nouns.



tea	sugar	love	milk
cookie	guitar	singer	concert
dress	drum	iPod	joy

Now write sentences of your own using the uncountable nouns.



Write down the meaning of these phrases taken from the passage.

need a break

to get something sorted

Sign:

Teacher:











Term 1 – Weeks 5 – 6

Advertising a concert



Let's talk

Your school has asked you to organise a concert to raise funds for a new library. Discuss with your group how you will go about organising the concert. You need to talk about the venue, cost of tickets, who you are going to invite to play, invitations, seating and refreshments.



Read about the concert and then answer the questions.

5TH ANNUAL

inday Island Music Festival

20 BANDS 12 HOURS

of exciting,

wonderful music

Place:

SUNDAY ISLANDS PLAYGROUND JANUARY 29TH

Doors open: 19:00

Featuring

Johnny Clegg, Tony Cox, Abdullah Ibrahim, Lebo M, Claire Johnston, Freshlyground, Sipho Mabuse, Nothembi and the Siblings, Hugh Masekela, Steve Hofmeyer and others.

Organised by **RADIO 123**

Tickets at venue R100.00 per ticket All proceeds benefit



Lead where you are

Sponsored by Light Newspapers









Whe	ere is the concert being	held?			
Let's write	at 19:00 when does it e	nd?			
				(4 = 2///// + 4	
How many times has	this concert been held	?			
Who has organised it	t?			1	
Who has sponsored t	the concert?				0
Who does the concer	rt help?			_ *	
If you want to go to t	the concert where must	you buy the tick	ets?		
How many bands are	e playing?				
What kind of text is th	his?		PQ-5	E. C.	3
Who is it aimed at?				9.	
What is the purpose of	of this text?				
What information is n	most noticeable? Say w	ny.			
make	up the meanings of the their meaning clear.		_		nat
feat	turing organised	proceeds	benefit sponso	(lee)	
					Teacher: Sign:
					Date:
	<u> </u>				

•

(



(













Compound words


Compound words are made from two smaller words. Example:

play + ground = playground

sun + shine =	
rain + bow =	
pan + cake =	
sun + flower =	
some + thing =	

You have discussed the concert that your school wants you to organise with your group.

The concert

















6	
7	Ψ

Use your mind map to write about your concert. Write your essay of three paragraphs in the future tense (use "will" with the verb). Don't forget to use connecting words such as and, then, and **next** to make sure you link one idea to the next. Ask your friend to check your essay to make sure that you have spelled your words correctly and used punctuation properly.



• Then write it neatly in your book. Teacher: Sign:













EMaking bread

et's talk

Do you eat bread?

What kind of bread do you prefer – white bread, brown bread or rye? Tell your group why.

Bring a slice of your favourite bread to school. Use your senses to describe the piece of bread. What does it look like? What does it smell like? What does the bread taste like? What does it feel

like?

Do you bring sandwiches to school? If you do, tell your group how you make your sandwiches and what you put on them.

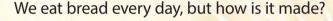




How bread is made

Magazi Before you read Look at the pictures and headings and try to predict what the text will be about. • Skim the page to see what you will read about.

DATE



First of all, grains such as wheat or rye are grown on farms. The grains are harvested and stored in silos. Later they are taken to a flour mill where they are ground into flour.

The flour is then sent to a large bakery. There it is mixed with water, salt and yeast to form dough.

Next the dough is placed in metal pans. The pans are put into an oven where the temperature is about 180° C. After it is baked for 45 minutes the bread is taken out of the oven to cool.

Some loaves of bread are sliced in a machine and then wrapped in plastic. A "sell-by date" is usually attached to the package.

Finally, the bread is sent to bakeries, shops and supermarkets, where people buy it.













Read how bread is made again and then answer these questions.

	What kind of text do you think this is? Tick the right answer.
	Explanation
	nstruction
	Article
	What kinds of grains are grown to make bread?
	What happens to the grain at the flour mill?
	What is flour used for?
	How hot should the oven be for bread to bake?
	f you leave the bread in the oven for too short a time, what will happen to the bread?
	What do you think happens if the bread is left in the oven for too long?
	Name three places that you know where you can buy bread.
	Explain the meaning of the phrase "sell-by date". What do you think happens to the bread after the
	'sell-by date"?
(Find words in the passage that have the same meaning as the words
3	in the first column. Write them down next to their meaning, and
L	then write them in your dictionary.
	grain storage
	fastened Teacher:
	parcel; packet
	broken up; crushed



gathered















Look at the information in the text box about writing an explanation. Now use this information to brainstorm and plan a piece of writing on **How to make a sandwich**.

Write down words and phrases in the space below that you are going to use in your explanation. **How bread is made** is an example of an **explanation**. This is what an explanation contains: A heading: **How bread is made**Statement or question to be explained in a particular order using time:

How is bread made?

Explanation arranged in a particular order using time connectives: **first, then, finally, after**Passive voice: **are grown, is sent**Common nouns: **bread, grain, dough**

Exact details: **180 degrees, 45 minutes**Technical terms: **harvested, silos**



Use the words and phrases that you have brainstormed and the piece of writing on **How bread is made** to write an explanation on **How to make a sandwich**.





Complete the sentences using these words.

second

four

first

last

two

I was so happy when I won the bread-baking competition and came

I was not sure whether to add

or

cups of flour.

I have

I have to follow these steps when making a salad:

I ha

I have to wash the ingredients and

I have to cut the vegetables and put them in a bowl.



to buy the ingredients,

Rewrite each sentence using a possessive pronoun from the words below in the place of the underlined word.

A **possessive pronoun** tells us who or what owns something. It takes the place of possessive nouns (nouns that show ownership).

This is Solly's cheese and tomato sandwich.

This is his cheese and tomato sandwich.

This is Hilary's recipe book. She thought she had left it on her desk.

This is my family's special recipe, which I won't give to anyone else.

Look at the turtle's shell.

Does that look like Redi and Ben's car?



How many people or owners do these belong to? Tick the right box.

Ben's bakery

one

more than one

family's recipe

one

more than one

turtle's shell

one

more than one

children's cakes

girls' sandwiches

one

more than one

one

more than one

An **apostrophe** (') can be used to show belonging or ownership.

Add an 's if there is only one person or owner, for example: The bakery belongs to Ben.

This is Ben's bakery.

Add an ' if the noun is plural and ends in an s, for example: The recipes of the girls. The girls' recipes.

Add an 's if the noun is plural and does not end in an s, for example: The recipes of the children. The children's recipes.



















Bring bread, butter (or margarine) and two sandwich fillings to school. Ask your teacher to bring a knife.

Work with a partner. Take turns to give instructions and carry out instructions.

- 1. First decide what type of filling you would like and check to see if there is some available.
- 2. Next take two slices of bread and butter each of them on one side only.
- 3. Put your fillings on one slice of bread, butter side up. You may choose two fillings.
- 4. Place the other piece of bread, butter side down, on top of the filling.
- 5. Now cut your sandwich diagonally with a knife.
- 6. Now sit down and enjoy your sandwich.
- 7. Finally, clear away the things you have been using.



Procedures are instructions, full of commands. You use a procedure to make something.

Explanations have passive verbs, such as "is poured" or "are added".

Explanations tell you how something is done or how something works.

How to make a banana shake	Heading (your goal)
Materials	Sub-heading
You will need:	
½ glass of milk	jug
1 banana	bowl
1 egg	fork
2 scoops ice cream	glass
Method	Sub-heading (Each instruction starts on a new line and should be numbered.)
1. Pour the milk into the jug.	Words can be used instead of numbers: first, then, next
2. Carefully break the egg into the milk.	Exact instructions are given: carefully break
3. Peel the banana and mash it with a fork in the bowl.	
4. Add the banana to the milk.	
5. Add the ice cream.	
6. Beat the mixture with a fork until it is smooth.	Commands are used: beat, pour
7. Pour the mixture into the glass.	
8. Clean up the mess.	
9. Drink your banana shake.	











Read the recipe again and then answer these questions.

What is the goal of this recipe?

What ingredients will you need?

What utensils will you need?

Write down two exact instructions given in the recipe.

Write down two command words used.

Why do you think you need to break the egg carefully?

Explain why you need to add the ice cream after you have added the banana.

Why do you think it is important to clean up after making the shake?



Re-write the first three instructions using **first**, **next** and **then**. Leave out the numbers.

- 1. Pour the milk into the jug.
- 2. Carefully break the egg into the milk.
- 3. Peel the banana and mash it with a fork in the bowl.





Date:











Some more cooking





Brainstorm ideas with a partner for creating your own recipe. Talk about what you would like to make, what you will need in order to make it, the steps you will use to create your recipe, and how well you think your recipe will work. When you have finished sharing with a partner, write your ideas in this table to help you plan your recipe.

Heading			
Purpose			
Ingredients			
Steps 1. 2. 3. 4. 5. (Continue adding as ma	iny steps as you need.)		
Conclusion			



Now, use these words and phrases to write an explanation of how oatmeal is made. Look back at the instructions on how to write an explanation.

grains milled soon after harvesting; oats moving tray washed; moved to steamer and moist heated; run through blades; hull separated from grain; toasted at 150° 1 hour; containers packed; loaded into cartons for shipment.











Encircle the words that have the same meaning as the words in bold. Circle the closest meaning in each line.

Write the words in bold in your dictionary.

heading	title	caption	banner	slogan
scoop	shovel	ladle	trowel	spoonful
instruction	order	direction	teaching	education
mixture	jumble	combination	blend	assortment
mess	chaos	clutter	tangle	untidiness



Complete this table of adjectives.

interesting		(()
	more beautiful	
		tallest -
colourful		
		most wonderful
pretty		



Choose the correct word from the words in brackets. Tick the right form of the word.

(Bens'/Ben's) dog ate the (teachers'/teacher's) sandwich. He then chased the (neighbours'/neighbours) cat, jumped over the fence and dug up the two (sisters'/sister's) potatoes. Next he ran over the road and snatched the (babie's/babies') nappies from the line. He ran to the house next door and took the (girls/girl's) stockings and the (boys'/boys) hats and for his final terrible deed he ate the (butcher's/butchers') bones.





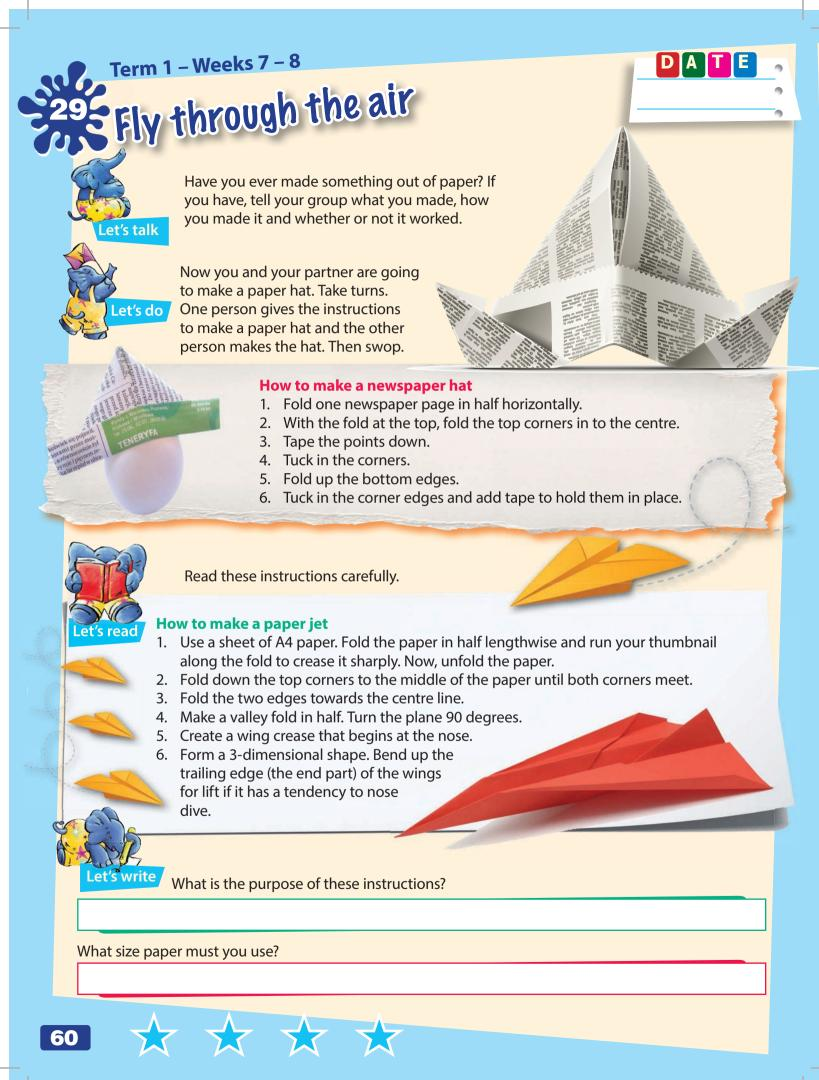






Teacher:

Sign:



What does it mean to turn the paper 90 degrees? Why do you need to bend the trailing edge of the wings? Write down four command words from the text. Draw lines to match the instructions with the drawings. 1. Use a sheet of A4 paper. Fold the paper in half lengthwise and run thumbnail along the fold to crease it sharply. Now, unfold the paper. 2. Fold down the top corners to the middle of the paper until both corners meet. 3. Fold the two edges toward the centre line. 4. Make a valley fold in half. Turn the plane 90 degrees. 5. Create a wing crease that begins at the nose. 6. Form a 3-dimensional shape. Bend up the trailing edge of the wings for lift if it has a tendency to nose dive. Find words in the instructions on making a paper jet that mean the same as the phrases below. Write the words and their meanings in your dictionary. s write having the measurements of height, width and depth the way in which something is likely to happen Teacher: fold in paper Sign: in direction of longest side front part of jet that sticks out









More information writing





Look at the pictures and then put the information about each picture in the right order. Use words such as first, then, next, afterwards and finally when writing your sentences.

My skin sends a message to my brain. A piece of glass slices through my skin. This message goes along my nerves, to my spinal cord and then to my brain. My brain tells me I have hurt myself. I cut my hand.



My fingers pluck the strings of a violin. My hands, muscles and joints work together. My eyes and ears send messages to my brain. My eyes see the music. My ears hear the music. My brain sends messages to my fingers.



The group listens to the story.

My eyes send messages to my brain.

I read a story to my group. My eyes look at the words and sentences on the pages.



2	į









Use some of these possessive pronouns in the sentences below.	Possessive pronouns show that something belongs to a person or thing. Example: I label all my clothes
my yours his ours our	to show that they are mine.
mine hers her your	theirs
Andile knew that the scones were because she h	and put jam and cream on them.
teacher taught class how	v to make paper jets.
This jet is and the	se two
are .	
This is jersey. Do you know where	is?
Sandile, please put clothes away. The twins must	t put
own clothes in the cupboard!	
	no is
Please come and have a look at the group projects we had to do. This or Let's write Write sentences of your own using these words taken from message	
crease	
slice	
pluck	
music	
	63

E Growing a plant





Discuss these questions in your group. Have you ever planted flowers, vegetables or trees? If you have, tell your group what you planted, and how you looked after the plant. Use words such as first, then and next in your discussion.

Now discuss why you think plants are important. Make notes, elect a spokesperson from your group and then tell the class what your group's ideas are.





Read this text about how to grow a tree.

How to grow a tree

You need an empty two-litre cold drink bottle, some soil and tree seeds.

- 1. Cut off the top of the bottle.
- 2. Put some good soil in the base. Add compost or manure.
- 3. Plant the tree seeds in the soil.
- 4. Water lightly once a week. You should keep the seeds moist but not wet. After four or five weeks the seedlings will break through the soil.
- 5. When your seedlings are three weeks old, replant them in plastic bags filled with good soil.
- 6. When the seedlings are about as long as your arm, plant them in the ground.
- 7. Keep a chart showing how often you water the plants and how much they grow every month.
























Re-read the instructions and then answer these questions.



Why is it necessary to add compost to the soil?
How often should you water the seeds?
What should you do when your seedlings are three weeks old?
When should you transplant the seedlings into the ground?
Why do you think you have to put the seedlings into a plastic bag first and only transplant them into the ground when they are much bigger?
What are you asked to observe?
Complete these sentences using the words in the box.
Let's write am are were is was be been being
hard to tell who is who as the twins look exactly the same.
very lucky to have such a special friend.
Where you going tomorrow?
After we had supper we very full and went for a walk.
The depth of the lake 25 metres.
What two things compared?
Working on my science project for three days now. Date:
The thief will caught and punished.













Play this game with your partner and see what you remember!

Rules

- Play this game with your friend.
- Cut out counters from the back of your workbook.
- You will need a dice.
- Start the game by throwing the dice. The person who throws the highest number starts the game.
- Read and answer the questions on each block. If you can't answer a question, stay on that block until you can answer it.
- Follow the instructions carefully.
- If you land on a blank space, go back two spaces.
- If you land on a picture of a rocket go three spaces forward.
- Get to thirty first and you are the winner!

First, second and third.

10

What are these bold words called?



Change the sentence in block 8 into the past tense.

Which is correct: bird or berd?



l am sick is written in the present tense. True or false?

Which is right: Thamis' hair or Thami's hair?

3

Spell a word that has a double consonant.

> Give two examples of connecting words.

Name two possessive pronouns.















Checklist

ICAN	U	23
take part in a familiar conversation		
read a text		
answer questions about a text		
use a heading and picture to find out what a text is about		
relate a text to my own experiences		
use topic and supporting sentences		
write paragraphs using the present and future tenses		
use descriptive adjectives		
rewrite a paragraph from direct to indirect speech		
write sentences using prepositions of position		
talk about a picture		
fill in information		
write a message using correct format		
check spelling and punctuation		
give an opinion with a reason		
use my dictionary		
change statements into questions		
edit a paragraph		
punctuate sentences		
identify and use uncountable nouns		
identify genre, audience, purpose, main message and features of a text		
look up meanings of words in a dictionary		
form compound words and write sentences using them		
use connecting and link words		



	U	3
use my senses to describe bread		
describe a process		
identify genre		
explain meanings of words and phrases used in text		
plan a paragraph		
write an explanation		
use determiners		
use possessive pronouns		
use the apostrophe		
give and get instructions		
read instructions		
identify command words		
give an opinion and reasons		
rewrite instructions in the form of an explanation		
brainstorm ideas		
use a table to plan a piece of instructional writing		
complete a table of adjectives of comparison		
match pictures with instructions		
order information		
use possessive pronouns		
use forms of the verb "to be" in sentences		
read rules and play a dice game		









People, creatures and the weather

Theme 3: People and other creatures

70

Weeks 1 - 2 Different kinds of texts

33 Nelson Mandela

Tells a story.

Reads a story.

Answers specific questions based on the story. Expresses an opinion.

Identifies the learning process.

Matches words with their meanings.

Writes words in dictionaries.

34) More about Mandela

Writes sentences in the past tense about the story using link words.

Writes a heading.

(1)

Writes a paragraph expressing an opinion. Puts words into alphabetical order.

Writes paragraphs to complete a story and illustrates the paragraphs.

Uses nouns that only have plurals. Uses adjectives of comparison.

35 Some humorous writing

Has a group discussion.

Reads blurbs (summaries) of books.

Answers questions about the blurbs.

Identifies author, title, illustrator, publisher.

Gives an opinion with a reason.

Determines genre.

Matches words with their meanings. Writes words into their dictionaries.

36 Writing about a book 76

Identifies differences between fiction and non-fiction.

Writes a paragraph using conjunctions 'and'

Writes a review of a book using frame.

Makes questions about book covers using question words: who, what, when, where and how.

Completes a table. Gives an opinion.

37 Tell a tale

Talks about a story.

Completes a story verbally.

Reads a story.

Answers questions about the story. Identifies meanings of phrases.

Matches words with their meanings.

Gives an opinion.

Identifies and uses collocations.

38 Complete the tale

Completes a story.

Writes and illustrates two paragraphs.

Uses phrases in sentences of their own.

Writes sentences using countable and uncountable nouns.

39 Now let's read a fable

Talks about a picture.

Reads a fable.

Answers questions about the fable.

Determines meanings of words and phrases.

Gives an opinion.

Reads a book review and answers questions on the review.

Reads a poem.

40 Writing about a fable 84

Matches words with their meanings. Writes clear descriptive sentences. Writes descriptive paragraphs.

Identifies nouns and adjectives.

Writes a story using a story planner.

Neeks 3 - 4

Informative and descriptive texts

41 The weather forecast

Discusses the weather with their group. Listens to a weather forecast on the radio. Reads a weather map.

Answers specific questions based on the map.

Rewrites sentences using the correct verb.

Completes sentences using using appropriate prepositions.

42 More about the weather 88

Writes a weather report.

Uses weather symbols.

Completes a table.

Rewrites a paragraph using capital letters for proper nouns.

Identifies antonyms.

Writes a descriptive paragraph.

43 Sky watching

Has a group discussion. Reads a text about the night sky.

Term 2: Weeks 1 - 4

Completes sentences using words and phrases.

Identifies the difference between a narrative and informative text.

Identifies main idea of text.

Identifies sub-headings in text.

Write questions using question words and question marks.

44 More about the universe

Writes a summary.

Orders information.

Uses link words.

80

82

86

90

Writes a report based on the night sky using a specific frame.

Completes a mind map.

Writes sentences using forms of the verb 'to be'.

45 Book Fair

94

96

Talks about an information text.

Reads contents page and blurb from a reference book.

Reads and answer questions about a graph.

Answers questions about the contents page.

Writes headings for additional articles.

Gives an opinion with a reason.

Identifies the purpose of a blurb.

Arranges words in alphabetical order.

46) More about books

Makes a bar graph.

Puts information into the future tense.

Uses a frame to write a descriptive paragraph.

47 Spinning a web 98

Talks about spiders.

Reads an information text on spiders.

Answers questions about the text.

Explains phrases in their own words.

Gives an opinion with reasons.

Matches words with their meanings.

Uses prefixes to change words into antonyms. Use suffixes to make different parts of speech.

48) More about spiders

Writes an information text about spiders using specific headings.

Completes a diagram with labels.

Follows instructions to draw a spider.

Plays a word game.

Reads a poem



100



Term 2 - Weeks 1-2
Nelson Mandela


et's talk

Look at the pictures and talk about what you see.

Tell the class what you used to do before you went to school and the kinds of games you used to play.

Have you ever been embarrassed by something you did? Tell the class what happened.

You will now read a section taken from Nelson Mandela's autobiography. In this section he describes his childhood.



When I was about five, I learned how to knock birds out of the sky with a slingshot, to gather-wild honey and fruits and **edible** roots, to drink warm, sweet milk straight from the udder of a cow, to swim in the clear, cold streams, and to catch fish with **twine** and sharpened bits of wire.

As boys, we played with toys we made ourselves. Nature was our playground. The hills above Qunu were dotted with large smooth rocks which we **transformed** into our own roller coaster. We sat on flat stones and slid down the face of the large rocks. We did this until our backsides were so sore we could hardly sit down. I learned to ride by sitting on top of weaned calves – after being thrown to the ground several times, one got the hang of it.

I learned my lesson one day from an **unruly** donkey. We had been taking turns climbing up and down its back and when my chance came I jumped on and the donkey bolted into a nearby thorn bush. It bent its head, trying to unseat me, which it did, but not before the thorns had pricked and scratched my face, embarrassing me in front of my friends. I had lost face among my friends. Even though it was a donkey that unseated me, I learned that to **humiliate** another person is to make him suffer an unnecessarily cruel fate. Even as a young boy of six, I defeated my opponents without dishonouring them.

In the evening, I would return to my mother's kraal where she was preparing supper. Whereas my father once told stories of battles and brave Xhosa warriors, my mother would charm us with Xhosa legends and fables that had come down from numberless generations.

Like all Xhosa children, I gained knowledge mainly through looking at things. We were meant to learn through imitation not through questions. My life was shaped by custom and ritual. Men followed the path laid out for them by their fathers; women led the same lives as their mothers had before them.

One day, George Mbekela, a friend of ours, paid a visit to my mother. "Your son is a clever young fellow," he said. "He should go to school." She told my father, who despite--or perhaps because of--his own lack of education immediately decided that his youngest son should go to school.

The schoolhouse was a single room, on the other side of the hill from Qunu. I was seven years old, and on the day before I was to begin, my father took me aside and told me that I must be dressed properly for school. Until that time, I, like all the other boys in Qunu, had worn only a blanket, which was wrapped around one shoulder and pinned at the waist. My father took a pair of his trousers and cut them at the knee. He told me to put them on, which I did, and they were roughly the correct length, although the waist was far too large. My father then took a piece of string and tied the trousers at the

waist. I must have been a comical sight, but I have never owned a suit I was prouder to wear than my father's cut-off pants.











edible twine transformed unruly humiliate

rope
changed/altered
wild/uncontrollable
embarrass/shame
can be eaten



Teacher:

sign:

Date:

More about Mandela





Write sentences about Mandela. Start the sentences with these words. Write the sentences in the past tense.

Let's write				
First, when I was five,				
Then, when I was six,				
Even then, I was				
In the evenings, I				
Finally, I went				
Write a heading	for the extract.			
Let's write				
	t to school when			
	of friends at school	school? Do you t ol? Write a paragr		
	of friends at school	ol? Write a paragr	aph saying what	you think.
Let's write he make lots	of friends at school	ol? Write a paragr	aph saying what	you think.











	Let's write	Complete the Write the outl draw pictures	nes for two	paragraphs i	in the left-h				
									-
4 (11 S	Use these word	s in sentenc	es of your ov	vn.				
L	et's write	trousers	Jeans	shorts		nas scis	ssors	What do y	ou notice e nouns?
								d	
							0		7010
	et's write	Complete this	table. We h	ave done the	e first one fo	or you.	Ž		>
	small		smaller			smallest			B
			proude	r					
	young					ماطمعه			Teacher: Sign:
	large					oldest			Date:
	g -		wiser						
					**	**	**	**	73


Some humorous writing






Look at the covers of these books. What do you think they are about? Which one would you prefer to read? Say why.







Silly Mr Harper is a collection of three short stories about Mr Harper and the trouble he has with his hair (Mr Harper is going bald), going on a picnic (he just can't seem to find the right spot) and baking a cake (needless to say, more than one attempt was needed). But thanks to some clever and **attentive** children who come up with bright **solutions**, Mr Harper's problems are solved. The stories are bound to have your child laughing out loud and they are written in rhyme, which makes reading for young ones so much fun. Email bwp@webmail.co.za for orders.

By Nikki Jacobs, Published by Brainwave Projects (R45)

Surfing Sally is a story **inspired** by life at the south-western tip of Africa. Both the author and **illustrator**, Wendy McKeag, live there, sandwiched between mountain and sea on the Cape Peninsula. This story is for anyone from age two to 100 who appreciates the delights of our natural world. For Sally, surfing is the best way to enjoy life. She and her two salty dogs live in a cabin near the beach, and when the ocean calls, the trio sets off to enjoy a day at the seaside. This is truly a magical story about the excitement of being in nature and surfing.

By Mary Duncan, Published by Milkwood Media (R83)











Read the questions and then write down the answers.



Which book will	appeal to	everybody	who l	oves nature?
William Book Will	appear to	CVCI y DOG	, ,,,,,,,,,,,,,,,,,,,,,,,,,,,,,,,,,,,,,	oves matare.

Which book will appeal to someone who has a sense of humour?
What three things happen to Mr Harper?
Who solves Mr Harper's problems?
Who published Surfing Sally?
Which book can you order via e-mail? How do you think you would pay for a book ordered via the internet?
What does an illustrator of a book do?



Match the words with their meanings.

Write the words in bold in your dictionary.

inspired
illustrated
sandwiched
featured
diagnosed
fantastic

drew
put in between
fanciful
identified
contained
encouraged











Term 2 - Weeks 1-2 Writing about a book





What books do you like to read? Stories or books that give you information?

Write a paragraph of four lines saying why. Use *and* and *but* to join your sentences.



Write a review of a book you have read. Use the information below to write your review.



Paragraph 1

Name of book:

Author:

Paragraphs 2 and 3

How does the book begin?

How does it end?

Paragraph 4

Do you think other children will enjoy the book? Why?















Look at these book covers

Use question words who, what, when, where and how to make questions about them.





SAR	- in	A
2 0	Na	7
	Zud	
Let's write	Let's	write

Fill in this table. Ask five friends to tick which three things they feel are the most important. Count all the ticks.

Things that I think are important about story books	Tick to show if your 5 friends think these rights are important			Number	
Exciting story					
Bright, clear drawings					
Clear writing					
Price					
Teaches a lesson					

What do you and your friends think are most important?

What do you think are least important?











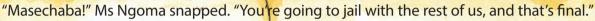


Tell a tale

et's talk

What is your favourite story?

Tell part of your story to the class. Now ask someone to complete the story.



"But . . . " I argued. "But why can't we go skating for the last day of school?" I asked. "Or bungee jumping? Or something fun?"

Ms Ngoma ignored me. "Now, class, as you know, the jail was built by convicts. Who can tell me when it was built?"

Merriam's hand shot up, of course. I glared at her. Merriam is my twin. The good twin. The responsible twin. That's why Ms Ngoma made us sit together for the whole year. So I would pay attention.

Paying attention is not my strong point. I have an overactive imagination and an underactive **ability** to **concentrate**. That's what it says on my school reports.

"What's the matter, you scared?" came a voice from behind me. Jacob.

"Shhhh," Merriam hissed.

"Yeah," I said. "Shhh."

1

Merriam almost smiled at me. The only time Merriam and I don't hate each other is when we are **loathing** Jacob. Which, come to think of it, is fairly often. He's the kind of kid who puts chewing gum in your hair and thumb tacks on your seat, and he never sits still, even for a minute.

"And make sure you stay together!" Ms Ngoma was saying as we went through the limestone arch. "Leave your bags over there and follow me. We'll go and have a look at the cells. Hang on to the rails as you go up."

That was when I saw Jacob run over to the pile of bags and snatch one. Mine. With my brand new Nintendo DS in it. Then he grinned at me and **dashed** up a half-hidden old stairway one that didn't look like it had been used for years.

"Jacob!" I yelled. "Come back!"

And without a second thought, I followed him.

Match the words with their meanings. Write the words in bold in your dictionary.

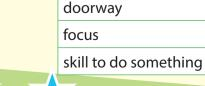
ability

concentrate

loathing

arch

dashed



disliking; hating

rushed















Read the questions and then write down the answers.

What is the usual meaning of "you are going to jail"?

What does the teacher mean when she tells the student they are going to jail?

In what ways are the twins different?

What would Masechaba prefer doing?

Why do the twins dislike Jacob?

What do you think happened to Masechaba's bag?



Match the words in the left-hand column with the words in the right-hand column.

fish and zero bread and catch a

chips
tolerance
butter
cold
birthday



Now make sentences using these words that go together.

good luck

drive me mad

make your bed

Teacher: Sign:

Date:











Term 2 - Weeks 1-2 DATE Complete the tale Complete the story. What do you think happened in the story about Masechaba? Write the outlines for two Use a mind map to help you paragraphs in the right-hand blocks. In the left hand to plan your writing. • Write a rough draft. • Ask a friend to edit blocks draw a picture to illustrate the outlines. the draft. • Revise your text and make the necessary corrections. • Then write it neatly in your book. You will remember that uncountable nouns are Use these uncountable nouns in sentences. thought of as a whole that we can't divide into wind separate things. e.g. milk (we can't count noise milk) we can only count bottles of milk. grass water snow 80



Read the book review and then answer the questions.

All the stories **featured** in A *Magical Day for Dreaming* are based on the real life experiences of Reach for a Dream's incredible dream children. The organisation fulfils the dreams of children who have been **diagnosed** with life-threatening illnesses. Jay Jay the magic clown is no ordinary character – he knows how to make even the most **fantastic** dreams come true. Whether it's a puppy of your own or a bicycle, being a princess for a day or becoming a real fire fighter, Jay Jay knows just how to turn wishes into realities.

By Lara Rosmaring and Sandy Lightley, Published by Penguin Books South Africa (R75)





Who are the authors of A Magical Day for Dreaming?

What does the organisation Reach for A Dream do?



Say the poem out loud.

We all showed off our talents at the school's last talent show,
Each person's good at different things—
as if you didn't know.
Teresa read a funny poem,
and Tommy played the drums,

Rosita's good at magic tricks and Mei-Mei really hums.

And as for me, I talk a lot—
now that's a real fact.

So I was the announcer who announced each person's act!

Betsy Franco







Teacher:

Sign:

Date:

Term 2 - Weeks 1-2

Now let's read a fable





Look at the picture and talk to your friend about it.

- Do you prefer day time or night time? Tell the class why.
- Explain to the class how you think day and night came about.





A long time ago, the sun and the moon shared a home deep in a cave. Because they were hidden away, the only light that shone from the sky came from the twinkling stars.

After a while, the sun and the moon grew tired of living together in the small cave. The sun, whose fiery personality made him impatient and sometimes bossy, said, "I need to live by myself in this cave. Go find a new home for yourself."

The moon, who was gentle and patient, said, "Where can I possibly go?" "Just go in the sky," said the sun. "There's plenty of space there."



The moon felt a bit sad and scared as she left the cave, but she bravely set out to live in the sky. Being only a thin, silver moon, she shyly hid behind some clouds. Slowly, little by little, she showed more of her face each day. Before long, her whole bright face lit the sky. Everyone began talking about how beautiful she was and how much they enjoyed her soft light.

When the sun heard this he became very jealous. He ran out of the cave and jumped into the sky. When the moon saw the sun coming up into the blue sky, she ran away. She kept looking back at the sun. After a while, nobody could see the moon any longer.

Now the sun had the whole sky to himself. He proudly sent his bright sunlight in all directions. The sun warmed the cold earth

and helped the green plants and beautiful flowers grow. People began to praise the sun and he became very **boastful**.

But soon he became very lonely with no one to talk to. So the sun decided to look for the moon. The moon felt it was safe to hide in the cave. As the sun came near the cave, the moon ran out. She leaped into the sky.

"Oh, moon, "shouted the sun. "Please wait. I'm sorry."

The moon did not trust the sun. He had been unkind to her. When the sun came into the sky, the moon hid in the cave.

Even now, the sun cannot catch up with the moon. The moon hides in the cave when the sun is up in the sky. She jumps back into the sky only after the sun returns to the cave.













Read the passage again and then tick the right answers or write down the answers to these questions.

If you wanted to know more about why the moon appears to change its shape throughout a month, which would be the best question to ask?

- A How close is the moon to the earth?
- (B) Why are parts of the moon dark at times?
- (C) When did people first travel to the moon?
- D Why can you sometimes see the moon during the day?

If you want to understand how the moon feels at the beginning of the story, you should think about

- A how it feels when someone else is boastful and bossy
- B) why the sun warms the earth and helps the plants to grow
- why the shape of the moon changes
- (D) how it feels when someone is lonely

According to the story, the sun could best be compared to a

- A proud peacock
- (B) timid mouse
- (C) fierce lion
- D busy bee

What do these sentences describe about the moon?

Being only a thin, silver moon, she shyly hid behind some clouds. Slowly, little by little, she showed more of her face each day. Before long, her whole bright face lit the sky.

- A The colour of the moon
- B The distance of the moon from the earth
- (C) The changes of the moon over a month
- (D) The beauty of the moon


What words at the beginning of the story tell us that the sun is not very nice?

Why did the sun jump into the sky?

What does this story try to explain?















EWriting about a fable





Draw a line from each word on the left to its meaning on the right. Write the words in bold in your dictionary.

fiery

personality

impatient

bossy

boastful

make-up; temperament; character

intolerant; not patient; restless

domineering

vain; big-headed

flaming; hot



In the story, the sun and the moon have different personalities. Write two lines saying what kind of personality the sun has.

Now write two lines saying what kind of personality the moon has.



Describe the moon and a person in your life who is like the moon.

Now describe the sun and a person in your life who is like the sun.



Underline the adjective in each of these sentences.

Circle the noun it tells you more about.

The brown dog ran into the warm room.

The small child hugged the little rabbit.

What a beautiful day it is!

My mom bought me a new computer.

My old granny tells me exciting folk tales.



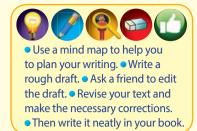








Write your own story. What are you going to write about? Plan your story on this page before you write it.



My story planner

The characters and the setting Who is in your story? What are the characters' names? Where does the story happen? When does the story happen? The beginning What happens at the start of the story? The middle What happens in the middle of the story? The end How does the story end?			
When does the story happen? The beginning What happens at the start of the story? The middle What happens in the middle of the story? The end How does the story end?		Who is in your story? What are the characters' names?	
The beginning What happens at the start of the story? The middle What happens in the middle of the story? The end How does the story end? Treacher: Sign: Date:		Where does the story happen?	
The middle What happens in the middle of the story? The end How does the story end? Teacher: sign: Date:		When does the story happen?	
The end How does the story end? Teacher: Sign: Date:	The beginning	What happens at the start of the story?	
Sign: Date:	The middle	What happens in the middle of the story?	
	The end	sign	te:

The weather forecast



What is the weather like in your province?

Is it hot or cold?

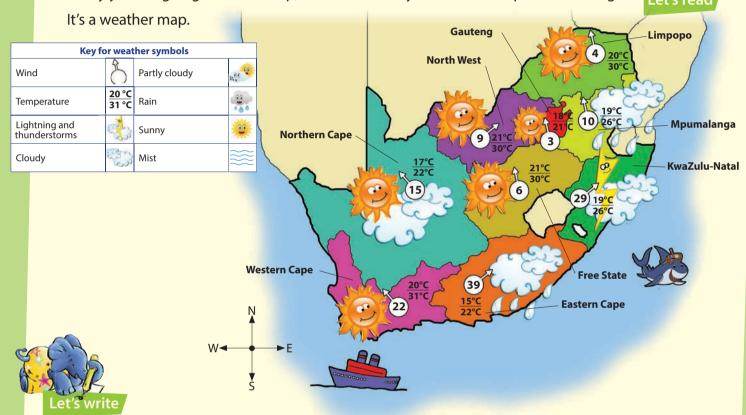
et's talk

What is the temperature?

Is the weather the same in all the provinces?

Listen to the weather on the radio and then give your own weather broadcast. Talk about maximum and minimum temperature, whether it is rainy, cloudy or sunny, the speed of the wind, the sea temperature.

Today you are going to read a map, instead of a story or some other piece of writing.



Talk to your partner about the weather map and then write down the answers.

What does it say about the weather in your province?

Is the weather really like that today?

Talk about the weather in the other provinces.

What clothes will the people in the Eastern Cape wear in this kind of weather?









Where is the weather the best? Where is it the west?
Where is the weather the best? Where is it the worst?
Is the weather going to be very hot over the next few days? Explain why you say this.
are weather going to be very not over the next levi days. Explain why you say this.
Is the weather suitable for indoor or outdoor activities? Say why.
What is the coastal belt?
Why do you think we are told about the weather along the coast?
There is a compass at the bottom of the weather map. Say why.
Rewrite the sentences using the correct verb. Let's write
The sun sets/sat in the West
The sun rose/rises in the East.
The earth was/is round.
The earth goes/went round the sun.
Water boils/boiled at 100° C.
Fill in the correct preposition. with before towards along during on in to
We stayed inside the thunderstorm.
They go the beach the summer.
I play my garden sunny days.
We drove the coast, the mountain just
sun set.
I must work hard if I want to cope after-school activities.
87

More about the weather





Imagine that you are going to present the weather forecast on TV using the map in worksheet 41.

Write down what you will say for each province. Decide where you will start on the map – at the top or at the bottom? In what order will you say the names of the provinces? In what order will you say the weather details?

Use these symbols to record the weather over the next five days.

Copy the symbols onto the chart below. Write the day of the week under each symbol you draw.



Recording of weather for the week

Monday

Tuesday

Wednesday

Thursday

Friday

write

Use the information from your weather map to complete the table below.

Province	Rain	Temperature	Weather conditions
Limpopo			
North West			
Mpumalanga			
Gauteng			
Free State			
KwaZulu-Natal			
Northern Cape			
Eastern Cape			
Western Cape			











Rewrite this paragraph making sure that all proper nouns have capital letters.

justin bieber held two concerts in south africa: one in cape town and one in johannesburg. People

flew on south african airways from kwa zulu natal, eastern cape and Limpopo to attend the concerts held on friday, 5th april and saturday 6th april. Most people, when asked, said that they had first learnt about the concerts when they were advertised in the *post*, the *argus* and the *sunday times*. There was also a lot of advertising on radio 702 as ridi thlabi is a great fan of his.

Capital letters are used for all proper nouns. What are proper nouns?

- names of newspapers, books, airways and magazines.
- names of places, days of the weeks and months.
- names and surnames of people.



Match the weather words on the left with the words of opposite meaning on the right.

dry
sunny
hot
warm
stormy

cold	
calm	
chilly	
wet	
cloudy	





Write a paragraph describing a packet of crisps.

What does the packet look like? Is it shiny, coloured, matt?

What does it feel like? Is it smooth, rough?

What sound does it make? Noisy, crinkly, crumbly?

What do the crisps smell like? Salty, vinegar?

Finally, what do the crisps taste like? Like cheese or barbecue steak?





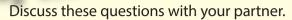






Sky watching





Are you interested in the world around you? What are your interests?

Have you ever done any sky watching at night? If you have, tell your group what you saw.

Use this acrostic to help you remember the names of the planets.

My very energetic mother just served us noodles.

(Mercury, Venus, Earth, Mars, Jupiter, Saturn, Uranus, Neptune)

Say the names of the planets with your partner.



It doesn't matter what night you choose. It doesn't matter what season it is. You don't have to go on an enormous journey to find the darkest spot on earth. Sky watching is about getting outside at night and seeing for yourself what's up there. Here are some pointers:

Where to set up

 Start out in your garden or your yard. Any open space will do, even if you live in a city.



- The best time to sky watch is on a clear night with not much moonlight. A spot away from lights and other houses is helpful. Too much light makes the sky too bright and makes most of the stars invisible.
- If you do live in a big city, or the moon is full, don't worry. Yes, you'll only see the brightest stars (and perhaps some planets); however, this can make it easier to find major **constellations**. In other words, if you're just starting to sky watch, a bit of light pollution might actually make the sky look less confusing.



What to bring

- Bring a telescope or binoculars if you have, but they are not essential.
- Dress warmly if it is a cold night. Bring an extra jersey.
- Bring a blanket to sit on. You could be outside for a long time if you are watching the sky.
- Bring something to eat. Make sure it is not greasy if you are using a telescope or binoculars.
- Get **permission** from your parents to ask some friends to sky watch with you. Lie down so your heads form a circle. This makes it easier to talk and point out things to each other.

(Adapted from *Out-of-this-world Astronomy* by J Rhatigan & R Newcomb)









Complete these sentences. Use some of these words or phrases to help you.

concealed from sight

consent or approval

puzzling, bewildering

patterns	or	groups
----------	----	--------

advice

When a teacher gives you pointers about something, he

Getting **permission** from your parents means

When a star is **invisible**, it is

The **constellations** of stars in the sky are

Something is **confusing** when



The text about sky watching is an informative text. It gives you information. How is an informative text different from a passage that tells a story?

What is this text about?

The text has some sub-headings. Write them down here.

Why are they written in bold?

Write a sentence saying what information is written under the first sub-heading.

The information under the second sub-heading is about

- Telescopes and binoculars
- The weather
- Friends and family
- General requirements

Make up five questions that you would like to ask your partner about the universe. Write them down here. Number them, and don't forget the question marks.



Teacher:

Sign:

Date:



Term 2 - Weeks 3-4







Write a summary of the information given under the first sub-heading, "Where to set up", in about 40 words. When you write your summary, use your own words as far as possible.

Use these words to make sure that you put the information in the right order.



*

D

Ask your parents or guardians if you can spend an hour outside on a clear night. Write down what you see. Use this plan.

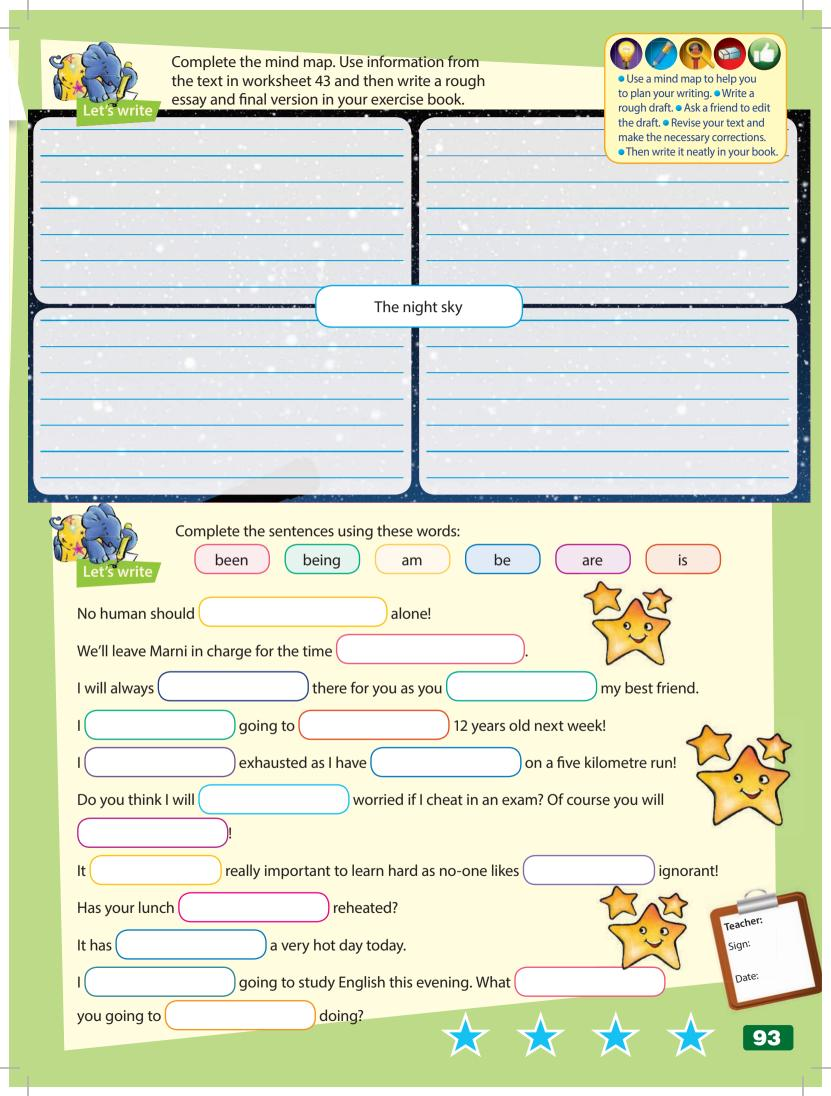
Date	Time
Place	Viewing instrument used
Weather	
Object observed	
Details observed	
Sketch/drawing	











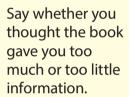
Book Fair

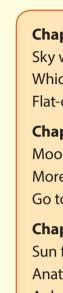


Read the following list, which comes out of a reference book.



Tell the class about a book that you have read that gives you information.





Say whether you think your group should read the book and why.

Text 2

Now read what is in the box below. It comes from the back cover of this book.

Blast off into space with these 50 awesome activities. Travel on a day trip to the sun. Look for oceans on the moon. Find out how old you are on Jupiter. Check out where the stars hang out. Track dirty snowballs in space. Here's your chance to have an adventure in outer space you'll never forget.

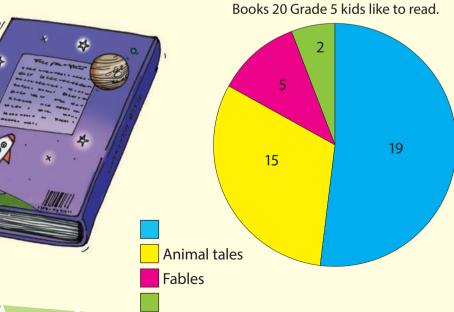






Chapter 1: THE VIEW FROM HERE	10
Sky watching	14
Which way is up?	16
Flat-out? Wrong!	17
Chapter 2: THE MOON	30
Moon facts	
More on gravity	
Go to the moon	
Chapter 3: THE SUN	18
Sun facts	
Anatomy of the sun.	
A day trip to the sun	
Chapter 4: THE SOLAR SYSTEM	68
Solar system facts	70
How the solar system formed: a theory	71
The wanderers	72
Chapter 5: THE STARS AND BEYOND	96
Star facts	
Way far away	
A star is born	

Text 3











GB.	
1 10/2	See Text 1
Let's write	What kind of book is a reference book?
	Give the list of chapters in the book a heading.
Read what is i	n each chapter. What do you think the book is about?
1	
2	
3	
4	
5	
Write the head	dings of three more articles that could go under Chapters 2 and 3. Don't forget to pro
	dings of three more articles that could go under Chapters 2 and 3. Don't forget to pros s for each article.
page number	s for each article.
page number	
page number	s for each article.
page number	s for each article.
Now write a se	s for each article.
Now write a se	entence saying why you chose the titles you did.
Now write a se	entence saying why you chose the titles you did.
Now write a see See Text 2 The passage in	entence saying why you chose the titles you did.
Now write a see See Text 2 The passage in See Text 3	entence saying why you chose the titles you did.

How do you know that some children like more than one kind of book?

Arrange	these v	vords i	in alp	hak	oeti	cal	ord	er:

			1110011)	IIIOaii		IIIaiii)	IIIIIIe	, ,	IIIIIIu) (menu
*A	JAR (star		start) (sort) (stare) (stain) (Sunday)
	Let's write		planet) (Pluto		plenty)	plane) (plain)(purl
		night		nice) (Nile) (nail) (nick)	nought	









Teacher: Sign:

More about books



The table shows what books children like reading the most.

Let's write	Kind of book	fables	encyclopaedias	animal tales	adventures
	Number of readers	5	2	15	19

Make a bar graph of the information given in the table.

rS	20	
readers	15	
of	10	
Numbers	5	
N	0	

Kinds of books

Put this announcement into the future tense.

Finuala Dowling and Gus Ferguson spoke at the Franschoek Book Festival last night. The audience paid a lot of money to listen to them. There was great excitement as this was the first time that these authors had spoken about their work after a long break. The listeners were treated to many of their favourite poems. Delicious five star restaurant food was served. No smoking was allowed inside the auditotrium.

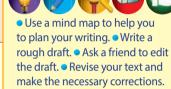






Read this description of Muizenberg and its beach and then write a descriptive paragraph of a place you know.

Use the paragraph frame to plan your paragraph.



Then write it neatly in your book.

Muizenberg Beach, situated in the corner where the rather wild northern shore meets the rocky but well-populated eastern side of the peninsula, is a long family-friendly beach where almost every Cape Town surfer learned to surf. In the summer, the beaches are crowded with laughing children, sunbathers, surfers and walkers. There are showers, coffee shops and restaurants close by. For those who want to keep fit, there is a walkway from Muizenberg to St James, on the seaward side of the railway line. Muizenberg is one of the most racially integrated of Cape Town's beaches, with a good sample of everybody from our rainbow nation.

TOPIC SENTENCE	
SUPPORTING SENTENCE	
SUPPORTING SENTENCE	
SUPPORTING SENTENCE	
CONCLUDING SENTENCE	

Teacher:
Sign:
Date:

97

Espinning a web





Are you scared of spiders? Tell your group why.

Even if you are scared of them do you find them interesting? Say why.

Where do spiders live?

What do spiders eat? If you don't know, have a look for a spider's web and see what kind of things the spider eats.

Do you think spiders are important to the environment? Say why.



The word "spider" comes from the word spinnan, meaning "to spin". There are both big and small spiders. They have two body parts and eight legs. Each leg has seven **segments**, and on the tip of the legs are two tiny claws.



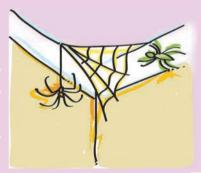
They have a hard outer body shell, called an exoskeleton. Their muscles are **attached** to an inner skeleton. Spiders have two **structures** on their feet. They use them to handle their **prey**.

Spiders have eight simple eyes, but they really sense movement through vibration. All spiders' activities eating, laying eggs, mating – take place on their webs.

Spiders digest their food outside their bodies.

After their prey is captured, they spit enzymes onto their victim. The enzymes break down the body of the prey and turn it into a liquid which the spider then sucks up. By repeating this process many times, spiders digest the whole prey.





One of the most interesting things about spiders is their ability to spin silk. The silk is so strong that it can withstand the speed of fast-flying insects. Some spiders spin silk that is stronger than steel piano wire.

Most spiders are harmless to humans. However, some spiders are poisonous, so don't try to examine a spider on your own. That's something you should only do in your school laboratory, or when there's an expert who can tell you which spiders to leave alone.



Where do spiders get their name from?

Explain in your own words how spiders eat and digest their prey.









The writer makes it clear that not all spiders are dangerous. Do you agree? Say why. How should you go about examining a spider? Say why. Do you agree or disagree with this sentence? Say why. Spiders' webs are beautiful and should not be destroyed. Match the words with their meanings. Then write the words in bold in your dictionary. segments fastened to something attached shaking, tremor structure a protein that speeds up chemical reactions vibration to convert food so that the body can use it enzyme form digest victim prey sections Use these prefixes to change the words into words of opposite meaning (antonyms). im dis un non bearable like sense possible Use these suffixes to make a different part of speech. Teacher: ly ful ness en Sign:

(adverb) kind (adj)

(adj)

regular (adjective)

beauty (noun)



Date:

(noun)

More about spiders

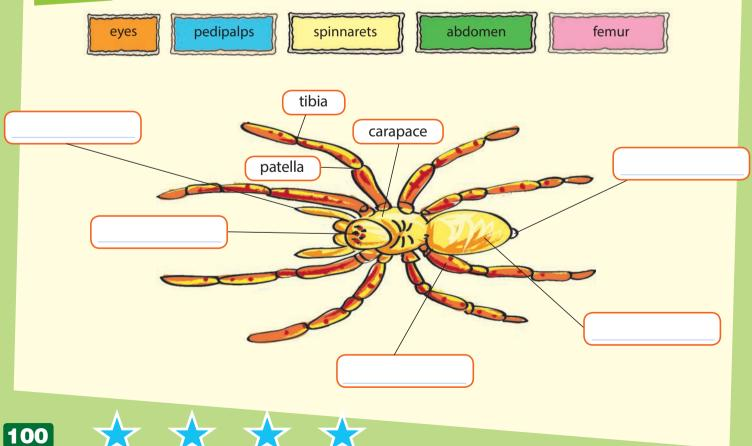


Go to your library and find a book about spiders. Perhaps there's one in a book box at your school. Or perhaps you are able to use the internet? Find out about spiders. Choose one kind of spider. Write a paragraph of a day in the life of that spider. Use this frame to write your paragraph.

Name of spider	
What it looks like	
Where it lives	
Food it eats	
Special qualities	
Facts	
Activities	



Complete this diagram of a spider to add to your paragraph. Use the words in the box.





Follow these instructions to draw the spider.

Draw a small circle at the bottom of the square for the head.

Add a bigger circle on top of the small circle for the body.

Draw two oblongs in front of the head for the pedipalps.

Draw four zig-zag lines on both sides of the big circle for its legs.

Draw two small circles in the head for its eyes.

Make the spider hairy by drawing short small strokes on half its body and the top of the head.

> Finish these word chains by changing one letter at a time in the word on the left until you get the word on the right. You must make real words when you change the letter.

Turn mean into best in three moves.

mean

best

Turn pest into part in three moves.

pest

part

Turn pack into cart in three moves.

pack

bark bgrt pest post port part mean bean beat

Answers:




Read the poem out loud. Baby spiders hatch from eggs. Each one has eight tiny legs. A spider has more eyes than you. Most have eight, and you have two. A spider has two body parts. Across its web it quickly darts. From a spider's spinnerets Sticky spider's silk do jets. Spiders feel the frantic tugs,

Of their favourite food; it's bugs!

Janet Bruno





















	D
- C	IJ



l can	<u>U</u>	(3)
tell a story		
read different texts		
answer specific questions		
talk about how I learn		
write words in my dictionary		
write words in dictionaries		
write sentences in the past tense		
use link words		
write a heading		
write a paragraph expressing an opinion		
put sentences into alphabetical order		
write and illustrate paragraphs to complete a story		
use nouns that only have plurals		
use adjectives of comparison		
discuss information with my group		
identify the author, title, illustrator, publisher		
determine genre		
identify differences between fiction and non-fiction		
write a paragraph using conjunctions 'and' and 'but'		
write a review of a book using a frame		
make questions using question words		
complete a table		
complete a story verbally		
identify meanings of phrases		
identify and use collocations		
use phrases in sentences		
use countable and uncountable nouns		
read a poem		
talk about a picture		
write descriptive sentences and paragraphs		
identify nouns and adjectives		
write a story using a story planner		
unscramble words to form names of books		
discuss the weather		
listen to a weather forecast		
identify antonyms		
rewrite sentences using the correct verb		
complete sentences using the appropriate preposition		
write a weather report		
use weather symbols		
complete a table		

Fact and fiction

Theme 4: Other kinds of writing

Some humorous writing 112

Discusses why one would keep a diary or a journal.

Reads an extract from a diary.

Answers questions about the diary entry.

Discusses the effectiveness of the heading. Matches words with their meanings.

Completes sentences using **must** and **have** to.

54 More about the Wimpy Kid 114

Makes a storyboard.
Identifies past and present tense verbs.
Reads a poem and acts it out.

55 Choosing a leader 116

Talks about a picture.

Discusses the election of a class leader and the qualities a class leader should have.

Reads a story.

Answers questions about the story. Identifies lesson learnt.

Gives an opinion.

More about leadership 118

Matches words with their meanings. Writes words in their dictionaries.

Makes a mind map.

Writes notes and completes a story using a frame.

Weeks 7 - 8 Procedural and instructional texts

57 Going from place to place 120

Gives and gets directions.

Reads information to give directions.

Uses a compass to give directions.

Changes statements into questions using question words.

More about Bheki 122

Reads a map.

Uses direction words north, south, east and west.

Writes information using a frame.

Term 2: Weeks 5 – 8

59 Let's make porcupines 124

Talks about a recipe and tells group how to make it.

Reads a recipe.

Follows instructions and makes a drawing to reinforce instructions.

Gives an opinion.

Identifies adverbs of place and degree.

Rewrites using adverbs appropriately.

60 Making something tasty 126

Writes a recipe under headings. Orders information.

Uses link words.

Rewrites a recipe in correct order. Uses conjunctions.

61 Exam butterflies 128

Discusses importance of instructions on an exam paper.

Reads instructions on an exam paper.

Answers specific questions.

Uses the 'ge', 'gy' and 'gi' sounds.

Makes sentences with words having specific sounds.

Rewrites sentences using punctuation marks.

62 Communicating with others

Reads notes.

Reads instructions based on notes.

Writes notes for a set of instructions.

Write instructions.

Follows instructions to write an e-mail. Reads instructions and sends an sms.

63 Following instructions 132

Talks about road signs.

Reads a map and completes instructions. Uses past, imperative and future tenses. Follows instructions to make a pattern.

64 My own instructions

Follows verbal instructions.

Writes instructions using a frame for making something.

Uses key imperative verbs.

103

134



49 Me and others

c

Talks about a picture relating to the story.

Considers and discusses relationships with

Reads a story.

Answers specific questions based on the text. Identifies an appropriate heading for the

Expresses an opinion about the story.

Answers questions using question words.

Matches words with their meanings.

50 Things I wish for

106

Writes sentences in the past tense about the story using link words.

Writes a paragraph.

Breaks up words into syllables.

Writes two paragraphs to complete a story and illustrates the paragraphs.

Identifies adjectives.

Uses adjectives in sentences.

51 You can fly

108

110

Discusses a folktale with their group. Talks about an important event in their lives. Reads a folktale.

Answers questions about the folktale.

Gives an opinion about the folktale.

Identifies what we can learn from the folktale.

Matches words with their meanings.

Writes words in their dictionaries.

Identifies verbs in sentences.

Uses verbs in sentences of their own.

52 More about the eagle

Uses comparisons.

Labels a diagram.

sentences.

Completes sentences using 'if ... then.'
Understands how to use conditional

Uses descriptive adjectives.


Writes paragraphs using descriptive adjectives.





Look at the pictures and talk about what you see.





- Why do you think the girl is standing alone?
- Do you think she is happy or sad?
- Why do you think children are sometimes cruel to other children?
- What advice would you give her?
- What occasion do you think the boy is celebrating?
- Is he happy? How do you know?
- Do you think people like him? Why do you say so?



Bheki's parents had just moved to Thohoyandou from Johannesburg. They had been waiting for a long time to get away from the **pollution**, noise, traffic and fast - paced life. They thought Bheki, being only six years old would **adjust** with ease to life in a small town. But Bheki was far from pleased. He didn't like the children in his school from the first day. His friends in Johannesburg had been so smart. Here everybody wore unsmart clothes, spoke Venda and brought pap to school. He decided that he wasn't going to like this place at all.

Bheki looked so **unapproachable** that no child dared to come and talk to him. As a result even after a week in the new school, he had no friends. Bheki was not used to games. He couldn't run as fast as the others in his class. He did not know how to ride a bicycle. His brother, Daniel, could even ride an adult cycle. All this made Bheki hate the place even more.

Bheki had made himself quite unpopular with his behaviour. The other children in his class had a good time laughing at him. Some children were jealous of his expensive things and would **insult** him because he wouldn't share anything.

Bheki was quite miserable. He wanted to teach them all a lesson. One evening at home, he was crying and talking to himself. "I wish I was smarter than everybody else in my class. I wish I could recite any poem in the world and count up to a thousand without stopping. I wish I could run faster than everybody else. I wish I could ride a bicycle. I wish...," he said wringing his hands in **despair**.









Read the questions a down your answers.	nd then write	·	N E W
Let's write		•	K
Where did Bheki's parents move to?	,	•	
In what province is Thohoyandou?			_
Was Bheki happy in Thohoyandou?	Say why.		
What grade do you think Bheki was	in? Say why		
What grade do you think brieki was	iii: Jay Wily.		
Miles distribute the solutions in his solution	Lister Diversity		
Why didn't the children in his school	oi like Bheki?		
Bheki made five wishes. He wanted to	make another two. What two v	vishes do you think he wanted to r	nake?
1)
2			
What do you think Bheki should do	at school?		
Bheki should			
What do you think the best title for	the passage is? Say why.		
		(A4	
Things I wish for The to	own and the country	(My miserable life)	
	pollution	misery	
Let's write	adjust	unfriendly	-
Match the words in the first	unapproachable	say nasty things	Teacher: Sign:
column with their meanings in	insult	Fit in litter that makes the	
the second column. We have done one for you. Write the	despair	environment dirty	Date:
words in bold in your dictionary.		\	HOE
			105

•

(



Write 3 sentences about Bheki. Start the sentences with these words. Write the sentences in the past tense.



First, when I was five,

Then, when I was six,

At the beginning, I was

I then made

Finally, I wished



Bheki wished for many things. He wished he could ride a bike, was very smart, could recite any poem in the world, could count up to a thousand without stopping and could run faster than everybody else.

However, he wanted more than this. What do you think he really wanted? Write a paragraph saying what you think Bheki really wanted more than anything else.



Break up these words into syllables or parts. Indicate the syllables by drawing a line between each syllable.

Example: some/time. unapproachable

miserable

province

pollution











Complete the story. What do you think happened to Bheki? Write the outlines for two paragraphs in the left-hand blocks. In the right-hand blocks draw pictures to illustrate the outlines.



N. Company of the com	
	=
	140
	l I
	l l
	I I
	I T
	•



Underline the adjectives in these sentences.

Bheki had an old, wooden cupboard in his bedroom.

His mother arranged flowers in a glass vase.

Bheki has a young mother and father.


Thohoyandou has a hot summer and a cool winter.

Bheki is six.



Use these words as adjectives in sentences of your own.

Adjectives are describing words. They tell you more about nouns.











A folktale is a story that perhaps your granny told you and was told to her by her granny. Do you know any stories that your mother or granny has told you? Tell your group the story.

Does the story teach you a lesson? What lesson does it teach you? Have you ever felt that you weren't able to do something but, when someone encouraged you, you found that you could do it? Tell your group what happened.



A certain man went through a forest looking for any interesting bird that he could find. He caught a young eagle, brought it home and put it among his fowls and ducks and turkey, and gave it chicken food to eat even though it was an eagle, the king of the birds.

Five years later, a **biologist** came to see him, and after passing though his garden, said: 'That bird is an eagle, not a chicken.'

'Yes,' said its owner, 'but I have trained it to be a chicken. It is no longer an eagle; it is a chicken even though it measures four and a half metres from wingtip to wingtip.

'No,' said the biologist, it is an eagle still: it has the heart of an eagle and I will make it fly high up in the sky.'

'That's impossible,' said the owner, 'it is a chicken and it will never fly.'

They agreed to test it. The biologist picked up the eagle, held it up and said, "Eagle, you are an eagle; you belong to the sky and not to the earth. Stretch your wings and fly.'

The eagle turned this way and that, and then, looking down, saw the chickens eating their food, and down it jumped.

The owner said, 'I told you it was a chicken.'

'I still disagree,' said the biologist, it is an eagle. Give it another chance tomorrow.'

The next morning he rose early and took the eagle away from the city to the foot of a high mountain. He picked up the eagle and said, 'You are an eagle; you belong to the sky and not to this earth. Stretch your wings and fly.'

The eagle looked around and trembled as if new life were flowing into it. It stretched its wings and flapped them a few times. Suddenly with a screech of an eagle, it lifted itself into the air.

At first it was **clumsy**, and it **wobbled** as it flew. But soon it became more graceful and confident. It flew higher and higher into the sky until it was just a tiny dot in the distance. It never returned. It was an eagle, though it had been kept as a chicken.



 Look at the pictures and headings and try to predict what the text will be about. • Skim the page to see what you will read about.







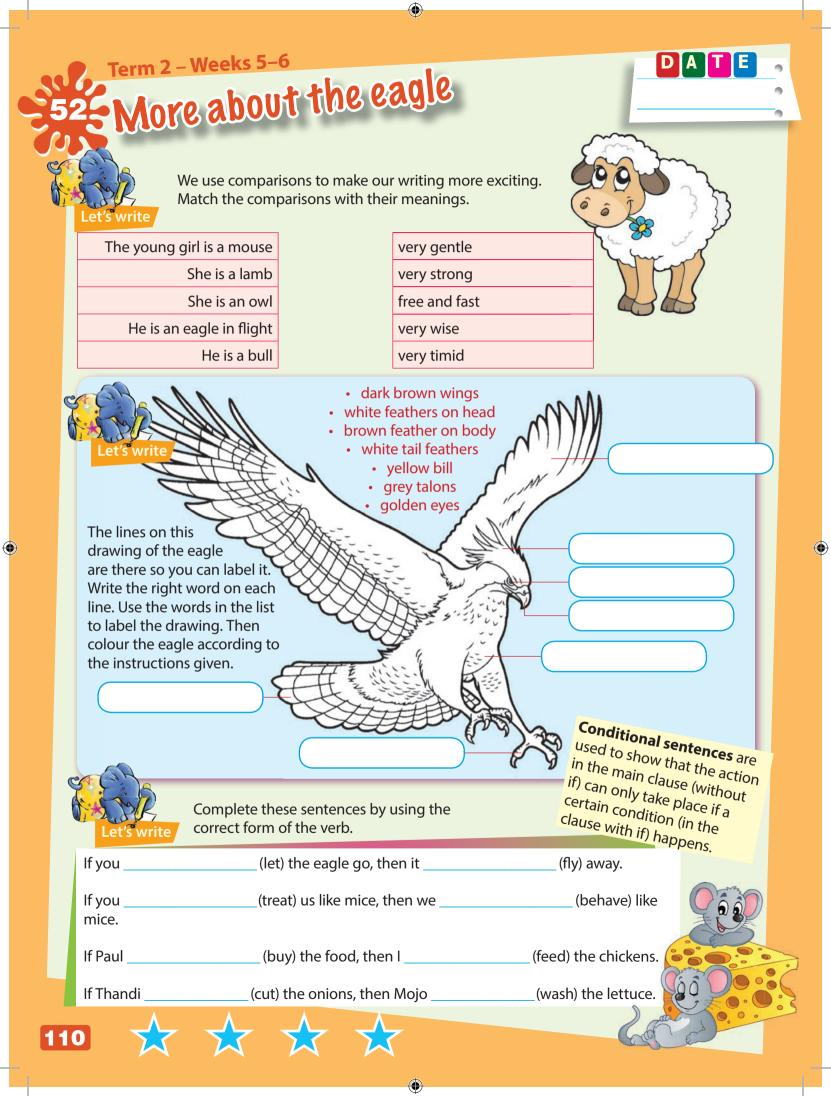


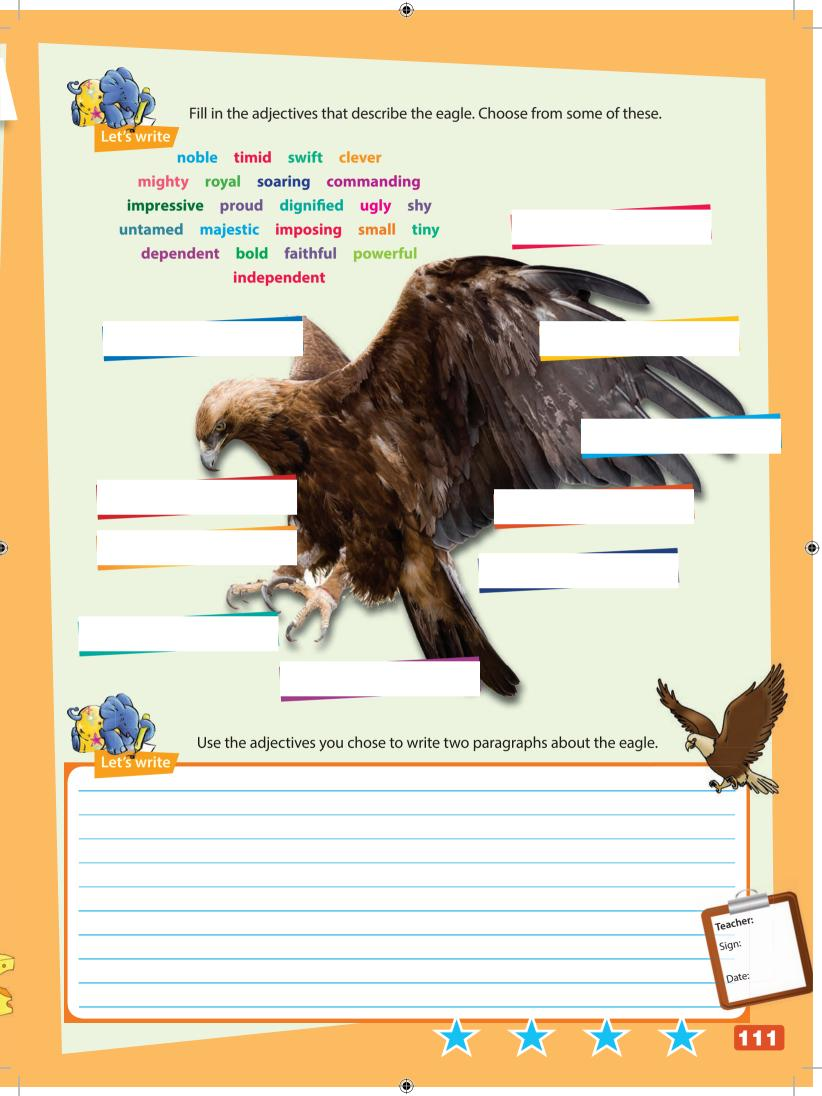






Let's write Why do you think the	e eagle behaved like a chicken?
zers write and an year ammunity	
Do you think it would have behave	d the came way if it had been older? Cay why
Do you think it would have behaved	d the same way if it had been older? Say why.
Why couldn't the eagle fly?	
How do you think the eagle felt who	en it behaved like a chicken?
How do you think it felt when it was	s set free?
Why do you think this story was tole	d?
What can we learn from the story?	
What would you have done if you h	ad coon the cools?
What would you have done if you h	ad seen the eagle:
	n the first column with their meanings in the second column.
We have done one	for you. Write the words in bold in your dictionary.
biologist	awkward
clumsy	elegant
graceful	trembled
wobbled	self- assured; poised
confident	someone who is interested in the environment
	n the sentences in the left-hand column. In the
Let's write right-hand column w	rite your own sentences using these verbs.
The eagle stretched its wings.	
It jumped here and there.	Teacher: Sign:
It trembled with excitement.	
It soared into the sky.	Date:
It flew away.	
	109





Some humorous writing



Why would someone keep a diary?

Do you keep a diary? If you do, tell your group the kinds of things you write in your diary.

Do you keep a journal? What kinds of things do you write in your journal?



Read this extract from a book called DIARY of a Wimpy Kid written by a child called Greg.

First of all, let me get something straight: This is a JOURNAL, not a diary. I know what it says on the cover, but when Mom went out to buy this thing I SPECIFICALLY told her to get one that didn't say "diary" on it. Great. All I need is for some 'silly idiot' to catch me carrying this book around and get the wrong idea.

The only reason I agreed to do this at all is because I figure later on when I'm rich and famous, I'll have better things to do than answer people's stupid questions all day long. So this book is going to come in handy.

Like I said, I'll be famous one day, but for now I'm stuck in middle school with a bunch of **morons**.

Let me just say for the record that I think middle school is the dumbest idea ever invented. You have got kids like me who haven't started growing yet mixed in with huge boys who need to shave twice a day.

And then they wonder why bullying is such a big problem in middle school. If it was up to me, grade levels would be based on height, not age. But then again, I guess that would mean kids like Chirag Gupta would still be in the first grade.

Man, I don't know what is up with girls these days. It used to be a whole lot simpler back in primary school. The deal was, if you were the fastest runner in your class, you got all the girls.

Nowadays, it's a whole lot more **complicated**. Now it's about the kind of clothes you wear or how rich you are.

Bryce Anderson is the most popular kid in our grade, so that leaves all the rest of us guys scrambling for the other spots. I think that I'm somewhere around 52nd or 53rd most popular this year. But the good news is that I'm about to move up one spot because Charlie Davies is above me, and he's getting his **braces** next week.

	8
Do you think the title of the book is an eye-catching one? Say why.	ST. C.
	Let's write
What do you think a wimp looks like? Write down at least two things.	
Where does the story take place?	









Whose idea was it that Greg should keep a diary? Why is Greg writing in his "diary"? Why does he call it a "journal", not a "diary"? Why does Greg believe middle school is the "dumbest idea ever invented"? Why did Greg think it was unfair that Bryce was now so popular with the girls in his grade? Why did girls like boys when they were younger? Now that they are older, why do girls like boys? What does Greg believe grade levels should be based on? Tick the right answer. **Test Marks** Α В Height C Weight D Age Match the words in the first column with their meanings in the second column. We have done one for you. Write the words in bold in your dictionary. Let's write appliance to straighten teeth specifically difficult scrambling pushing moron stupid person complicated definitely braces **must** is used when the speaker thinks an action is necessary: e.g. I must do my homework first. have to is used when someone else thinks the action is necessary: Complete these sentences. Use must or have to. The principal says I have to wear my school uniform. go home because it is time for supper. Teacher: In South Africa we drive on the left-hand side of the road. Sign: look after my pets. Date: The principal told us we be at school in time for assembly.





Underline the <u>past tense verbs</u> in blue. Then, rewrite the passage in the present tense.

Sarah went to London to take part in the Olympic Games. She competed in the long distance running, which was just over 15 kilometres long. She had a team of runners to help her. The goal was to win the gold medal. She did her best at all times as she was the best in the world.	




Underline the **present tense verbs** in red. Now, rewrite the passage in the past tense. Remember when you write something in the past tense, other words also change:

eg: nowadays: then

this: that next: previous

Nowadays, it's a whole lot more complicated. Now it's about the kind of clothes you wear or how rich you are. Bryce Anderson is the most popular kid in our grade, so that leaves all the rest of us guys scrambling for the other spots. I think that I'm somewhere around 52nd or 53rd most popular this year. But the good news is that I'm about to move up one spot because Charlie Davies is above me, and he's getting his braces next week.









Which person would you vote for? Say why.

Do you have a class leader?

What does the class leader do?

Is the class leader elected by the rest of the class?

If yes, what qualities do you look for when you elect a class leader?









Mpho couldn't wait to hear Ms Mathe's big **announcement**. She had a feeling that it had something to do with a class **contest**. Mpho loved contests. She didn't care what the prize was. She just liked to **compete** and more than that she liked to win.

"Okay, everyone," Ms Mathe said, "starting from today we will elect a class leader for each month. The person **elected** will help me pass out papers, **distribute** materials and write on the blackboard. He or she will also get to decide on the theme for the class project for that month."

Mpho could barely sit still. It was a context. She had to win.

Ms Mathe held up a gold star badge. "The class leader will wear this badge during school hours."

Mpho's eyes widened. A shiny, gold badge! Everyone would know she was a winner if she wore that badge.

"This is a lot of responsibility," Ms Mathe said. :So I only want students to **nominate** themselves if they truly feel they are up to the task."

Mpho was barely listening anymore. She was picturing herself wearing the gold badge. Chalk scraped on the blackboard and Mpho turned to see Ms Mathe writing down a list of names.

"Does anyone else want to be nominated class leader for this month?" asked Ms Mathe.

Mpho's hand shot up in the air. "I want to be nominated," she said.

Ms Mathe added Mpho to the list.

Mpho scanned the names. Tembi's name was on it too. Mpho looked at her best friend sitting next to her.

"Good luck," Tembi said. "I would love to choose the class theme for the month. I have such a good idea for it!"



 Look at the pictures and headings and try to predict what the text will be about. • Skim the page to see what you will read about.









Mpho suddenly felt funny. Tembi didn't just want to win; she wanted to help the class.

"Would anyone like to tell the class why they want to be this month's class leader?" Ms Mathe asked.

Mpho raised her hand. "I think everyone should vote for Tembi. She has a great idea for the class project and she always helps Ms Mathe hand out the papers. She'd make a great class leader."

Everyone nodded.

"Thanks," said Tembi. "But I thought you wanted to be the class leader."

Mpho shrugged. "There's always next month."



Read the questions and then write down the answers.

Why was Ms Mathe electing a class leader?

How o	lid the class elect the class leader?	
Why c	lid Mpho want to become the class leader?	
D		
ро уо	u think her reasons were good reasons? Say why.	
Why	lid Tembi want to become class leader?	
vviiy	ila tembi want to become class leader:	
Do yo	u think her reasons were good reasons? Say why.	
What	lesson did Mpho learn? Tick the right answer.	
Α	It is more important to win than keep your friends.	
В	Friendship is more important than winning a contest.	
C	Being class leader is a big responsibility	
D	One should always offer to do new activities.	They want
	·	
What	would you have done if you were Mpho? Say why.	
		Teacher











Sign:

Date:



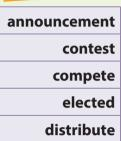
Term 2 - Weeks 5-6 More about leadership





Match the words with their meanings. Write the words in bold in your dictionary.

NOTICE



nominate

propose; name
hand out
chosen
enter
competition
message; notice

Use a mind map to help you to plan your writing. Write a rough draft. Ask a friend to edit the draft. Revise your text and make the necessary corrections.
Then write it neatly in your book.

Complete the mind map.

Duties of a class



You are going to write your own story. First write notes and then complete the frame.









(

Term 2 – Weeks 7–8

Going from place to place





Have you ever had to give someone directions?


Tell your group what happened.

Did you find it easy to give directions?

Did the person you were giving the directions to understand your instructions clearly or did she have to ask a lot of questions to make things clear?



Look at this picture, which shows where Bheki lives. Bheki's cousin, Vusi, is visiting Bheki and does not know where to go. Help him.



Read the directio	ns that Vusi must follow. Fill in the different places in the spaces provided.
Walk out the fron	t gate, turn left and enter the building on the corner that has a green roof.
Vusi is going to	school.
A.C	left inte Celler Deed and ententles first besiding a consequent fit hand side

After school, turn left into Selby Road and enter the first building on your left hand side.

Vusi

Vusi has to go to the clinic. Write down the directions he has to take.

Vusi is going to visit Bheki's teacher. Where must he go?

Tell Vusi how to get to the playground.

How does Vusi get home after going to Church?











Look at where Vusi is standing. Complete these sentences. Use the directions on the compass, like north, south, east and west. Next to the street map is a compass. The compass shows another kind of direction: instead of using words like left and right, you can use words like north and south to show direction.

Vusi is facing .	
He needs to walk if he wants to go to the playground.	
If Vusi wants to go to the post office he must go	
Write questions for these statements. Use the words in brackets.	
Bheki is going to school on Monday. (Where)	
Bheki is going to school on Monday. (When)	
Bheki has to go to the clinic for an injection. (Why)	
Vusi bought stamps at the post office. (What)	
Vusi came to visit Bheki. (Who)	
Date	e:









Term 2 - Weeks 7-8 More about Bheki





In the previous worksheet, you practised finding directions in the street where Bheki lives. Now you are going to look at a map of some of the places in South Africa.





See if you can give someone directions using words like north, south, east and west.				
If you live in N	If you live in Mthatha, which direction must you go to get to Durban?			
Which towns	are to the east of Bloemfontein?	and		
From which to	own do you have to travel west to get to all the ot	ther towns on the map?		
From Windhoek, which direction must you travel to get to Johannesburg?				
Work out wha	at direction you will have to take to get from Coles	sberg to:		
Cape Town	Mthatha	Windhoek		














Work in pairs.

Learner 1: Cover your map.

Learner 2: Give learner 1 clear directions for riding her bike from one

place to another place on the map.

Learner 1: When learner 2 has given the instructions, uncover your map,

repeat the directions and show the route on the map.

Inventing an appliance

You ask a friend to help you think of something you can invent to help you with your tasks at home. She tells you to write down a list of all the things you have to do each day like making your bed, setting the table, cleaning your room or making breakfast. She then tells you to think of the parts of the job you don't like doing and to replace those parts with interesting things.

Do what your friend has told you to do.

Example:

Task	What I find horrible	How I can make the task more interesting
Washing dishes	Scraping bits off the plates	Make a mechanical arm that does it for me
		Teacher:
		sign:
		Date:


















Let's make a porcupine sandwich.

It's not really made from porcupines so don't worry!

When you have finished your porcupine, make a drawing of it in the blank space.

What you need

3 slices of bread Margarine Peanut butter 6 raisins 20 thin carrot sticks

What you must do

- 1. Shape the slices of bread into a ball.
- 2. Roll the ball of bread in margarine.
- 3. Next, roll the ball of bread in peanut butter.
- 4. Use two of the raisins for the eyes, one raisin for the nose and three raisins for the mouth.
- 5. Stick the thin carrot sticks into the bread ball.
- 6. You have just made a porcupine sandwich!

Eat and enjoy!

My porcupine sandwich

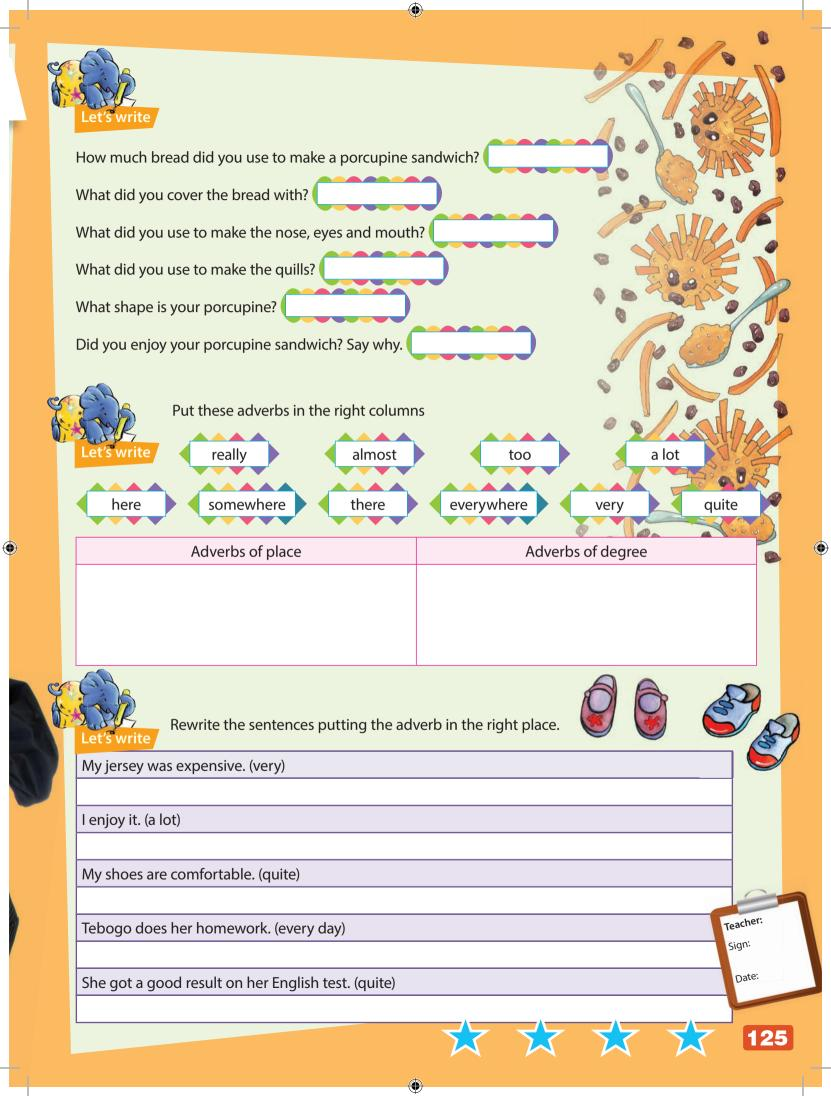












Term 2 - Weeks 7-8 DATE Write a recipe for something that you can make. Recipe for What I need



•

Tell your friend how to make porcupine sandwiches. Then write down what you have to do. Write your sentences in the correct order.

First you

Then you

Next you

Then you

Lastly, you











Delicious dates

My friend wrote down the recipe for date sweets. Look at how she wrote it down.

Date balls **Ingredients** (1) 2 cups corn flakes

 $\frac{3}{4}$ cups chilled dates

(3) $\frac{1}{2}$ cup pecan nuts

2 tablespoons honey

1 tablespoon butter

(6) 2 teaspoons orange juice

(7)icing sugar

pecan halves (8)

(9) bowl

Method

Grind 1, 2 and 3 till fine

Add 4, 5 and 6

Stir mixture in 9

Shape into 1.5 cm balls

Roll in 7

Top with 8



Underline all the verbs in blue.



•	wants to make the date balls for me but can't follow the recipe to explain to your mother what to do.	recipe. Write a paragraph, using
	Use the conjunctions to join these sentences.	You use but to combine two diffeent pieces of information

Let's write

I want to go to a film. I haven't done my homework. (but)

e.g., It's nice, but short.

You use **so that** to say that the second piece of information is the result of the first piece.

e.g. I do my homework so that I can do well at school

You use **because** to tell the reason of something.

e.g. We are staying at home because the weather is cold.

Germany is in Europe. Egypt is in Africa. (but)

I go to gym. I will get fit. (so that)

I wash my hands. There are many germs. (because)

Teacher:

Sign:

Date:

I sometimes make chicken with ginger. I love spicy food. (because)









Exam butterflies





Discuss in your group.

Have you ever written an exam?

How did you feel? Did it feel like you had butterflies in your stomach?

What do you do when you get your exam paper?

Do you think the instructions on the front page are important? Say why.



Read the instructions on this exam paper and then answer the questions.

Gauteng Department of Education

English First Additional Language: Grade 5

November 2012

Marks: 100 Time: 3 hours This question paper has 13 pages.

Instructions and Information

This question paper consists of **four** sections:

SECTION A: Comprehension (30)

SECTION B: Summary (10) SECTION C: Language (30) SECTION D: Writing (30)

Answer each section on a new page.

Leave a line after each answer.

Number your answers correctly.

Write neatly and clearly.

Pay special attention to spelling and your sentences.




s write

For what Grade is this paper?

What subject is being examined?

How many hours do the learners have to write it?

You are told there are 13 pages. Why do you think this information is included?









How many instru	uctions are there?
What days when	va to may an a sigl attention to 2
what do you nav	ve to pay special attention to?
Do you think spe	elling and grammar is important? Say why.
Let's write	You have used some words that have the 'ge', 'gy' and 'gi' sounds. Now use these words in sentences of your own. gentle generous giant gypsy gigantic
Let's write	Rewrite this paragraph using the correct punctuation marks , ! ?
'Look A sand	ndwich that looks like a porcupine
'Have you ever ea	eaten something so funny
'No but I am	n sure it's tasty
'Do you think so	I think it must be very spiky
	Teacher:
	Sign: Date:
	129

Term 2 – Weeks 7–8







Look at these notes on how to use a DVD player. Switch on – press power button – press open/close button – put in DVD – press open/close button – tune TV – press play

Writing instructions should be clear and simple to follow. It is a good idea to make rough notes before writing the instructions.

Instructions based on notes

How to use a DVD player

- 1. Press the power button on the DVD. A green light will come on.
- 2. Press the open/close button.
- 3. Place a DVD in the slot.
- 4. Press the play button.
- 5. The DVD will begin to play.



Now write a set of instructions for **setting the date and time on a digital watch**. First make notes.

Notes	6 9	Instructions
	@	
	6 9	
	@ 0	
	@	
	@	
	•	
	©	
	@	
	• •	
	@	
	6	
	@ 0	
	@	





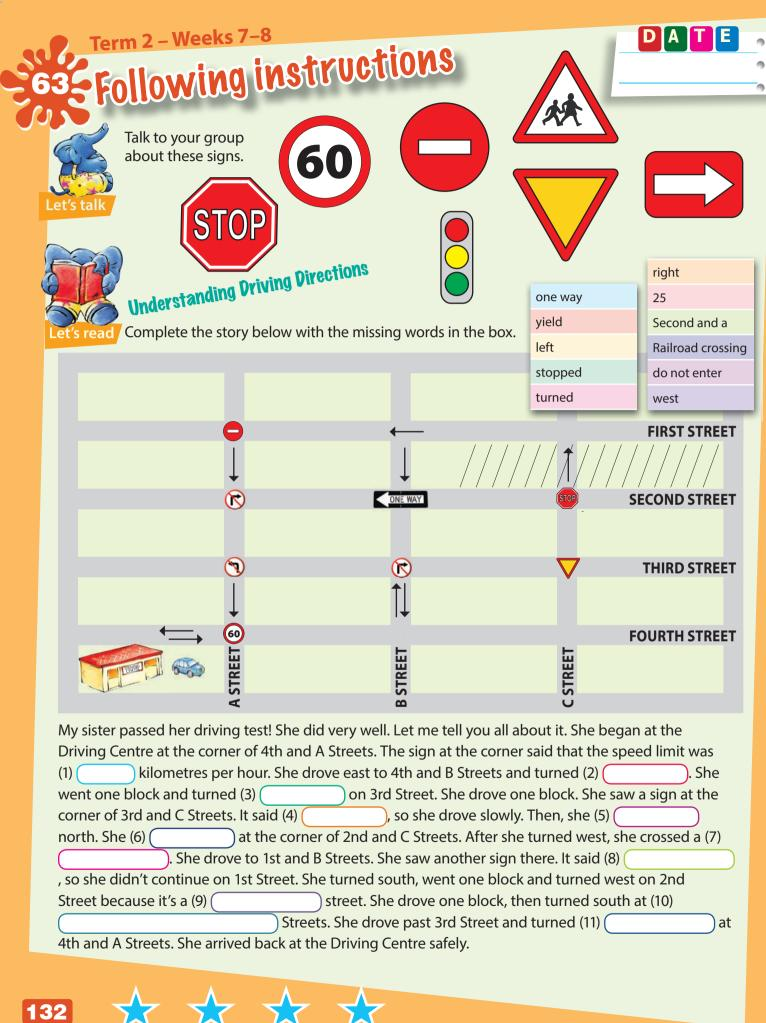






You wish to write an e-mail to your teacher asking her to help you write instructions for ludo. You copy your e-mail to your best friend. Follow these instructions and then write the e-mail.



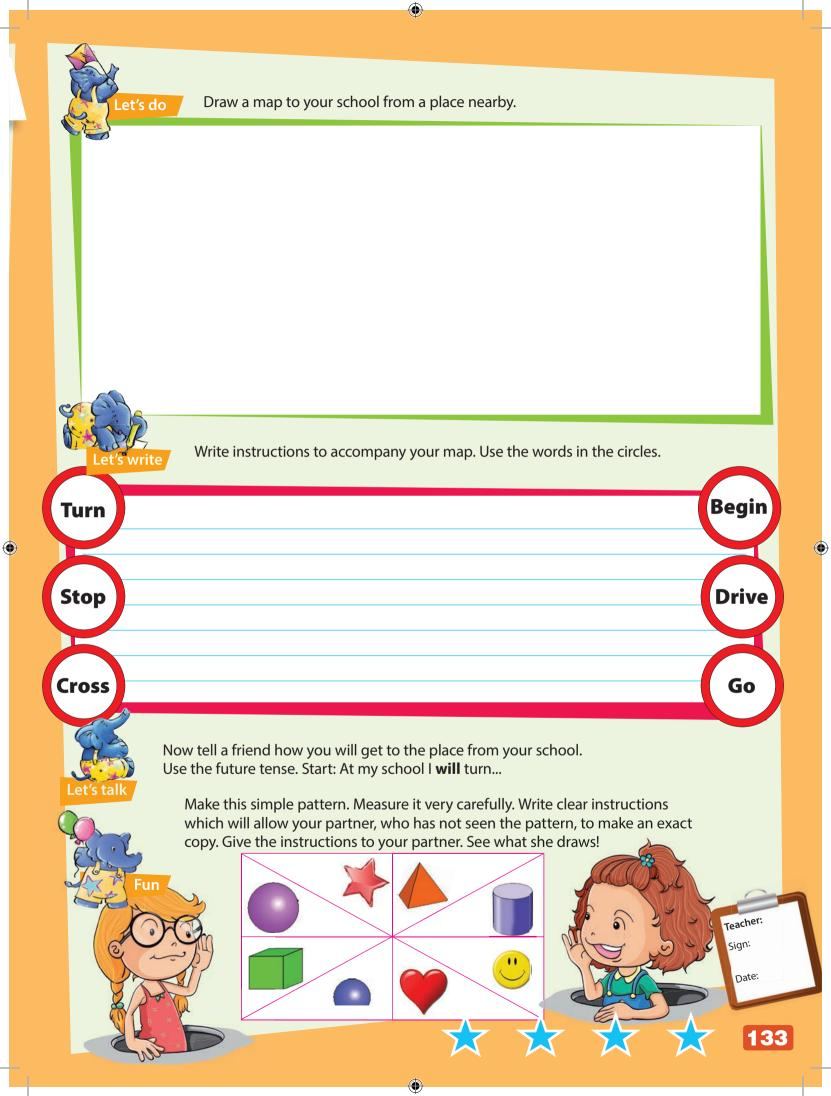












Term 2 - Week 7 - 8 My own instructions





- 1. Write your first name on the last line of the paper at the left-hand margin.
- 2. On the first line on the paper write the numbers 1 to 9. Start at the left and print the numbers. Leave a space between each number.
- 3. Circle the number 6.
- 4. Draw a star in the upper left-hand corner of the page.
- 5. Fold your paper in half the long way.
- 6. Open up your paper, then fold it the opposite way.
- 7. Use the tip of your pencil to poke a hole in the centre of the paper (the place where the two folds meet).
- 8. Draw a heart around the hole you made in your paper.
- 9. Write the first initial of your last name in the upper right-hand corner of the page.
- 10. On the last line on the page, write the word done near the right margin.



Directions:

- 1. Turn your paper so that the N on your compass is facing NORTH.
- 2. Draw symbols of the closest things around you in the classroom on the NORTH, SOUTH, EAST and WEST.
- 3. Draw symbols of the farthest things away from you in the classroom on the NORTH, SOUTH, EAST, AND WEST.
- 4. Put samples of the symbols in the key.





Use this table to write instructions for one of the following:

- A favourite recipe
- How to make a kite
- Directions to take for your 25 km school walk
- An exercise to strengthen your legs.

Remember: Instructional Verbs are imperative verbs.

Cooking		
Stir	Mix	
Add	Pour	
Whisk	Beat	
Spoon	Cook	
Bake	Fry /	
Boil		

DOII			
Exercise			
Run	Walk		
Bend	Stretch		
Relax	Move		
Turn	Jump		
Skip	Нор		

Craft		
Fold	Cut	
Score	Tear	
Turn	Draw	
Colour	Bend	
Paint	Millionie	

D	irections	
Walk	Run	
Turn	Step	
Rotate	Take	
Face	C	

Key Words

How to... ingredients You will need... first firstly last

> lastly next

then diagram

label right

left straight on continue

finally

Checklist



Have your instructions got ...

- A clear main heading
- Numbered stages
- Sub-headings
- A 'you will need' section
- Bullet points
- Useful diagrams, illustrations or photographs
- More than one instruction for each sub-heading

Writing-frame for Instructional Writing

TITLE:

AIM:

REQUIREMENTS:

What is needed?

METHOD:

What must you do?

- 1.
- 2.
- 3.
- 4.
- 5.

Were aims achieved?













Checklist



I CAN	U	
talk about a picture		
read a story		
answer specific questions based on the story		
identify and discuss effectiveness of a heading		
express an opinion about the story and identify lesson learnt		
match words with their meanings and write words in my dictionary		
write sentences in the past tense		
order and write information using a frame and link words		
write and illustrate a paragraph		
break up words into syllables		
identify and use adjectives, adverbs and verbs		
use comparisons		
label a diagram		
complete sentences using 'if then.'		
complete sentences using must and have to		
make a storyboard		
identify and use the past, present, future and imperative		
read a poem and act it out		
make a mind map		
write notes and use a frame to write a story		
give and get directions		
read information and use a compass to give directions		
change statements into questions using question words		
read a map and use direction words		
talk about, read and write a recipe		
give an opinion		
use conjunctions		
discuss, read, follow and write instructions		
identify words with specific sounds and make sentences using these words		
rewrite sentences using punctuation marks		
read and write notes		
talk about road signs		
follow verbal instructions		

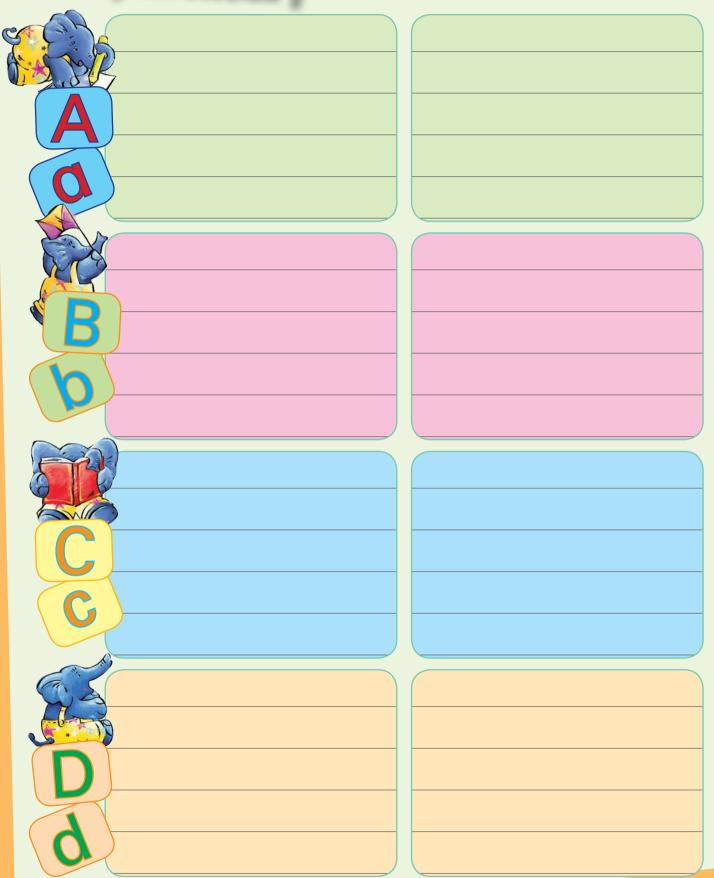








My dictionary

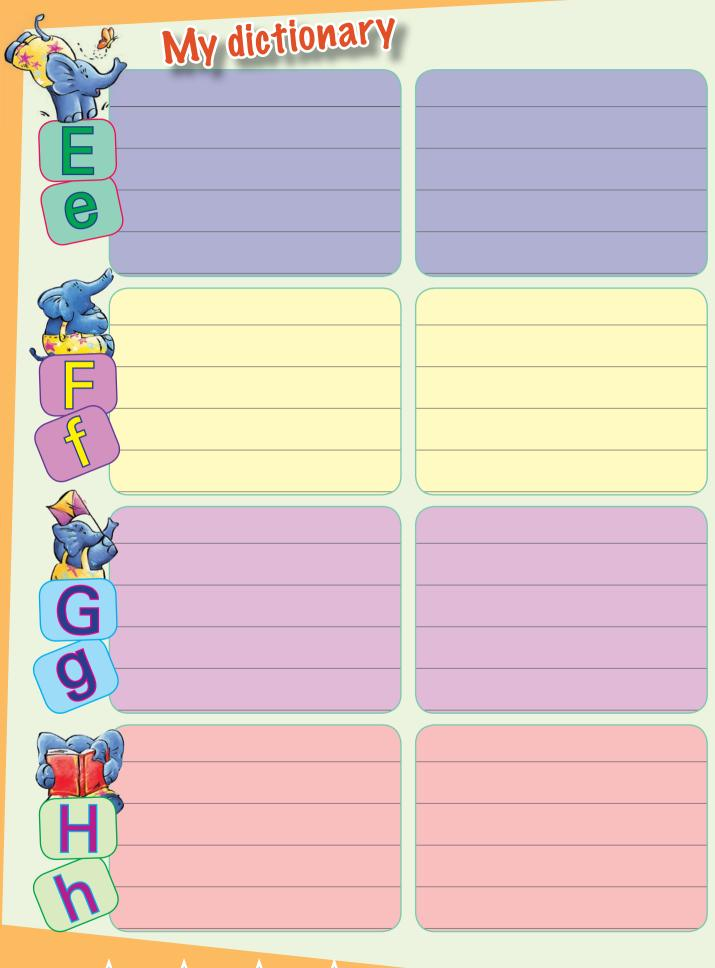














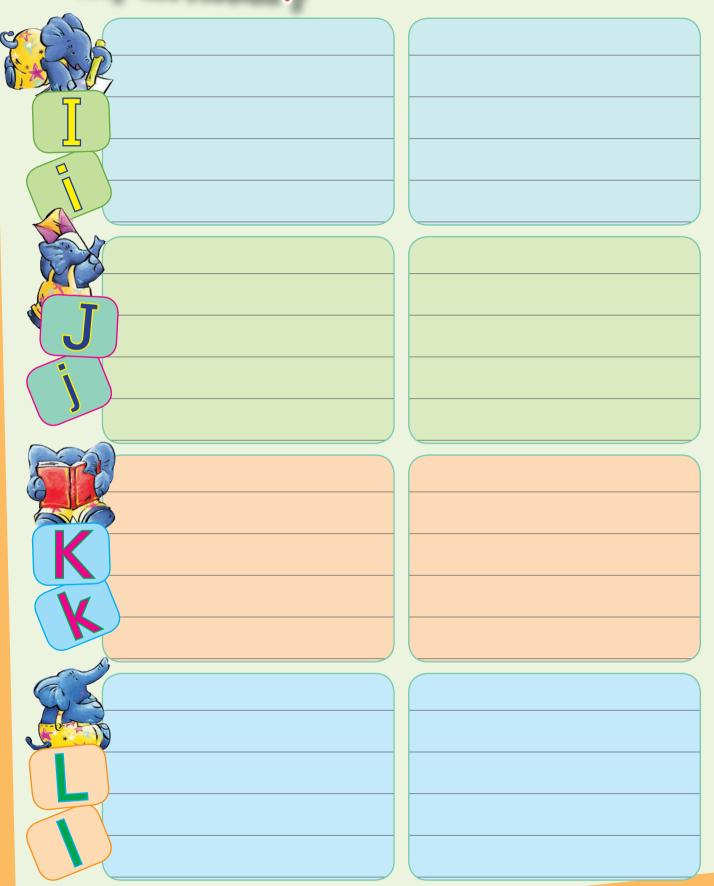








My dictionary













My dictionary



