



Choose a glass of water rather than having a sugary drink



Always carry water with



Keep a reusable water bottle with you and make sure to refill it regularly



Take a bottle of clean, safe water to school



Try selling reminders using your cellphone or notes at your desk to drink water regularly



Make il a habil to drink water with meals



Increase daily water intake when the weather is hot



Drink one to two glasses of water 30 minutes before exercising and sip extra water for the next few hours afterwards





ENGLISH HOME LANGUAGE
GRADE 4 - BOOK 2
TERMS 3 & 4
ISBN 978-1-4315-0081-9
11th Edition
THIS BOOK MAY NOT BE SOLD.

Workbooks available in this series:

- Grade R (in all official Languages);
- Literacy/Home Language Grades 1 to 6 (in all 11 official Languages);
- Mathematics Grades 1 to 3 (in all 11 official Languages);
- Mathematics Grades 4 to 9 (in Afrikaans and English);
- Life Skills Grades 1 to 3 (in all 11 official Languages); and
- Grades 1 to 6 English First Additional Language.

ENGLISH HOME LANGUAGE — Grade 4 Book

ISBN 978-1-4315-0081-9

Revised and CAPS aligned Grade Name: Class:



Book 2 Terms







Dr Reginah Mhaule, Deputy Minister of Basic Education

These workbooks have been developed for the children of South Africa under the leadership of the Minister of Basic Education, Mrs Angie Motshekga, and the Deputy Minister of Basic Education, Dr Reginah Mhaule.

The Rainbow Workbooks form part of the Department of Basic Education's range of interventions aimed at improving the performance of South African learners in the first six grades. As one of the priorities of the Government's Plan of Action, this project has been made possible by the generous funding of the National Treasury. This has enabled the Department to make these workbooks, in all the official languages, available at no cost.

We hope that teachers will find these workbooks useful in their everyday teaching and in ensuring that their learners cover the curriculum. We have taken care to guide the teacher through each of the activities by the inclusion of icons that indicate what it is that the learner should do.

We sincerely hope that children will enjoy working through the book as they grow and learn, and that you, the teacher, will share their pleasure.

We wish you and your learners every success in using these workbooks.

Published by the Department of Basic Education 222 Struben Street Pretoria South Africa

© Department of Basic Education Eleventh edition 2021

ISBN 978-1-4315-0081-9

The Department of Basic Education has made every effort to trace copyright holders but if any have been inadvertently overlooked the Department will be pleased to make the necessary arrangements at the first opportunity.

This book may not be sold

TO HELP PREVENT THE SPREAD OF CORONAVIRUS* WASH YOUR HANDS WITH SCAP REGULARLY.

Washing hands with soap and water is one of the World Health Organization (W.H.O.) recommended measures to help reduce risk of coronavirus: infection.

THE CORRECT WAY TO WASH YOUR HANDS:

















Kids!

Here's an easy way to

remember when to wash

with soap!

WASH YOUR HANDS ON THESE OCCASIONS:

- Before breakfast.
- 2 Before lunch.
- 3 Before dinner.
- 4 After using the loo.
- After coughing and sneezing.
- 6 When caring for the sick.
- When hands are visibly dirty.
- After handling animals or animal waste.
- And keep your whole body clean by bathing every day
- After touching surfaces that many people have touched.

KNOW THE SIMPLE GUIDE THAT 'F.I.G.H.T' THE SPREAD OF CORONAVIRUS: Frequent handwashing with soap

nstant germ-kill with alcohol-based sanitiser when out of home

Go to the doctor when you have a cold, a cough or a fever

Home rest if you are feeling unwell

 $oldsymbol{\mathsf{T}}$ issues and masks to be used when you cough or sneeze








*Washing hands with soap and water or use of an alcohol-based hand sanitizer is one of the World Health Organization (W.H.O.) recommended measures to help reduce risk of coronavirus infec
Please follow additional guidelines recommended by health authorities like W.H.O. & C.D.C./local health authorities.

4-ENG HL_B2_cover.indd 2

Book

2





This book belongs to:



GUIDELINES FOR USING THIS WORKBOOK

CAPS intermediate phase for Home Language. We wish to welcome you to the intermediate phase Home Language Workbook. The Home Language level for the intermediate phase is intended to develop learners' language proficiency in the communication skills required in social situations, and to develop their cognitive academic skills essential for learning across the curriculum. We hope that you will find this Workbook useful in assisting your learners to develop these competences.

The Workbook is organised according to the two-week cycles of the CAPS. You will find the overview of what will be covered in each of the two week cycles on pages 1, 35, 69 and 103 of this Workbook. Each 2-week cycle is packaged to include the following four language skills:



Listening and Speaking (Oral) – 2 hours per 2-week cycle

Learners need frequent opportunities to develop their Listening and Speaking skills to enable them to collect information, solve problems and express ideas and opinions. The Workbook contains a number of speaking and listening activities which you can extend upon to ensure that learners have regular opportunities for oral practise.

Use the Workbook together with your other

resources. Consult the

WORKBOOK (

TRAINING MANUAL

Manual.



Reading and Viewing – 5 hours per 2-week cycle

The CAPS require learners to read and view specific texts and genres in each 2-week cycle. This includes reading: short stories, folklore, personal recounts, letters, e-mails, diary entries, drama, newspaper articles, magazine articles, radio interviews, poetry, persuasive texts, advertisements, instructions, directions and procedures. In addition, the CAPS require learners to read information text with visuals: maps, charts, tables, diagrams, mind maps, weather charts, posters, notices, pictures and graphs. You will find a good selection of these types of texts in the Workbook.

The CAPS specify a process for reading comprising of pre-reading, reading and post reading stages. You will find a useful graphic explanation of the 'reading process' in the inner front cover of this book.



Writing and Presenting – 4 hours per 2-week cycle

The CAPS require learners to have frequent opportunities to practise writing across a range of contexts. The Workbook provides a number of writing frames and organisers to scaffold learners' presentations of written, visual and multi-media texts. You will find a graphic explanation of the 'reading process' in the back inner cover of the Workbook.



Language Structures and Conventions – 1 hour per 2-week cycle

The CAPS provide a list of Language Structures and Conventions (items) that should be covered in each grade. The Workbook includes specific For further guidance exercises for each of the 2-week cycles. Usually these activities please consult the include a 'note' explaining the language convention. WorkbookTraining

A new pet for Mary Ann



Look at the pictures and tell your friend what you think this story will be about.

Who do you think are the main characters in this story? How old do they look?





Read the story and then answer the questions that follow.


Before you read Look at the pictures and heading/s and try to predict what the text will be about. Skim the page to see what you will read about. While you read Compare your predictions with what you read. If you don't understand a section read it again slowly. Read it aloud.

Choosing a pet

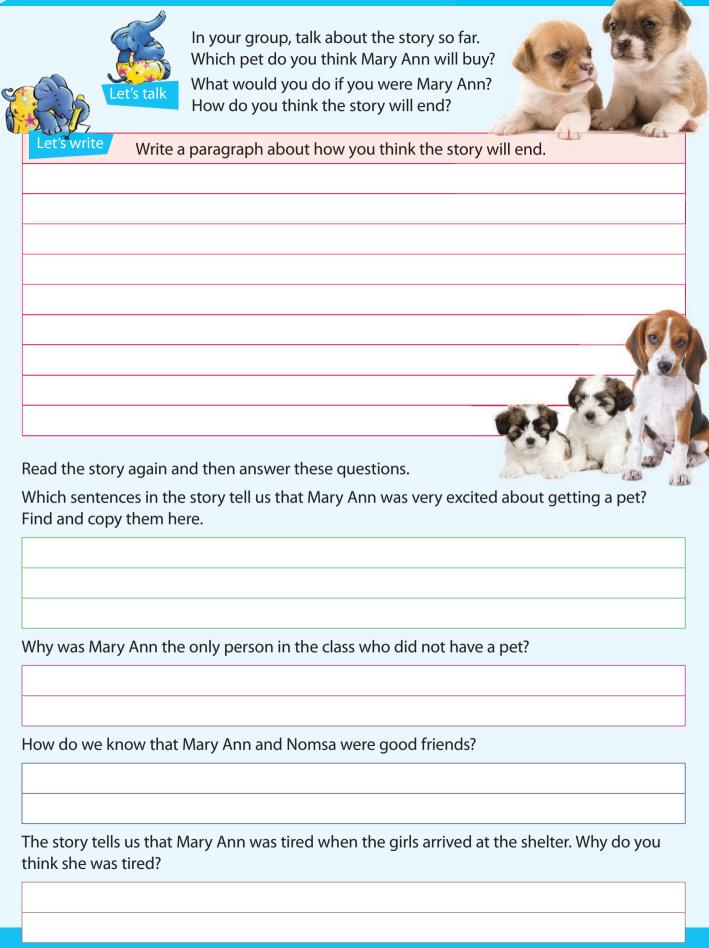
The moon was bright. It was just after midnight on Friday night and Mary Ann lay awake in her bed. She was thinking about the little puppy she was going to buy when she and Nomsa went to the animal shelter in the morning. Mary Ann was the only girl in the class who did not have a pet because she had always lived in a flat. When her family moved into a house, Mary Ann started saving her pocket money to buy a puppy. She now had R25 to pay for a puppy.

At last it was morning and Mary Ann jumped out of bed. She washed and dressed and then waited **impatiently** for her friend, Nomsa, who was coming to visit. Nomsa had promised that she would go to the animal shelter with Mary Ann to help choose a pet.

Eventually Nomsa's bus arrived. She jumped off, ran quickly through Mary Ann's gate, and greeted Mary Ann's family cheerfully. The two girls began to walk



Thinking about the story





What did the manager tell the girls about the availability of each of the six puppies? Which of the dogs were for sale and which were not? (Look at the colours of their collars.)

This puppy had already been sold.



Imagine you are Mary Ann. Write a diary entry describing how you could not sleep the night before, and how you felt about having to make a decision about which pet to choose.

	Dear Diary	Date:
4		
	3	
	*	
4	=	
0	3	
-	=	
4	-	
2	=	
0	=	
0	7	
6		

Choosing a pet



Now read the end of the story and compare it with the ending you wrote.

The new pet

Mary Ann stroked the little pup in the purple collar. He pricked up his ears, wagged his tail and stared at Mary Ann with his appealing brown eyes. Mary Ann looked around at the other animals in the shop. She looked at the six pups lying in the basket.

Then she bent down and carefully picked up the puppy with the purple collar and held him tightly against her chest. She could feel his heart beating. He sniffed her, snuggled into her neck and wagged his tail. She stroked him gently, and then turned to the manager.

> or run," she said. She pulled up the leg of her jeans to show the manager the orthopaedic callipers on her leg. "I was also born with a disabled leg," she said. "I also struggle to run and I can't play ball. But I have my family and many friends who love me, and that

means so much."

"I think he is adorable," she said.

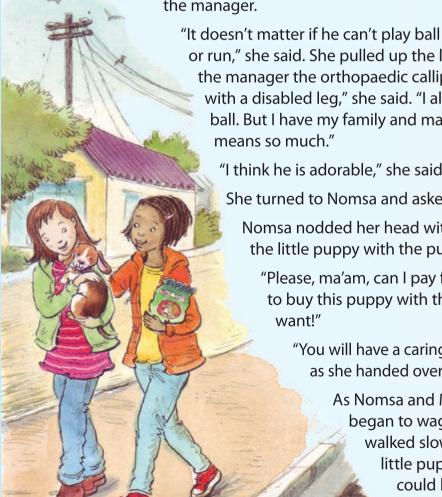
She turned to Nomsa and asked, "What do you think, Nomsa?"

Nomsa nodded her head with approval and lovingly stroked the little puppy with the purple collar.

"Please, ma'am, can I pay for him?" Mary Ann asked. "I want to buy this puppy with the purple collar. This is the puppy I want!"

"You will have a caring home, little puppy," she whispered as she handed over the money to the manager.

> As Nomsa and Mary Ann left the shop, the puppy began to wag his tail furiously. The two girls walked slowly down the road carrying the little puppy with the purple collar. You could hear them chatting happily as they took the new arrival into the house.





Examples:

Nomsa <u>walks</u> slowly.

The girl sings loudly.

The adverbs in blue tell us about the verbs. They tell us how Nomsa walks and how the girl sings.



impatiently

Look back at the story and look at the **adverbs** highlighted in red in the first part of the story in worksheet 65. Underline the action each adverb describes. Now use five of the adverbs to make sentences of your own.

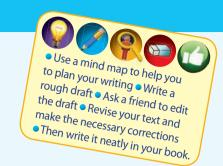
quickly				
cheerfully				
eagerly				
loudly				
carefully				
softly				
excitedly				
Look back at the part of the story in this worksheet (67). Underline all the adverbs ending in – ly . Then circle the actions they describe. Lastly, use five of the adverbs you underlined to write sentences of your own.				

68

Keeping a diary



Imagine that you are Mary Ann. Plan to write a diary entry describing what happened to you when you went to the animal shelter. Use the following mind map to help you to plan your entry. Remember to write your diary entry in the past tense.





1

What happened last night

Last night I could not sleep because ...



Eventually my friend Nomsa arrived and we walked to the animal shelter.



A new pet for Mary Ann

Deciding which pet to choose

I decided to buy the little dog in the purple collar and then ...

Going back

I knew I had made the right decision ...



Now use your mind map to write the diary entry. Write the diary entry in rough and ask a friend to check it for you. Then make the corrections and write the diary entry neatly in the space on the opposite page.



Write the diary entry neatly in the space provided.

Dear Diary	Date:




Your friend has lost a dog. Design a LOST DOG poster giving details about the dog and how to contact the owner.

Draw a picture of the dog. Use bright colours to attract attention.



Compare your poster with that of your friend's. Assess each other's posters using the following checklist.

Does the poster have: JUST Checking		
a picture of the dog?		
a large heading to attract attention?		
the relevant information for contacting the owner?		
a clear description of the dog?		
information about when and where the dog went missing?		
the name of the dog?	_	



Most adverbs that tell us about the manner of an action end in -ly. There are some examples in this table.

bright ly	sad ly	kind ly
slowly	proud ly	quick ly
quiet ly	loud <mark>ly</mark>	gent <mark>ly</mark>



Look carefully at the suffixes (the letters at the end) of the words in the next table. Notice that the -ly sounds the same with all the words, but the words in the second table have a double I before the y.

beautifull y	really	accidentally
carefully	skilfully	finally
naturally	totally	wishfully



Why do you think the words in the second table have a **double I** in the suffix? Did you see that without the suffix they all end in **I**?



Now use four adverbs from each table to make sentences (eight sentences altogether).

Complex sentences



Complex sentences have more than one verb. Underline the verbs in each of these simple sentences. Then join each pair of sentences to form a complex sentence, using the words in brackets.

	The girl walked slowly.		She hurt her leg.	(because)	
	The girl walked slowly beco	iuse she hi	urt her leg.		
	She could not sleep.		She read a book.	(so)	
	The dog wagged its tail.		It was watching the cat.	(because)	
\(\)	We baked a cake.		We ate the cake.	(and then)	
	I like apples.		I bought two apples.	(and so)	
	Now divide each of these complex sentences into two simple sentences.				
	The b	ooy <u>limped</u>	because he <u>hurt</u> his leg.		
The boy limped. The boy hurt h					
	Yvonne ate	five cakes b	pecause she was a greedy girl.		
	The d	og barked k	pecause it heard a noise.		
	I help my mother cook and then I set the table.				



In this next activity we look at how phrasal verbs are used to replace

		ok at the words below te it in the space provid				
Every morning I (stop	sleeping) wake up	at six o'clock.				
wake up	stand up	wake off				
You must (stop being swill miss the bus.	so slow)	or you				
make quick	hurry up	walk	A8 123			
When we reached the	bus stop we (climbed	down from)	6			
	the bus.					
got off	went off	went down				
Now fill in the correct	phrasal verbs in these	e sentences.	turn down			
look after sit down put on tune in						
switched on	turn on	get up	turn off			
I went into the room a	and	the light.	take off			
I don't like to	e	arly in the morning.				
She told me to		my seat belt each time	I get into the car.			
My mother told Jabu	to	the music bec	cause it was too loud.			
I could not	to t	he radio programme so	I missed it.			
I had to	my ba	by sister while our moth	ner was away.			
My teacher told us to		and be quiet.				
When I get home I		my school uniform				
Please	the tap	so you don't waste wat	er.			

1 Read a diary



Read these diary entries and then answer the questions that follow. Underline all the words that are spelled incorrectly.

The following diary entries are taken from the Diary of a Wimpy Kid by Jeff Kinney. These diary entries are written by Greg Heffley, who is a school boy in an American middle school. Middle school roughly equates to Grades 4 — 7 in the South African school system. Some of the words he uses are typical American words which we explain below.

Today is the first day of school, and right

now we're just waiting around for the teacher to hurry up and finish the

seating chart. So I figured I might as well write in this book to pass the time.

By the way, let me give you some good advice. On the first day of school, you've got to be real careful where you sit. You walk into the classroom and just plunk your stuff down on any old desk and the next thing you know the teacher is saying —

I HOPE YOU ALL LIKE
WHERE YOU'RE SITTING,
BECAUSE THESE ARE
YOUR PERMANENT SEATS.



So in this class, I got stuck with Chris Hosey in front of me and Lionel James behind me. Jason Brill came in late and almost sat to my right, but luckily I stopped that from happening at the last second.



Tuesday

I don't know if I mentioned this before, but I am SUPER good at video games. I'll bet I could beat anyone in my grade head-to-head.


Unfortunately, Dad does not exactly appreciate my skills. He's always getting on me about going out and doing something "active".

So tonight after dinner when Dad started hassling me about going outside, I tried to explain how with video games, you can play sports like football and soccer, an you don't even get all hot and sweaty.



But as usual, Dad didn't see my logic.

Dad is a pretty smart guy in general but when it comes to common sense, sometimes I wonder about him.




I'm sure Dad would dismantle my game system if he could figure out how to do it. but luckily, the people who make these things make them parent-proof.

Wednesday

Today in Geography we had a quiz, and I have to say, I've been looking forward to this one for a long time.

The quiz was on state capitals, and I sit in the back of the room, right next to this giant map of the United States. All the capitals are written in big red print, so I knwe I had this on in the baa.



But right before the test got started, Patty Farrell piped up from the front of the room.



Patty told Mr Ira that he should cover up the United States map before we got started.



So thanks to Patty, I ended up flunking the quiz. And I will definitely be looking for a way to pay her back for that one.

Writing your own diary



What events are mentioned in the *Wimpy Kid* diary on the previous page?



et's write List the events he writes about in the three diary entries.

2
3

Think about each of the diary entries and then write a heading for each one.

2		
3		



Now write diary entries of your own. Think about different experiences you have had that were important, funny or sad. Fill in the date and the day, and remember to write in first person (using "I") and in the past tense. You can follow the example of Wimpy Kid and draw a picture to illustrate each diary entry.



Dear Diary	Day:	Date:	
		Illustrate your diary entry	
Dear Diary		Date:	
			þ
Illustrate your diary entry			

Date

17

Screen time

screen.

In the previous worksheets you read and wrote a story. For the next two weeks you will focus on information texts. You will read information pamphlets and you will design a pamphlet of your own.

- Before you read
- Look at the pictures and heading/s and try to predict what the text will be about.
- Skim the page to see what you will read about.

While you read

 Compare your predictions with what you read. • If you don't understand a section read it again slowly. Read it aloud.

DO YOU HAVE SQUARE EVES? Hi Kids Do you spend too much time watching TV or movies, playing with a cell phone, a Most kids spend too much time in front of the computer or video games? Are you a Of course, screen time can be educational, but couch potato? too many children spend far too much time in front of a screen. Some children spend more

• Poor school performance. Children who watch too much TV or play too many computer games often find that they do not have enough time for homework or to study for exams.

- Exposure to violence. TV programmes often show violence. Children need to know that the violence and aggression they see on the TV is wrong. It is not the correct way to solve problems.
 - Not enough time for play. Too much screen time leaves you with less time for playing.

Tront or a screen, some converts pena more time watching TV and playing games than the Why is too much screen time a problem? hours they spend in school! . Not enough sleep. The more you watch TV the more likely you are to go to bed late and The more likely you are to go to bear late and not have enough sleep. Too little sleep causes tiredness, and tired children struggle to . Obesity. The more you sit in front of a TV, the greater your risk of becoming overweight. greater your mak or becoming overweight.

Many children who sit in front of a TV for long periods develop an appetite for the junk food perious develop ari appenie iur me junktioud advertised on television. It is easy to overeat

while watching TV.



Do what is good for kids

Schoolchildren should not spend more than one or two hours a day in front of a screen. You need to set time limits so that you minimise the time you spend watching TV and playing computer or video games.

What other activities can you do?

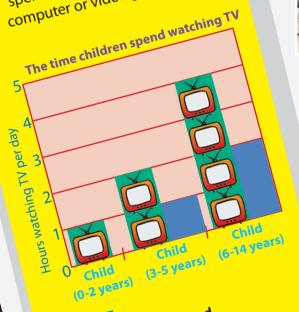
Join a sports club or join the library and read books. Play with friends or play in the park. Learn to play a musical instrument, play board games or take up another hobby.















- How much time do you spend watching TV in a day?
- What programmes do you like to watch?
- What do you like to do while watching TV?
- What kinds of screen games do you play?
- How much time do you spend playing screen games in a day?
- What is a "couch potato"?

Read the pamphlet again and then answer these questions.





Match these words with their meanings.

obesity
exposure
screen time
concentrate
minimise

think
overweight
reduce
contact
time spent looking at a screen

Who is this pamphlet written for ? Tick ✓ the correct box.

Parents

Teachers

School children

Old people

Why do you say this? Copy one sentence from the pamphlet that tells us this.

What does this pamphlet tell us? That watching TV and playing video games waste electricity That children should not spend more than 1 – 2 hours a day in front of the screen That boys prefer playing video games and girls prefer watching TV That you will develop square eyes from too much screen time

	Why does too much TV cause poor school results?		
1	Because children like to eat junk food they see advertised on TV		
2	Because children do not exercise		
3	Because TV encourages violence		
4	Because children do not have enough time for doing their homework		

Look carefully at the bar chart on page 19. What does the chart tell us about the amount of time children of different ages spend watching television? What is the recommended time?

Γ	
r	
ı	



Write down three harmful effects, mentioned in the pamphlet, caused by too much screen time.





Work with a friend and design a poster to encourage children to do other activities rather than playing video games or watching TV.



Now write a paragraph to explain your poster. Explain why children should spend less time in front of a screen and more time doing other activities.



21

Where things are

Looking at prepositions



Look at this picture story of the dog that buys a newspaper. Fill in the correct preposition in the space in each picture. You can use each preposition only once. Prepositions show you where things are in relation to each other. They come before nouns or pronouns.

across

towards

up

into

along

under

out

past

over



















Now write a sentence for each picture using each of these prepositions only once.

1 Rover is walking to the shop. He walks across the road.	
2	
3	
4	
5	
6	
7	
8	
9	

Fun with figurative language

Find out what these figures of speech are and then draw a picture to illustrate each example.

Simile

A simile compares two things using the words "like" or "as."

Last night, I slept like a log.

They are as funny as a barrel of monkeys.



Metaphor

A metaphor compares two very different things and brings them together without using "like" or "as".

He is a couch potato. He sits in front of the TV all day.

It's raining cats and dogs. We won't be able to play soccer.



Alliteration is the repetition of the first sounds of a word.

Silly **s**eals **s**wim in **s**unglasses.

Betty **b**ought some **b**itter **b**utter.



All about bullying



Read the pamphlet and then answer the questions that follow.



Before you read

- Look at the pictures and heading/s and try to predict what the text will be about.
- Skim the page to see what you will read

While you read

 Compare your predictions with what you read. • If you don't understand a section read it again slowly. Read it aloud.

Put an end to bullying

Many schoolchildren are bullied. Bullying is a problem that we need to stop in our schools. You need to be on the lookout for bullying behaviour.

What is bullying?

Bullying is aggressive behaviour among school children. Often the behaviour is repeated.

Bullying includes threatening, teasing, name calling, hurting someone and excluding someone from a group on purpose.

Where does bullying happen?

Bullying happens anywhere

- · on the way to school · at school · in the toilets
- · in the playground · on the phone or the internet · on school outings

How does it feel to be bullied?

Bullying is hurtful and children who are bullied feel unhappy, frightened and lonely.

The bullying will not stop unless you tell someone about it. If you are being bullied you need to tell a teacher or another adult who will listen to you and who will help you.

If you can't get help, call Childline on this toll free number

childline ₩ 08000 55 555

What can you do if you are being bullied?

Tell someone Tell your teacher or your mother or father or someone in your family. Ask them to help you work out what to do. If you are being bullied on the phone or the internet, keep the messages and show them to an adult.

Stay positive Try to think about positive things such as what you enjoy doing at school or what you are good at. Always remember that there are people who like you and who care about you.

Try some things yourself Tell the person who is bullying you that you don't like it. Say "I don't like that." Say it with confidence. If you feel that it is safe, you can ask the bully what the problem is and whether you will be able to



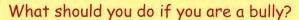
sort it out together. Never speak to the bully when you are on your own. Ask a friend to come with you.

Have you been called a bully?

It does not feel good to be called a bully.

Sometimes you don't know why you are called a bully but sometimes you do know why. If you are called a bully you need to think about what you are doing and how you can change your behaviour.

You can ask for help to change your behaviour. Talk to your parents or teachers and ask for help.



- Admit that you have been a bully and start to change your behaviour.
 Think about what made you behave in this way.
- Apologise to the person you have bullied. Saying sorry is the first step to making things better.
- Write the person a letter or send an e-mail or an SMS if he or she does not want to talk to you.
- Tell your teacher that you have been unkind and that you need help to change your behaviour.

What should you do if you know someone who is bullied?

If someone you know is being bullied, he or she needs your help.

You may not be able to stop the bullying yourself, but you can help.

Talk to your teachers about the bullying.

Help the person who is being bullied to get away and go somewhere safe. Ask him or her to join your group or game.



- What can you do in your school to prevent bullying?
- How can children be bullied on the phone or internet?
- Who can you talk to if you are being bullied?

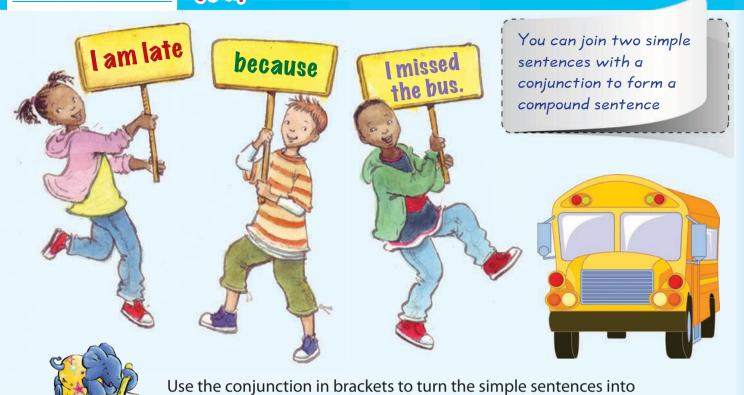
Thinking about bullying



Read the pamphlet on bullying and then answer these questions. You can tick more than one box.

Let's write Who is this pamphlet written for? Tick 🗸 the correct box(es).			
	nildren who are bullied	Children who are bullies Teachers	
Why do you say this?			
Match these words with their m	neanings.		
outings		with certainty	
internet		visits	
confidence		confess	
apologise		saying sorry	
admit		computer networks	
Name four places where bullying	ig happens.		
List three things you should do if you are being bullied. What can you do if you have tried some things yourself but you are still unable to put an end to the bullying?			
How can a person be bullied on	the phone	Design a 'STOP BULLYING' sign.	
or on the internet?			

Compound sentences



Let's write compound sentences.	
I love going to the Kruger Park.	Ann prefers going to the beach. (but)

My friend likes camping.	So does my sister. (and)

We saw rhinos in the park.	We saw elephants in the park. (and)

My mother hid the cookies.	We found them. (but)

I would like to go to the beach often.	I live too far away. (but)

I enjoy singing in the choir.	I also like playing soccer. (and)

Past and future continuous tenses

We use the past continuous tense to describe an action that was happening at a specific time in the past.

How to form it: was/were+verb+ing

I was watching TV. I was sleeping when the rain started. Last night it was raining.

We use the future continuous tense for future plans.

How to form it: am/is/are+verb+ing

We are leaving for Durban on Friday. They are going to the shop.

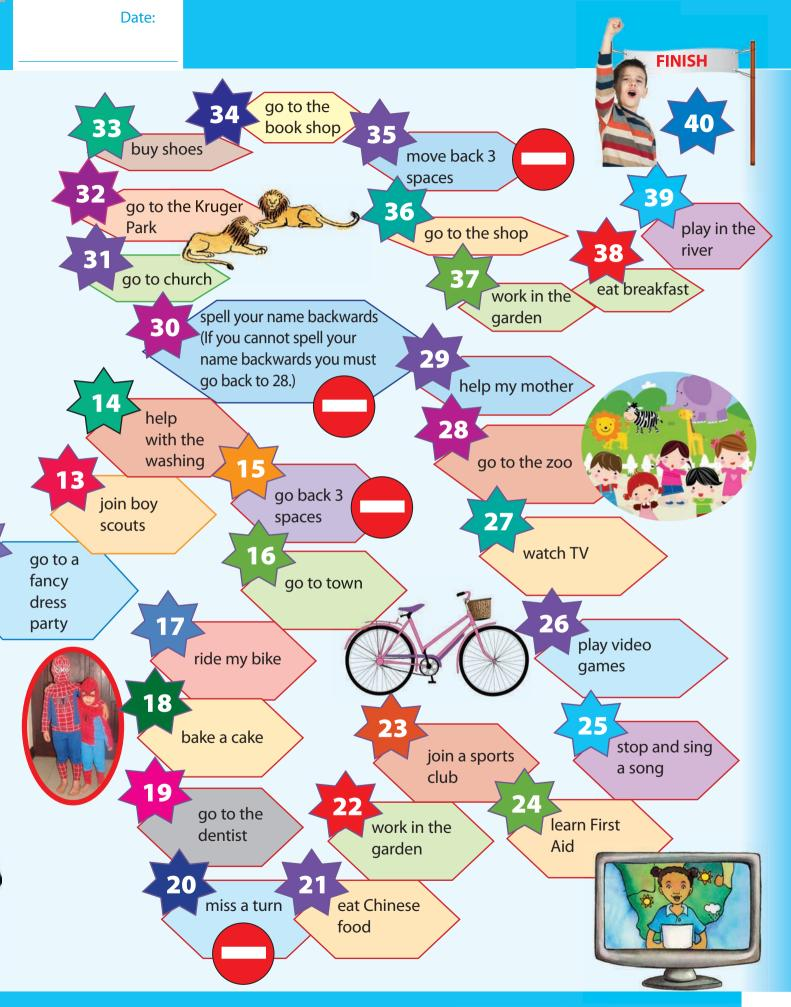
I am going to a new school next term.

Play this tense game and see how well you are able to form sentences in the past and future continuous tense.

How to play:

- Flip a coin. Heads you move forward two places. Tails you move forward one place.
- Use the words in the box you land on to form a sentence in either the past or future continuous tense.
- If you land on an even number, start your sentence with **tomorrow**, **next week**, **next month** or **later today**.
- If you land on an odd number, start your sentence with yesterday, last week, last Saturday, last year.
- The first one to finish is the winner.





Design a pamphlet



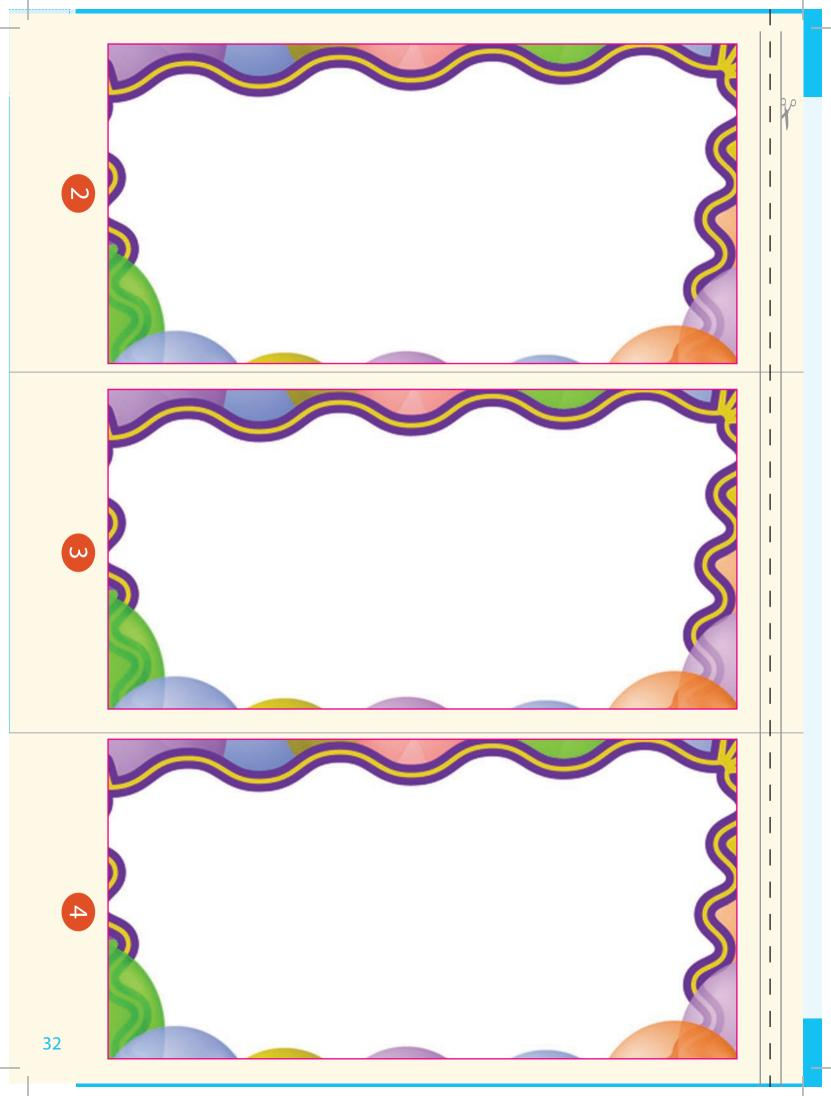
Go back to worksheets 73 and 76 and look at the design of the two pamphlets. You are now going to design your own pamphlet about bullying. Use the following planner to help you. Your front page should have a picture to attract the reader's attention. It should also have a catchy heading and a catch phrase or slogan – for example, "Let's put an end to bullying now!" Draw a picture on each page to illustrate your ideas. On the back page, remember to include the phone number for Childline.

3 Back page: Give contact information for Childline		Front page
	<u> </u>	i Tone page
6 What can you do if you are bullied?	5 How can you help someone who is bullied?	4 What can you do if you are a bully and you want to stop?



Now cut out the next page and fold the page to form a Z-card pamphlet. Use your rough plan to complete the pamphlet neatly.









et's do Ask your friends to write friendship messages in the spaces below.

Example:

To my friend Ann I will care for you whenever I can. From Mary



answers from the questionnaire.

35

Fun with poetry

In this section you will look at different kinds of poems and you will try to write a few poems yourself.



Have you ever been tongue tied?
Can you say these words very quickly?



Red lorry, yellow lorry, red lorry, yellow lorry, red lorry.

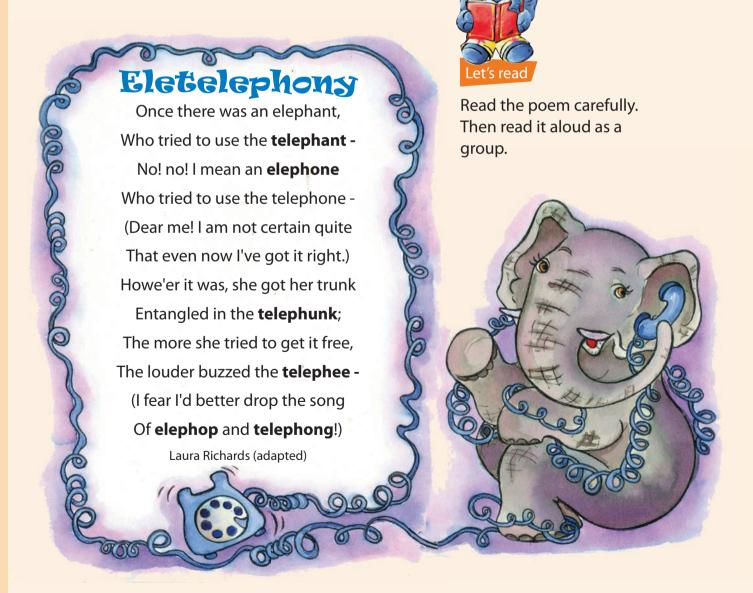


You probably ended up saying things like **red rorry**, **yellow lolly!** This is called a tongue twister.



The writer of this poem had the same problem reciting her poem. She became tongue tied when reading words like "elephant" and "telephone".

Look at the picture and the title of the poem. What do you think this poem will be about? Talk to your partner about this.





What is the poem about?

Which words did you have problems saying? Underline them.



Because the writer got tongue tied, she used a few strange words. However, they rhyme with other words in the poem. Find the words they rhyme with and write them in the spaces.

telephant	elephone	telephunk	telephee	telephong
24/1			1	

What was the elephant trying to do?

Why couldn't she do this?

Personification

When writers give animals or things human qualities we call this **personification**. In this poem the writer gives the elephant human characteristics.

Copy a sentence from the poem that shows the elephant behaving like a human.

Alliteration

Let's do

Practise saying these tongue twisters. How fast can you say them?

Fresh fried fish, fish fresh fried, fried



A tricky frisky snake with sixty super scaly stripes.

Read the information about alliteration, and then underline the repeated sounds in the tongue twisters.

If two witches were watching two watches, which witch would watch watch?

When we repeat
letters at the
beginning of
words that are
close together
in a sentence,
we call this
alliteration

TEACHER: Sign

Date

More poems for pleasure



Read the poem and then answer the questions.

Myself and the elf

I was walking in the woods one day,

Walking by myself.


I heard a noise along the way,

And there I saw an elf!

His cap was blue,
His hair was gold,
His shoes and socks were yellow.

I wish I'd see that elf again, He was a funny fellow.

Helen Moor



Where did the writer see the elf?

What made the writer notice the elf?

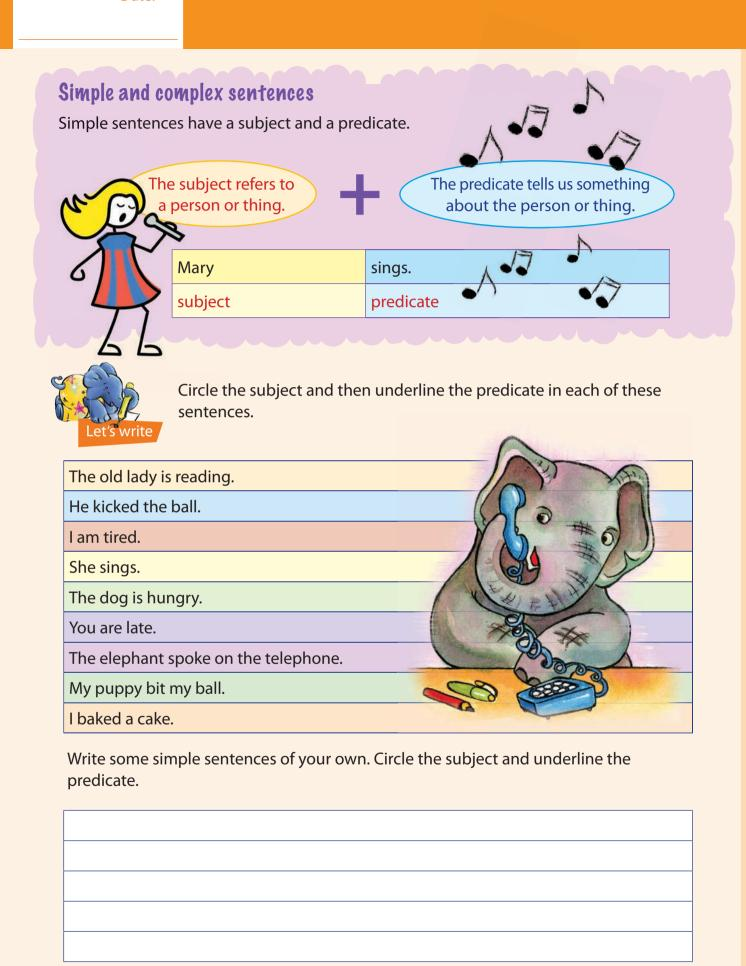
How often did the writer see the elf?

Copy the sentence that tells us that she would like to see the elf again.

Do you think this is a true story? Why do you say this?

Fill in words from the poem that rhyme with these words.

day	myself	yellow



Write your own poem

523 727 727 727	34/2:36
Fill in the missing rhyming Let's write words to complete this verse.	Timetables
right tables	Gertie Gables learned her (1).
rigit	Though it took her (2).
wrong	Every night she got them (3).
long	Next day she got them (4).
Let's write What is this poem about?	nswers 1 tables, 2 long, 3 right, 4 wrong
Why do you think she got her tables wrong	g on the following day?
Have you ever forgotten some of your wor	k, like Gertie Gables? Describe what happened.
<i>y y y y y y y y y y</i>	, providence



Plan to write a poem. Work with a partner, and think of a topic and a starting sentence. Make your verses four lines long. The second and fourth lines must be the same length, and must have the same number of syllables. Try to get the last words of lines 2 and 4 to rhyme.



Before you begin, work out the theme of the poem and brainstorm for rhyming words.

	the poem in rough on a piece of space below.	paper and then write it neatly
Title of poem		
Theme of poem		
Fill in the rhyming words for the	e second and fourth lines of eac	ch verse.
Verse 1	Verse 2	Verse 3
My poem Title		

Looking at language

Subjects and predicates

The subject of a sentence tells us about the person, place or thing.

Usually the subject is a noun or pronoun.

Look at this example.

My sister likes chocolate.

Subject

The predicate that tells us about the subject



Complete these sentences by adding predicates that tell us about these subjects.

Most children like playing.

Most animals

My friend

Soccer players

Hungry cats

Our teacher



What do these abbreviations stand for? Write them out in full.

Rd	SAPS	
cm	SABC	
phone	SPCA	
cell	Gr	



Joining sentences



Use the words in the middle column to join these sentences. Draw a line to connect the first part of each sentence in column A to the correct part in column B to form a complete sentence.

We use joining
words like but so
to join sentences
together

	Because tells us the reason		
A	because tens as the reason	B	
I was late for school		it is cold today.	
I am wearing a jersey	haaaaa	I woke up late.	
The boy was frightened	because	he teaches me how to spell.	
I like my teacher		he was being bullied.	
	But shows us the contrast		
I like watching TV	Dat shows as the contrast	I have never been to a farm.	
I have been to a big city	but	I don't like video games.	
I wanted to stop him bullying me		he forgot his socks.	
He packed his soccer boots		I was afraid of him.	
	So that tells us the purpose		
I did my homework everyday	So that tells as the purpose	I did not miss the bus.	
I woke up early		I would pass grade 4.	
I trained everyday	so that	I could leave as soon as the bell rang.	
I packed my bag		I would be selected for the team.	

Now use "because", "so that", or "but" to join these sentences.

I have been on a train	I have not been on an aeroplane.	
We can't play soccer	it is raining.	
I am studying hard	I pass my exams.	
I was late for school	my alarm did not ring.	
I like soccer	I don't like cricket.	

The animal rescue store



Read the poem aloud with expression. Then read the poem carefully more than once to make sure you understand it.

The animal rescue store

If I had a hundred Rand to spend,
Or maybe a little more,
I'd hurry as fast as my legs would go
Straight to the animal rescue store.

I wouldn't say, "How much for this or that?"
"What kind of a dog is he?"
I'd buy as many as rolled an eye,
Or wagged a tail at me!

I'd take the hound with the drooping ears
That sits by himself alone.
Cockers and Cairns and wobbly pups
For to be my very own.

I might buy a parrot all red and green,
And the monkey I saw before,
If I had a hundred Rand to spend,
Or maybe a little more.
Adapted from Rachel Field

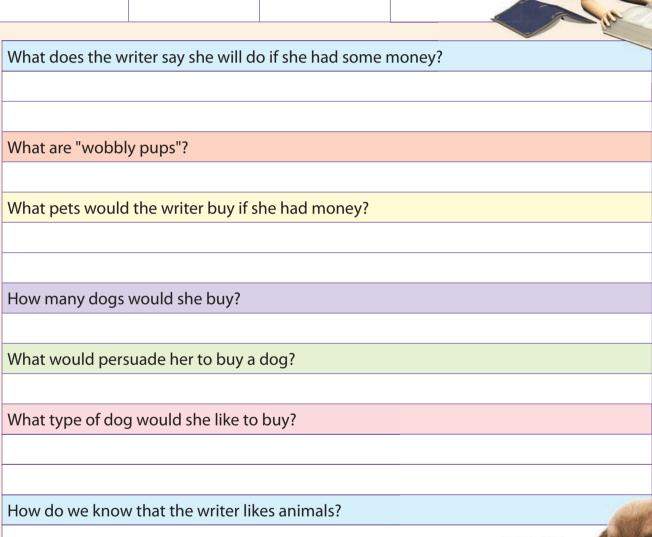


Read the poem carefully, discuss all the questions with your friend and then write the answers.



Which words rhyme? Go back to the poem and circle the words that rhyme with the words in red. Write them down here.

more	he	alone	before



What would you buy if you had some money?



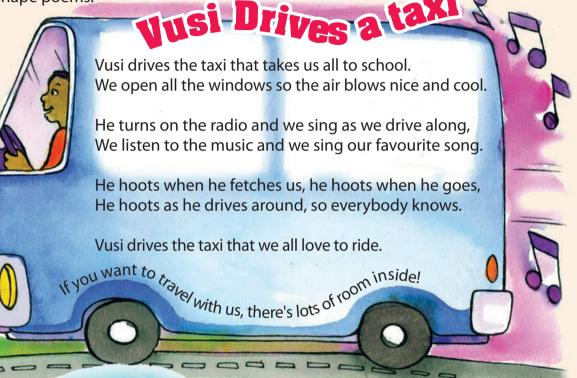
Poems from Africa




Look at the poems on this page. They are called shape poems and they are written to fit the shape of a picture. Although these shape poems rhyme, many shape poems do not rhyme. Now read the poems.

Let's write

Underline the pairs of rhyming words in the same colour in each of the shape poems.







Where is the rain?

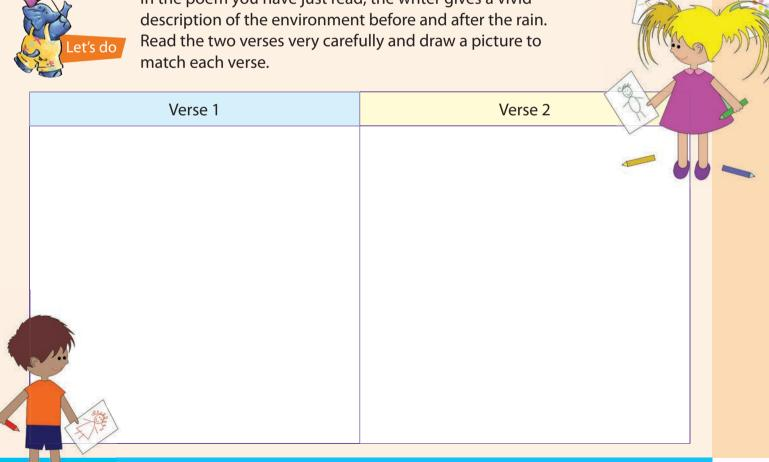
The giraffe and the elephant went for a walk. They stopped in some shade and started to talk. "I wish it would rain," said the giraffe with a sigh, "I'm tired of watching the clouds pass us by!" "Yes," said the elephant, "where is the rain? I wish I could eat fresh green leaves again. The sun is so hot and the land is so dry: When will the rain start to fall from the sky?"

Later in the day the sky turned grey, The flying ants flew out to say, "The rain is coming! We smell it in the air! And in the distance is thunder we can hear!" The giraffe and the elephant looked up at the sky And heard the black eagle shout out its cry, "The rain has come, the rivers will flow; The dry season is over; now the green grass will grow!"

Source: http://www.canteach.ca



In the poem you have just read, the writer gives a vivid




Writing a shape poem




Look at the four pictures. Plan to write some shape poems.

- What topic does each picture make you think of?
- What words will you use in your poem?
- Will your poem rhyme?

Work in pairs to plan your poems. Write them in rough first. When you are satisfied





Date

Can you remember?

Statements are sentences that tell us something. They end with a full stop•

I am in Grade 4.

Questions are sentences that ask for an answer. They end with a question mark?

When is your birthday?

Commands are sentences that give instructions. They end with a full stop•

Come here, I want to see you.

Exclamations are sentences that show strong feelings like surprise, fear or anger. They end with an exclamation mark.

Watch out! You will fall!



Rewrite each sentence, using the correct punctuation. Then say whether it is a command, question, statement or exclamation.

dont you dare say I took your book	
have you seen my jersey	
wow look how fast he runs	
are you sure you brought your soccer boots	
the bus leaves at 12 o'clock	
please stay in your seats until the bell rings	
ugh I can't believe the dog ate my lunch	

More about conjunctions

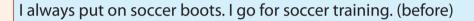
You already know that we use conjunctions to combine sentences.

and	Tells us what happened in addition
but	Shows us the contrast between the two parts of a sentence
before	Tells us what happened before an action
then	Tells us what happened afterwards
because	Tells us the reason



Combine each pair of sentences using the conjunction given in brackets.

We were tired when we reached school. We had to walk uphill. (because)



I like reading fiction stories. I don't like fairy tales. (but)

She does her homework. She goes to music lessons. (before)

He will complete Grade 7 at this school. He will go to high school. (then)





TEACHER: Sign





People and places



Look at the map and tell your partner which province has the largest and smallest populations, which are inland and which share their borders with more than three provinces.

Mbombela Gauteng **Mpumalanga** 2,3 million Mahikeng Pretoria North West

South Africa



Free State 2,8 million

×

3.5 million

Kimberley.

Limpopo

5,4 million

1

Polokwane

Pietermaritzburg Bloemfontein 1

Northern Cape 1,1 million

> **Eastern Cape** 6,6 million

> > Bisho 🏗

Cape Town

Western Cape 5,8 million

Read these descriptions and then complete the table which follows.

My name is Malebo. I live in Soshanguve in Gauteng. I am 10 years old and I am in Grade 5. I speak Sepedi at home. My hobby is reading. I belong to a book club and we meet every Saturday at the library. We tell each other what books we have read and we then exchange our books. I hope to become a librarian when I leave school.

I am Lulama and I live in Mthatha. Xhosa is my first language but I also speak Zulu. I am 11 years old and I am in Grade 6. My special talent is music. My father is a trumpeter, and he taught me to play. When I finish school, I would like to study music at university.





I am Ndivhuho. I am Venda-speaking. I live in Thohoyandou in Limpopo. I am 14 years old and I am in Grade 9 at school. I play soccer for my school and I also play soccer for the under 15 Junior Black Leopards. I hope to become a professional soccer player when I finish school.

I am Refiloe. I am 11 years old. I live in the Free State. I speak Sotho at home. I learn Sotho, English and Afrikaans at school. Most of my friends are Sotho-speaking but I have one Afrikaans-speaking friend and two English-speaking friends. Now that I am in Grade 4 we have all our classes in English. I enjoy playing chess and hockey. I want to become an engineer when I leave school.



I am Phaladi from Mahikeng in the North West province. I am 12 years old, I speak Setswana and I am in Grade 7. My friends and I belong to an environmental club. We get together on the weekends and clean up the parks and river banks. We have lots of fun doing this because we enjoy being together helping to preserve our environment. I would like to become a game ranger when I finish school.

I am Zodwa and I come from Mbombela in Mpumalanga. I am a 9-year-old Siswati speaker in Grade 5. I love animals. I have 3 dogs and 2 cats. When I leave school, I would like to become a veterinary surgeon. I help out at the SPCA every Saturday. We have a cat-care group and we look after stray animals.





I am Marieta. I live in Cape Town in the Western Cape. I am Afrikaans-speaking and I am in Grade 12. I love to swim and I spend most of my time at the beach. I have trained as a life guard. Next year I want to study to become a teacher.

I am Jan and I live in Kuruman in the Northern Cape. I speak Afrikaans. I am 13 years old and in Grade 7. My hobby is growing vegetables and exotic plants. I want to be a horticulturalist when I leave school.





I am Mandu. I live in Umlazi in KwaZulu-Natal. I speak isiZulu and English. I am 14 years old and I am in Grade 9. I have joined a first aid club at my school. I want to be a nurse when I leave school. First aid is very useful. I have already saved a little boy's life.

Name	Age	Language	Province	Hobby	Wants to be

About languages



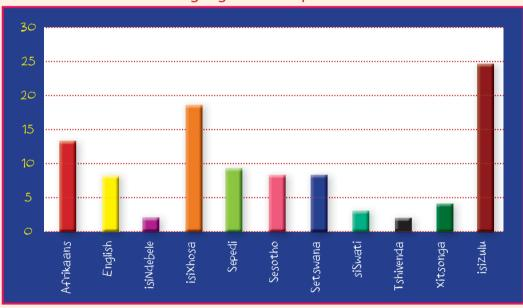
Find out from five classmates which languages they speak in different situations.

Let's write	Write their names in the blue row and then say what language they use.						
Names							
at home							
in class							
with friends							
at the shops							



Look at the chart and then answer the questions that follow.

% What official languages do we speak in South Africa?



Which is the language most people speak in South Africa?	
Which is the language spoken by the fewest people?	
According to this chart, are there any languages that are spoken by the same number of people?	
Which is your home language?	
What percentage of South Africans speak your home language?	



Write about eight sentences describing what languages your friends use in different situations.



Let's write

Look carefully at the map on the previous page and then answer these questions.

How many provinces are there in South Africa?	
Which province has the most people?	
Which province has the fewest people?	
How many people are there in the province you live in?	
What is the capital of the Northern Cape?	
Which provinces are next to the sea?	
Which is the biggest province in size?	
Which province has the longest coastline?	

Looking at language

Underline the verbs (action words) in these sentences.

I walked to school and sat in the classroom.
I phoned Jim and told him to come to my party.
The dog ran into the house and chewed his bone.
He kicked the ball and it bounced off the roof.
I was running to school when I fell and hurt my leg.

Schools around the world





France

The school day in France starts at 8 am and ends at 4 pm, with a two-hour lunch break. Learners do not attend school on Wednesdays or Sundays, but they have half a day at school on Saturdays. They do not have to wear uniforms.





Africa

europe



Dubai

School hours in Dubai are from about 7:45 am to 1:30 pm. Because it is so hot in summer, the summer holidays are quite long. School children in Dubai are not allowed to carry their bags on their backs because doing so is bad for their backs. They have to use trolley bags.



South America





Brazil

The school day in Brazil runs from 7 am to midday, and learners go home at noon to share lunch with their family. Most schools require learners to wear a uniform.



Many schools in Kenya provide lunch for learners. Some learners save part of their lunch to share with their families. Learners go to school from Monday to Friday, and some even go on Saturdays. Learners must wear uniforms.



Going to school in other countries



Look at the man, and then answer the

Let's write following questions.
Which country says school bags are too heavy for school children to carry?
In which country do children go to school for the most number of hours per week?
In which countries do children not have to wear uniforms?
Which countries provide meals at school?



What problems and challenges would you have if you went home for lunch and then had to go back to school in the afternoons and evenings? Discuss this in your group. Make a list of the problems your group thought of.

Look back at the map. On which continents do we find these countries?

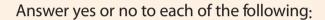
Brazil	Japan	
China	Kenya	
France	South Korea	
Iran	Australia	

Think carefully about Australia!



Ask five friends these questions and then fill in the questionnaire.

- 1 Should schools provide free meals?
- 2 Should we have to wear uniforms?
- 3 Are school bags too heavy for children?
- 4 Should schools provide free uniforms?
- 5 Should the school day be longer?





	School should provide meals.		We sho wear uniforn		School are too heavy.)	School should provide uniforn	e free	School should longer	be
Friend 1										
Friend 2										
Friend 3										
Friend 4										
Friend 5										
Total	Yes	No	Yes	No	Yes	No	Yes	No	Yes	No
CO COR										

Write some sentences about the answers your friends gave to these questions.

Play time

The wolf and the seven little goats



Read this play based on a well-known fairy tale and then answer the questions in the following worksheet. Did you know that we call young goats "kids"? Read this play about the seven little kid goats.



Once upon a time there was a mother goat who lived in a house with her seven little kid goats. One day she wanted to go into the woods to get some food.

Mother:

Children, I am going into the woods. Be **on your guard** for the wolf. If he gets in, he will eat up all of you. You will know it's the wolf if you hear his **gruff voice** and if you see his black feet.

Kids:

Don't worry about us, mother. We will **take care of ourselves** and we won't open for the wolf.

It was not long before someone knocked at the door.

Wolf:

Open the door dear children, your mother is here. I have brought you lots to eat.

Kids:

We will not open the door. You are not our mother. Your voice is too rough. You are the wolf.

The wolf went off and found himself a large piece of chalk which he swallowed to make his voice softer.

Wolf:

Open the door, children dear. Your mother is here.

The wolf's voice was now soft and sweet. The little goats were about to open the door when they saw a pair of big black paws at the window.

Kids:

We will not open the door. Our mother does not have black feet. You are the wolf.

By now the wolf was very hungry. He ran and bought some cake flour and sprinkled the flour onto his feet. They looked white and fluffy. He then went back to knock on the door.

Wolf:

Children, I am home. Open the door for me. I have brought you lots to eat.

Kids:

Show us your paw so we can see that you are our mother.

So the wolf put his white paw inside the window.

Kids:

Okay mom, we are unlocking the door.

When they opened the door they saw the wolf. They were terrified and tried to hide. One of the little goats jumped under the table, the second into the bed, the third into the stove, the fourth hid in the kitchen, the fifth hid in a cupboard, the sixth under the sink, and the seventh climbed into the clock case. The wolf found six of the little goats and he swallowed them. The youngest goat was safely hidden in the clock case. **Soon afterwards** the mother goat came home from the woods.

Mother: Where are you, my little goats?

Kid 7:

Mother, I am hiding in the clock case. The wolf ate my brothers and sisters!

The mother goat was furious. She walked towards the well looking for the wolf and found him fast asleep under a tree. The mother goat looked at him from all sides and saw that something was **moving and jiggling** inside his full belly.

Mother:

Is it possible that my poor children can still be alive? Baby goat, go and fetch my scissors and a needle and thread.

When he returned she cut open the wolf's stomach. Out jumped the six little goat kids.

Kids:

Hooray, we are all alive!

Mother:

Let's find some big stones. We will fill the beast's stomach with stones while he is still asleep.

They filled his belly with stones and the mother goat stitched up his belly. The wolf finally awoke. He was very thirsty and walked to the river to drink.

Wolf:

What rumbles and tumbles inside of me? I thought I ate goat kids but it feels like I have eaten stones.

When the wolf leaned over the well to drink, the heavy stones pulled him down and that was the end of the bad wolf.



Thinking about the story



We know that fairy tales often describe the most impossible events. What is impossible in this story?

What is the setting? The story takes place in two different places, what are these scenes?

What do the phrases highlighted in the text mean?



Role play the story in your group. You will need a mother goat, seven goat kids, a wolf and a narrator to read the parts in between.



Let's write

Retell the story in sequence. Use these words to help you.

after that

then

finally

first

CALL	
Ar.	(No. 7)
11	Ded T

Now answer these questions.

Let's write

What did the mother goat warn the goat kids about?

Mother told them to look out for the wolf. How could they identify if it was the wolf?

Where did the little goats hide?

4	5	6
1	2	3

7 Clock case


What happened in the story that would be impossible in real life?

1		
2		
3		

Collective nouns are names for groups of people, animals or things that are of the same kind. Some examples include a bunch of grapes or flowers, the members of a family or a team.



Use the pictures and the clues to help you to complete this crossword puzzle. Then fill in the correct collective noun in the clues below.



Across 5 A pride of

7 A flock of .

8 A bunch of .

11 A litter of .

10 A team of



2 A pack of . 3 An army of .

Down

1 A herd of

4 A fleet of

6 A school of

9 A troop of __








Verb clauses

Look at these pictures and use them to help you complete these sentences. When you have done this, underline the verb in the part (clause) you have written.









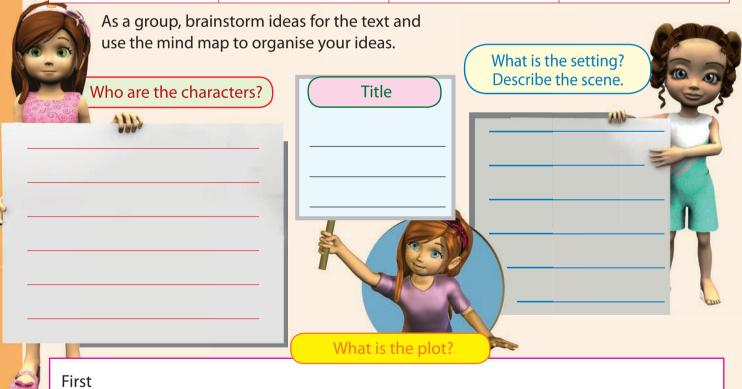
- 1 Mother shouted at John because he
- 2 I knew she was sad because she
- 3 He was a good runner and he
- 4 It was my birthday and so I
- 5 I went on holiday and I

Write your own play



Work with your classmates to produce a play. Complete the chart to help you with your planning.

Characters Fill in the names of your classmates who will play each role.	Describe the characters.	What will each character wear?	What will the characters say?



Then afterwards
Finally

Then

Let's write	Write the play in rough in your exercise book. Edit it and then write up your final version in the space provided. If you need additional space, insert a page from your exercise book.	II
	Title	
Setting		
Jettinig		
Characters		
		1

Looking at language

Prefix

un-

What is a prefix?

A prefix is not a full word. It's a word part that is added at the beginning of a full word (called a root word). Every prefix has its own meaning. When a prefix is added to a root word, it changes the meaning of the root word.



Look at the example. What happens when you join the prefix and the root word? What does the new word mean?

Root word
happy



Let's write

unhappy

Circle the prefixes in each of these words. Then underline the root word.

triangle unfair disobedient remove misbehave

rewrite disgrace misunderstand prepaid disagree untidy

prepaid redo redo

What do these prefixes mean?				
Prefix	Meaning		Prefix	Meaning
re-	again		pre-	before
un-	not		mis-	wrong
tri-	three		dis-	not

Let's write

Write Write five sentences using words with prefixes.

What is a suffix?

Suffixes are like prefixes, except that they are added to the end of a root word to change its meaning. An example: the ending -ful means "full of", so the word beautiful means full of beauty.



Look at the example. What happens when you join the suffix and the root word? What does the new word mean?





Suffix

ful

Circle the suffixes in each of these words. Then underline the root word.

walking walked

hopeful

hopeless

wonderful

backward

weakness

cheerful

understandable

reckless

neatly

hoped

jumped

wooden

forward

speaking

slowly

woollen

dancing

playful

quietly

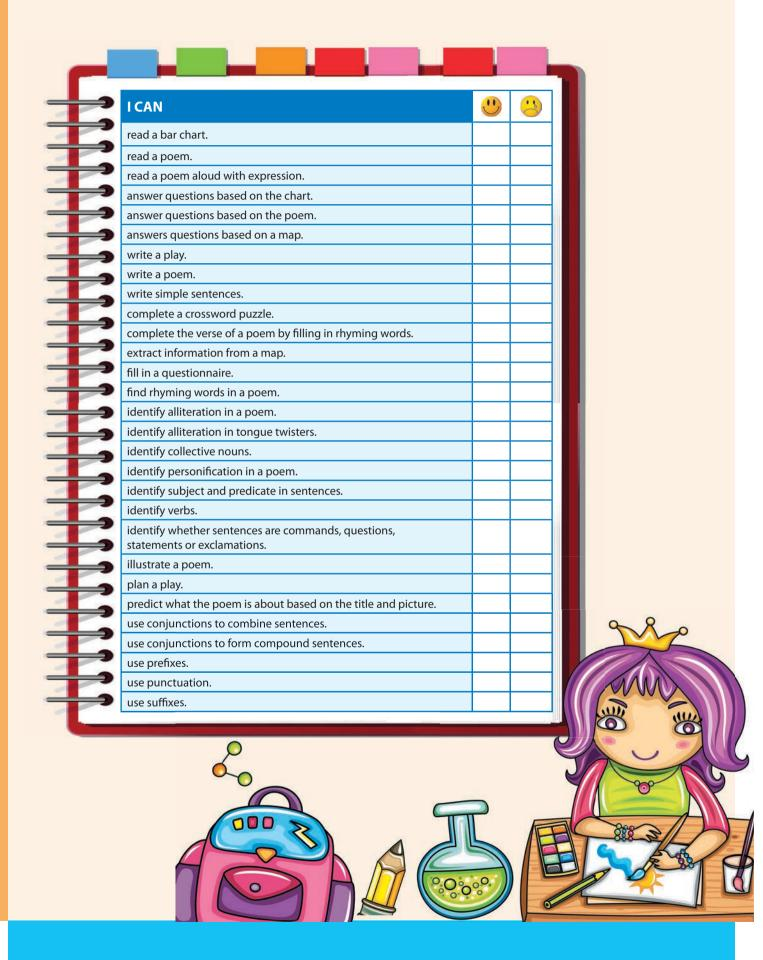
readable

What do these suffixes mean?

Suffix	Meaning	Suffix	Meaning
-less	without	-ward	in the direction
-ful	full of	-en	made of
-able	can be done	-ing	continuous verb
-ed	past tense	-ly	the way it's done



Write five sentences using words with suffixes.



t

Theme 7: Fact and fiction

70

Term4: Weeks 1 - 4

Term 4: Weeks 1 - 2 It's in the news

(97) Lost and found

Make prediction based on picture, headline, caption of newspaper article.

Read newspaper article.
Identify synonyms in the text.
Answer questions based on the newspaper article.

(98) Thinking about the news 72

Answer questions based on the newspaper article.

Use conjunctions to join sentences. Answer questions based on the newspaper article.

Write direct speech into speech bubbles.

Write a diary entry using first, then, afterwards, lastly.

(99) Writing a news article 74

Complete the writing planner for writing a newspaper article.

Complete information about their article.

Edit, review article and then write it out neatly.

(100) Looking at language 76

Identify helping verbs.
Divide words into syllables.
Discuss meaning of headlines.

(101) Read all about it 78

Read newspaper article.
Match antonyms.
Answer questions based on the newspaper article.

Retell a story in sequence under prescribed headings.

102 What's in the news? 80

Conduct a survey with friends as preparation to write a newspaper article.

Complete the writing planner for newspaper article.

Edit, review and write article in neatly.

103 What a dictionary tells us 82

Identify the conventions in a dictionary such as guide words, entry words, different definitions and parts of speech.

(104) Can you remember?

Use verb to be in sentences.

Complete information card of phone numbers.

Use conjunctions to join sentences. Complete a maze.

Term 4: Weeks 3 - 4 Going to a new school

105 Jojo goes to a new school 86

Make prediction based on picture and title.

Skim the story.

Read the story.

Tabulate answers to questions based on the story.

Write an ending for the story and then role plays the ending.

(106) What happens to Jojo 88

Read the rest of the story. Compare two characters.

(107) Thinking about Jojo 90

Answer questions based on the story about Jojo.

Write a diary entry pretending to be Jojo to show what happened on that day.

Fill in missing adverbs of degree.

108 Writing a letter 92

Complete the writing planner to write a letter.

Write the letter under the prescribed headings using the information from the writing planner.

109 Reading a diary Read diary entries.

110 Getting it right 9 Record diary entries for three days.

Fill in correct adverbs of degree.
Divide words into syllables.
Fill in correct comparative adverbs.

111 Looking at language 98

Fill in adverbs of place to complete sentences.

Form sentences from noun phrases. Complete sentences using noun clauses.

Fill in reflexive pronouns to complete the sentences.

(112) Write a story

84

100

Complete writing planner to write a story.

Make a cut-out book, writes and illustrates a story.



Lost and found



Look at the newspaper article and try to predict what the article will be about. What do the headline, place-line, lead paragraph, picture and caption tell us about the article?

Before you read Look at the pictures and headings and try to predict what the text will be about. • Skim the page to see what you will read about.



While you read

 Compare your predictions with what you read. • If you don't understand a section, read it again slowly. Read it

Name of newspaper

DAILY NEWS

28 September 2015

Date

TOP SCHOOLGIRLS LOST AND FOUND

Headline

Nadine Murdock

By-line

Durban Place-line

Lead paragraph

Yesterday two of **Greenway Primary** School's top Grade 4 schoolgirls were lost and later found by the SAPS.

Fifty Grade 4 learners from Greenway Primary School were taken on a school outing to the **Durban Beach Front** Amusement Park, The learners were taken on a special school outing for doing extremely well in their ANA examinations.

Greenway's Principal, Mrs Shirley Ntuli, said that the two Grade 4 classes were taken on

a school trip because they had improved their results in their ANA examinations, "Grade 4 A and B were the most improved classes in the school," said their proud principal. "Their marks went up from a low 36% in Grade 3 to a high score of 68% in Grade 4. " The learners showed most improvement in the language examinations. One of the Grade 4 teachers, Mr Keith Brown, said "I encouraged my class to work hard during the year and their marks are the result of hard work!"



Lost schoolgirls found by

Constable Shozi

Caption

"We had a campaign called read-a-book-aweek and I made sure that each child joined the library," said the other Grade 4 teacher, Mrs Elsie Myeza. "This helped them to pull up their language marks by nearly 20%," she said proudly.

Girls get lost

As a reward for their improved marks, the Grade 4 learners were taken to the amusement park on the beach front. Unfortunately two girls, Nomsa Shabalala and Ann Smith, got lost. They were later found when they reported to a policewoman at the amusement park. Nomsa said, "I was scared in case the others had left on the bus." Ann said, shakily, "It was starting to get dark and

we could not see so well."
The girls had wandered
off and could not find their
group. After searching high
and low, the two frightened
girls saw a policewoman and
asked her for help.

"Many children get lost at the amusement park because they get so excited by the rides that they forget to stay with their teachers or parents. I contacted my colleagues and they located the Greenway School group, so we could return the girls to safety very quickly," said the **efficient** Constable Shozi.

The ANA examinations are held each year in August and learners in Grades 1 to 6 and 9 across South Africa write these examinations. The results show the Department of Education which parts of the curriculum are giving learners problems so that the department can strengthen the teaching and learning in these areas.



Find the synonyms or words in the text that have similar meanings to the following:

found	
competent	
strolled away	
with pride	
recommended	
progress	



Fill in the following information:

What is the name of the newspaper?	
What is the headline?	
What is the by-line?	
What is the place-line?	
What is the caption?	
What is the date of the newspaper?	
What does ANA stand for?	

Thinking about the news



Read the newspaper article and then answer these questions.

What happened?

When did it happen?	
Why did the school take the group on a trip?	
Who was lost?	
Who found the girls?	
What caused the girls to get lost?	



Conjunctions

Use the conjunction at the end of each line to join these sentences

Ose the conjunction	i at the end of each line to join these senter	ices.
because then	before	but
The Grade 4 class was rewarded.	The Grade 4 class improved their marks.	because
They looked for their teacher.	They asked a policewoman for help.	before
Nomsa liked the merry-go-round.	She preferred the big wheel.	but
Ann did well in Maths.	She did well in language.	and
They did badly in Grade 3.	They did well in Grade 4.	then



Look at the article in the previous worksheet. Fill in the information each person gave.

Name	Who is she/he?	What did she/he say?
Mrs Ntuli		
Mr Brown		
Ms Myeza		
Nomsa		
Ann		
Ms Shozi		

Write down what each of these people are saying.

Imagine you are either Ann or Nomsa. Write a diary entry summarising what happened to you that day. Use these words: *first then afterwards lastly*



Dear Diary Date:

Writing a news article



You are now going to write a newspaper article of your own. What would you like to write about? Use this mind map to help you to plan your article.



	prant your artiferen	Write the headline for your article
What happened?		Who was involved?
When did it happen?		Where did it happen?
Why did it happen?		How did it end?
		How did it end.
Complete this informa	tion about your arti	
Complete this information Name of newspaper	tion about your arti	
	tion about your arti	
Name of newspaper	tion about your arti	

article in the space on the next page.



Name of newspaper Date	
	1 20
Headline	*
Place-line By-line	4
Introductory paragraph	K M
Introductory paragraph	
	C
*	18th
Write your news	
	57
	1/2
	1
Illustrate your article	* 1
	*
	1
Write a caption	
	1

TEACHER: Sign

Date

Looking at language






You already know that the **main**verb in a sentence tells us what the subject does. Auxiliary verbs are helping verbs. They help the main verb to tell us about an action.

These are helping verbs: am, are, is, was, were, can, have, has, had, should and will.

Underline the helping verbs in each of these sentences. Then circle the verbs that they are helping. Lastly, change these sentences into questions.

He <u>is</u> (sleeping).	<u>ls</u> he sleeping?
I can speak Xhosa.	
They are reading.	
They have eaten.	
We must do our homework.	
We should walk home.	
They will eat at school.	
We are working late.	
She was waiting at home.	
They were playing soccer.	
He has left for school.	
They have decided to go to the beach.	



Divide these words into syllables and then say how many syllables each word has.

de/ci/ded	3	exclamation	recognises	
conjunctions		adjectives	information	



Look at these headlines and discuss what they might mean, with your partner.

FIRE SWEEPS THROUGH BUILDING



RAIN CAUSES HAVOC

Children flock to school

Earthquake shakes village

Look at each of these pictures. Add an appropriate headline, and then describe what the picture is about in the caption.





Read all about it

TODAY'S NEWS

5 October 2015

WINNERS NEARLY LOSE

Ansie de Beer

Cape Town. Two school boys nearly die from poisoning after winning a soccer match. The two boys accidently drank paraffin because they thought it was water.

Pierre Cilliers, aged 10, and his friend, 11-year-old Jabu Zondo, felt very pleased with themselves after they each scored a goal in today's soccer match at New Town School. After the game the two boys went to Jabu's house. His mother, Mrs K Zondo, is a dressmaker who was at work in town. After arriving at the house the two boys were hot and thirsty and decided to make some orange juice. They accidently added paraffin instead of water to the juice. The paraffin was in a plain, unmarked bottle and the two boys thought it was water.

When they started feeling ill, Jabu struggled to the neighbour's house and quick-thinking Mr Shozi, seeing that they were ill, phoned the Poison Advice Centre. "I could see that they had paraffin on their skin and clothing. They complained of stomach ache. I immediately rushed them to the hospital where their lives were saved," said their kind neighbour.


Dr Zuma, who treated the two boys, explained that "most people don't know that paraffin is very dangerous. If you swallow it, it can cause severe illness and even death."

Paraffin should never be kept in an unmarked bottle. If a child swallows paraffin, get him or her to a doctor or a clinic as soon as possible. Very important: **do not** give her or him anything to eat or drink.

Paraffin is dangerous in other ways as well. It causes many household fires each year. It is both toxic and flammable. When you use a paraffin appliance, like a stove or a lamp, you should never leave it unattended. Do not leave the room, and always place it on a firm, flat surface where it will not fall over. Also make sure that it cannot be knocked over by a pet or a young child. Finally, if you use a paraffin appliance in your home, always have a bucket of sand nearby. Water will not put out a paraffin fire. In fact, it can cause the flames to spread. Paraffin fires can only be extinguished using sand or a fire extinguisher.



Shortly after scoring the winning goal the two boys struggle to stay alive.



immediately

Draw a line to match the words in the top row with their antonyms (opposites) in the bottom row.

accidentally



fireproof	eventually	intentionally	slowly	non-toxic

flammable

toxic

Let's write

Read the article and then answer the following questions.

What is the name of the newspaper?	
What is the headline?	
What is the by-line?	
What is the place-line?	
What is the date of the newspaper?	
On what date did the accident happen?	
What are the captions?	

Let's write

Retell the story of the accidental poisoning. Use the words in the frame below to help you.

First
Then
After that
Finally

What's in the news?



You are now going to write a newspaper article about a problem in your area.

Use a mind map to help you to plan your writing.
Write a rough draft.
Ask a friend to edit the draft.
Revise your text and make the necessary corrections.
Then write it neatly in your book.

Ask five friends to tell you whether any of these is a problem in your area. Colour in one block each time they say one of them is a problem. Work out which is the most common problem. Talk to your friends about an incident that you can write a report on.

1	Fires	Household	Road safety	Water	Children
2					
3					
4					
5					

Use this mind map to help you to plan your article.

Write the headline for your article						
What happened?	Who was involved?	When did it happen?				
Where did it happen?	Why did it happen?	How did it end?				

Write your article in rough. Ask a friend to edit it and then write it on the next page.



Let's write Write your article neatly in the	space provided.
Name of newspaper	Date
The state of the s	II
Hea	dline
Place-line	By-line
	·
Introductor	y paragraph
Write yo	our news
	Illustrate your article
	illustrate your article
	Write a caption

Date TEACHER: Sign

103

What a dictionary tells us



A explanatory dictionary tells you the meaning of words and how to say them. The words in a dictionary are arranged in alphabetical order.

The **head word** tells you what the first word on the page is.

sad

Sa

b

m

t

sad, ADJECTIVE

If you are **sad**, you feel unhappy.

sadness, NOUN

Sadness is a feeling of unhappiness.

scare, VERB

If something **scares** you, it frightens you.

scary, ADJECTIVE INFORMAL

money or effort,

you stop it from being wasted.

If something is **scary** it is frightening.

The bolded word is called an **entry word**. The entry word is printed in bold dark letters.

The word in the [square] brackets tells us how to pronounce the word.

The small word next to the entry word tells us what part of speech it is. It says — whether the word is a noun, verb, preposition etc.

safety, noun

safe, ADJECTIVE

Safety is the state of being safe or protected.

1. If you are **safe**, you are not in

does not cause harm or danger.

danger. 2. Something that is safe

salt, NOUN [sawlt]

I sprinkle salt on my food.

salty, ADJECTIVE ([sawlty])
This soup is very salty.

same, ADJECTIVE

1. If two things are the **same**, they are like one another. 2. If something stays the **same**, it is not different from what it was.

save, (VERB)

1. If you **save** someone or

something, you rescue them or help to keep them safe. 2. If you **save** something, you keep it so that you can use it later. 3. If you **save** time, score, NOUN
A score is

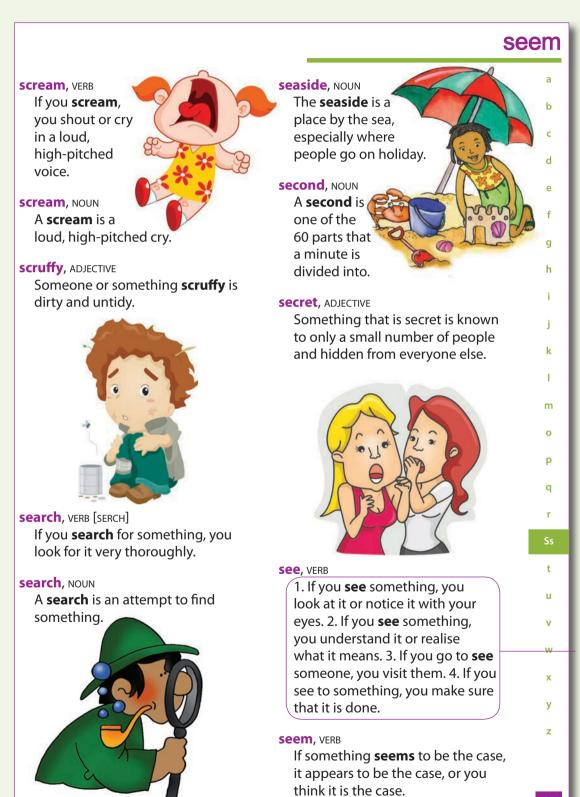
A score is the number of goals, runs or points obtained by the two opponents in a game.



scrape, VERB

If something **scrapes** something else, it rubs aginst it harshly.

82



The definition tells the meaning of the word. When a word has more than one meaning, the definitions are numbered.

(Look at the four definitions of the word "see".)

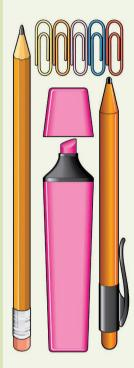
Date

Term 4 – Weeks 1–2

Can you remember?



Fill in the correct word to complete these sentences.



am	1	happy that you are back.
are	We happy that we won the soccer match.	
were	She	safely at home.
was	We	afraid because it began to rain.
are	He	coming to visit me after school.
is	They	going on a football tour.
run	She	across the road.
runs	They	in the 100 m race.
put	I	my book in my bag.
puts	The children	their books in their bags.
cuts	I	my birthday cake.
cut	They	some cake for tea.
sings	The children	happy birthday.
sing	Nomsa	with them.
has	Do you	my book?
have	She	_taken it.

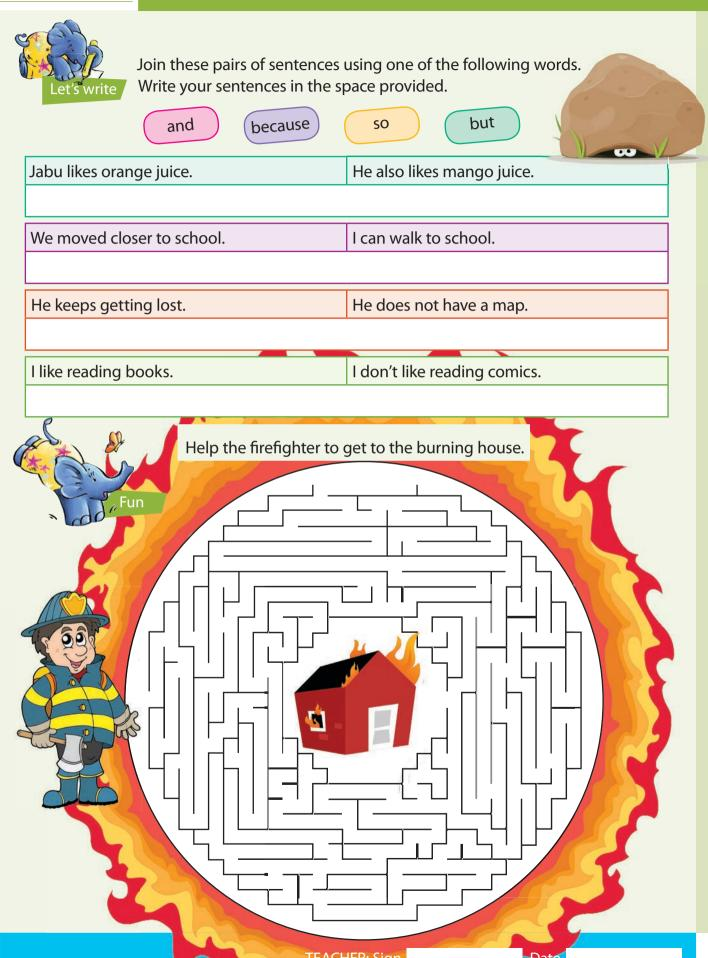


My safety phone list

Find the correct numbers and fill them in.



Police	10111
Ambulance	10177 112 if you are on a cell phone
Poison centre	Gauteng: 0800 111 229 (toll free) KwaZulu-Natal: 0800 333 444 (toll free) All other provinces: 021 9316129
Child line	0800 055 555 (toll free) 0800 123 321 (24 hours, toll free)
My parents	
Someone I can trust	
Other	



Jojo goes to a new school

Before you read

- Look at the pictures and headings and try to predict what the text will be about.
- Skim the page to see what you will read



While you read

 Compare your predictions with what you read. • If you don't understand a section, read it again slowly. Read it aloud.



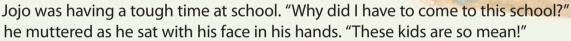
Look at the picture and the title of this worksheet and discuss what you think the story might be about. Skim the story by reading the first and last lines of each paragraph.

Think about how it might feel if you were a new child in a new school.



Let's read

Read the story and then answer the questions that follow.

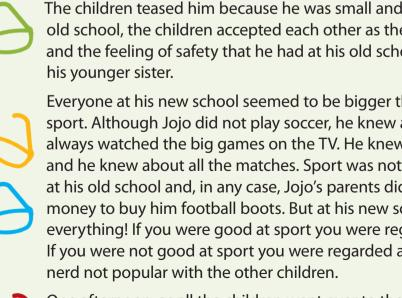


Last year, Jojo had to go and live with his dad in Gauteng. He had to leave his mother and sister behind in Limpopo. He also had to leave his small village school, and all his school friends. He lived in Johannesburg and went to a large school with nearly 1 000 children.

When Jojo first arrived at his new school, the children gave him strange looks. His English was not so good because he did not speak English at his previous school. The children teased him because he was small and wore thick spectacles. At his old school, the children accepted each other as they were. He missed his friends and the feeling of safety that he had at his old school. He missed his mother and

Everyone at his new school seemed to be bigger than Jojo, and good at sport. Although Jojo did not play soccer, he knew a lot about soccer. He always watched the big games on the TV. He knew all the players and he knew about all the matches. Sport was not really important at his old school and, in any case, Jojo's parents did not have money to buy him football boots. But at his new school, sport was everything! If you were good at sport you were regarded as cool. If you were not good at sport you were regarded as a wimp or a nerd not popular with the other children.

One afternoon, as all the children went over to the sports fields, Jojo stood and watched, and wished he had the courage to join



them. But he didn't. So he walked home alone. He took his usual route, which was over the bridge, past the sports shop, past the Wimpy and then across the field. Jojo had just crossed the bridge when he was stopped by a group of bullies.

One of the boys grabbed Jojo's bag. They started throwing it to and fro. Then Bruce, one of the biggest boys in the school, knocked Jojo's glasses off. He picked them up ran away with them. Jojo begged him to give back his glasses. "Please, I can't see without them," he called. But Bruce just threw them into the road. Jojo bent down to pick them up. He

could not believe his luck. He had expected the spectacles to be broken into small pieces, but they weren't. Luckily they had landed on a cardboard box that had given them a soft landing, and so they had not broken.

Jojo picked up his bag and his spectacles. And then he picked up the box. It felt a bit heavy. He shook it. There was something inside it!



Compare the way Jojo lived previously with the way he lives now.

Let's write	The way it was	The way it is now
Family	He lived with his mother and sister.	He lives with his father.
School		
Language		
Friends		
Sport		
Feelings		

Let's role play

Talk about how you think the story will end. Make up an ending and then role play it.

Write an ending for the story.

What happens to Jojo

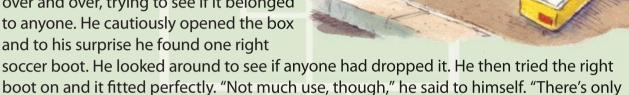


one boot!"

the shop."

Read the rest of the story. When you have read it, see whose story has an ending similar to this ending.

Jojo shook the box again. He turned it over and over, trying to see if it belonged to anyone. He cautiously opened the box and to his surprise he found one right



Just then, the shopkeeper from the sports shop threw out another boot. "We can't sell these," he told Jojo. "We used them for customers to try on for size," he said.

Jojo picked up the shoe. It was the left boot from the same pair. "They fit me!" said Jojo excitedly, tying up the laces.

"Then they're yours!" said the shopkeeper. "We're getting new stock tomorrow, and at three o'clock today, Big Ben, the soccer star from the Bears Soccer team in England, is coming to do a promotion. I'm cleaning up

At that moment, Big Ben arrived.

"Hi there, kid!" he shouted at Jojo. "I'm going to be training the team at the school in the next street. Are you coming?"

"I can't come, sir" said Jojo. "I'm not much good at soccer. In fact, I'm not much good at anything, sir."


"Come on boy, **you've got magic boots**, what's your

name?" Big Ben asked.

"Jojo, sir."

"Don't worry Jojo, you'll be fine!" And before Jojo knew what was happening, Big Ben was escorting him back over the bridge and onto the soccer field.

"What are you doing here?" asked the coach, looking at Jojo.



"Jojo's come with me and he's on my side," said Big Ben.
"Come on Jojo, I want you to go out there and play like you're a pro. Keep your eye on the ball, and remember, you got the magic boots!"

Jojo ran on to the field started dribbling down the field.

It was as if the boots took

over. He dribbled and kicked and the spectators began to shout "Jojo! Jojo!"

Then Jojo missed a pass.

"C'mon, Jojo, use the magic boots, kid!" shouted Big Ben.

Jojo scored, and then he scored again.

Big Ben rested a big hand on Jojo's shoulder and said, "Well done, kid. You know how to use those boots. Just keep practising!"

Bruce and the bully boys just looked on. They could not believe their eyes.

"Jojo," said Big Ben, "You don't have to be popular, the only thing that really matters is what you think about yourself," he said, pointing to his head.

Even the coach was surprised. "Well played, Jojo. Are you going to join the team?" he asked.

"No thanks, coach," said Jojo. "I am fine, sir."

"It's all about what I think about myself," he whispered softly to himself.

And so, whatever he did and wherever he went, Jojo always felt like he was wearing his magic boots.



Compare the characters of **Bruce the bully** and **Big Ben** the soccer player.

How do we know that Big Ben is a caring person?

Find and then underline sentences in the story that show us that Big Ben motivated Jojo.



Term 4 – Weeks 3–4

Thinking about Jojo



Read the story about Jojo's soccer boots carefully, then circle the letter next to the correct answer.



	Why was Jojo unhappy at the start of the story?
Α	He did not have soccer boots.
В	He was not in the team.
С	He was not good at soccer.
D	The other children were mean to him.

	What is the main message of the story?
А	Run away from trouble
В	Believe in yourself
С	Fight bullies
D	Never trust anyone

		Why did the shopkeeper throw out the soccer boots?		
	А	They were broken.		
В		He only had one shoe.		
	С	He did not like them anymore.		
D		People had tried them on for size and he could not sell them.		

	What route did Jojo take when he walked home?
А	Bridge, Wimpy, sports shop, field
В	Bridge, sports shop, field, Wimpy
С	Bridge, sports shop, Wimpy, field
D	Wimpy, sports shop, field, bridge

Now ✓ the words that best describe the characters of Big Ben and Bruce.

Big Ben

kind	1	nasty
clever		stupid
happy		angry
helpful		unhelpful
brave		cowardly
strong		weak

kind	1	nasty
clever		stupid
happy		angry
helpful		unhelpful
brave		cowardly
strong		weak

Bruce

Write two sentences about what Big Ben did that made Jojo feel better.

1

2



How did Jojo's feelings change during the story?

At the beginning of the story Jojo felt

because

Then at the end



Imagine you are Jojo. Write a diary entry to show what happened to you that day. Start with the way Jojo felt in the first part of the story and then describe what happened when Big Ben took him onto the soccer field. Write your diary entry in the past tense, using the first person.


0000	00	00			0	\circ
Dear Diary		Da	te:			
		Adverbs of deg		1.000	· · · · · · · · · · · · · · · · · · ·	
Fill in the missi adverbs of deg		You already known more about a very place. Adverbs of the We add -er to see We add -est to actions.	can also be	used whe	on wo co	action takes
slow			(slow	est.	
		* The state of the		3,000 2,000 3,000		

faster]]



Imagine you are Jojo. You are going to write a letter to your friend in the village school that you attended before you went to Johannesburg. In your letter describe your new school. Then describe what happened when you found the soccer boots.

Use this mind map to help you to plan the letter.












Now use your mind map to help you to write Jojo's letter to his friend at his old school.

Use your mind map and the pictures and suggestions we have given you for each paragraph. Write your letter in rough in your exercise book and then let your friend check it. Then write it neatly on this page.

ess	
Fill in your address	
our 8	
in X	
Ī	Date



Dear

Say how sad you felt leaving the village.



Describe your new school, the children and how you felt.



Describe what happened when the bullies took your spectacles.



Say how Big Ben helped you to feel better about yourself.

TEACHER: Sign

Your friend

Fill in the name of the letter writer

109 Reading a diary



Today I played in a soccer match. We won 3-0. After that my mom took us to a restaurant. I had a burger and chips. I saw Bongi and her brother there.

Then after that, at about 4 pm, we visited my cousin Maria. We played cricket in their back yard. I hit a six and then she bowled me out. It was a fun day.

Start each paragraph with a time word.

Use the first person "I".

Say who, when, where and what.



Read the diary entry written by Jojo's friend in the village and then, after that, read the diary entry written by Charlie, another friend of Jojo's.



Dear Diary

Today I woke up early as usual. I helped my grandmother fetch water from the tap and then I dashed off to catch the bus to school.

I was sorry that I had to go to school because our neighbour gave me a cute little kitten and I wanted to stay at home and play with it.

As we drove off to town, the bus driver discovered that the bus had a flat wheel. We had to stop so that he could change the tyre. Most of the passengers were upset because they would be late for work. They were even more annoyed when he said that he did not have a spare tyre and that it would take one and a half hours for a replacement bus to come. I wasn't annoyed at all. I just came home to play with the kitten.

Sarah

Dear Diary

I had a marvellous time today. We had a school outing and we went to the Cradle of Humankind in the North West Province. It took us about an hour from Johannesburg. We saw the Sterkfontein Caves and the site where the fossils, "Mrs Ples" and "Little Foot"" were discovered. These are fossils or skeletons that are about 3,3 million years old. It makes my birthdays seem so unimportant.

The boring part was driving home. We seemed to drive forever and I started to get cold. Unfortunately I left my school jersey at the site, so when I got back my mother was mad at me.



TEACHER: Sign

Date

Term 4 – Weeks 3–4

Getting it right



Keep a diary for yourself for the next three days. Write down what you did each day, how you felt, and write about your joys and disappointments.

Dear Diary	Day:	Date:
Dear Diary	Day:	Date:
Dear Diary	Дау:	Date:



Adverbs of degree

Add the correct form of the word in brackets to complete the sentences below.

The bully ran (fast)	than Jojo.
I will get there (soon)	than you.
Jabu jumped (high)	than the other boys.
Sarah got to school (late)	than everyone else.
Refilwe waited for the bus (long)	than Rachel.
The lights in town shine (bright)	than the lights in rural areas.
I felt (happy)	than I had ever felt when I won the race.
In winter I go to bed (early)	than I do in summer.



Now try these comparative adjectives.

Divide the words into syllables and say how many syllables each word has. Then fill in the correct comparative adverb. If the word has three or more parts (syllables), we use **more** and **most** when we make comparisons. When you use more or most, do not use the ending -er or -est.

beau / ti / fully	3	more beautifully	most beautifully
intelligently			
attractively			
energetically			
disastrously			
gracefully			
fast			
diligently			
deliciously			
late			

TEACHER: Sign

Looking at language



Adverbs of place

Adverbs of place tell us where things are.

Fill in these adverbs of place to complete the sentences below.

You can use each word once only.

everywhere

nearby



around

outside

upstairs

Don't play in the house. Go and play

Hooked the room.

John looked ______ but could not find his phone.

Come _____

They live _____

I went _____ to the second floor.

Noun phrases

Read the noun phrases below and then complete each sentence in an imaginative way.

The parrot is very colourful.

Mandu's skateboard

The circus

School holidays ___

My bike _

Playing sports _____

Chocolate bars









Noun clauses

Complete these sentences.

Whose pen is this? I don't know whose pen it is.	
Where does he live? I don't know	
What is her name? I don't know	
When will she come? I don't know	
What is this? I don't know	
Who is she? I don't know	
a desire promotins	

Reflexive pronouns

Fill in one of these reflexive pronouns to

Can you remember what reflexive pronouns are? We use a reflexive pronoun if the subject and the object of the verb are the same; for example: **She** saw **herself** in the mirror. We also use a reflexive pronoun after a preposition, if the object of the preposition is the same as the subject of the sentence; for example: **She** took an orange for **herself**.

complete the sentences. myself ourselves himself vourselves themselves herself 1 Get off the roof. You will hurt 2 I always do my homework by 3 He dresses and he is only two years old. 4 She makes her school lunch for every day to food because we leave the bag open. 5 The dog helps 6 The athletes got fit before the Olympic games. 7 We cooked lunch for 8 You must look after when you all go hiking.

itself

yourself

112) Write a story



Make your own book on pages 101–102. On the cover, write the title of the book. Put your name under the title, because you are the writer. Draw a picture on the cover. Now write your story with a beginning, a middle and an end.

BACK COVER	COVER
Rainbow WORKBOOKS ABOUT THE WRITER	Draw picture here.
Write your name	
Your age	Write the title of the book here.
Where you live	Fill in your name (you are the writer).
Sten / : Cut on the solid line often you have stanled your book	Stap I: Fold on the dotted line
<u></u>	7
Continue with your story here.	Write the middle of your story here.
Draw picture here.	Draw picture here.

Draw picture here. Draw picture here. Draw picture here. Draw picture here. Draw picture here. Draw picture here. Draw picture here. Draw picture here. Draw picture here. Draw picture here. Draw picture here. Draw picture here. Draw picture here. Draw picture here. Draw picture here.
Start writing your story here. Finish your story.
Start writing your story here. Finish your story.
Start writing your story here. Finish your story.
Start writing your story here. Finish your story.
Start writing your story here. Finish your story.
Start writing your story here. Finish your story.
Start writing your story here. Finish your story.
Start writing your story here. Finish your story.
Start writing your story here. Finish your story.
Start writing your story here. Finish your story.
Start writing your story here. Finish your story.
Start writing your story here. Finish your story.
:
· · · · · · · · · · · · · · · · · · ·
Write what happens at the end of your story.
Write what happens at the end of your story.
Write what happens at the end of your story.
Write what happens at the end of your story.
Write what happens at the end of your story.
Write what happens at the end of your story.
Write what happens at the end of your story.
Write what happens at the end of your story.
Mrite what happens at the end of your story.
Muite what happens at the end of your story.
Draw picture here. Draw picture here.

n

t

t

Theme 8: People, plays and plots

Term 4: Weeks 5 - 8

Term 4: Weeks 5 - 6 Going to a new school

113 Kiddy Camp

104

Readsadvertisement.
Discuss questions based on the advertisement.

114 Thinking about the advert 106

Write answers to questions based on the advertisement. Identify verbs and adverbs. Sort adverbs into how, when, where. Identify correct form of the verb to be.

(115) Planning your own advertisement 108

Complete a mind map to design a poster advertising a school trip under prescribed headings.

Make the poster using notes from the mind map.

(116) Statements, questions and exclamations 110

Identify adjectives and nouns. Punctuate sentences correctly. Identify verbs and adverbs.

(117) Wild animals 112

Read information on animals.

Tabulate answers to questions based on the information about wild animals.

Match words with their meanings. Discuss some of the facts learned about the animals.

(118) **Pesign a pamphlet** 114

Complete the planner to design a pamphlet about an animal.
Cut out the pages and make the pamphlet, writing out the information neatly.

119 Cut out page for pamphlet 115



Term 4: Weeks 7 - 8 Children like us

120 Looking at language 117

Identify finite verbs and past and present tense.

121 The boy who refused to learn 118

Read the play using all the characters and a narrator.

(122) Thinking about the play 120

Discuss the play and the questions. Write answers to the questions about the play.

Draw the two scenes of the play and identify the main character.

Identify synonyms.

Write a summary.

Identify adjectives.

Write a character description for two of the characters.

(123) Writing a play 122

Complete the writing planner for writing a play under the prescribed headings.

Write the play neatly from the planner.

124 Characters 124

Use alliteration to make up names for characters in their play.

Make up words using onomatopoeia.

Design a poster to advertise their play.

Assess all the other posters and choose the best one.

125 Shadow Girl saves the day 126

Read a play.
Discuss the story

(126) Thinking about the story 128

Act out the play.

Answer questions based on the play. Identify independent clauses. Complete the similes.

You are special

130




























Look carefully at the advertisement and discuss the following with a friend.

- What does the writer do to attract the reader's attention?
- Which headings are bold or highlighted?
- How many exclamation marks can you find in the advert?
- Why do you think the advert contains so many pictures?
- Who do you think the advert is directed at? You can tick ✓ more than one box. Give your reason for ticking a box.

Boys	Girls	4 to 7-year- olds	8 to 12-year- olds	Older people	Teenagers

Thinking about the advertisment



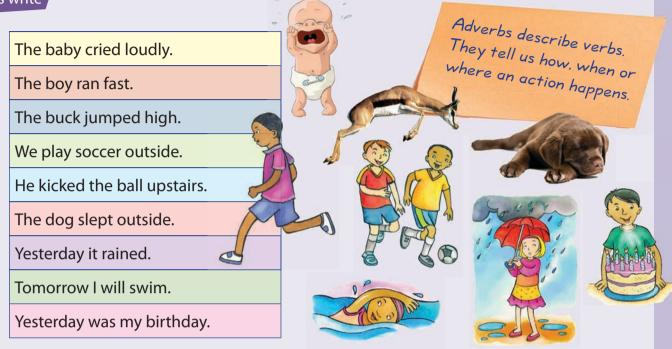
Look at the advert on the previous page and then write down answers to these questions.

Let's write		
What does it advertise?		
Who is the main target group	of the advertisement?	
What does "something for eve	ryone" mean?	
What could a child who is disa	bled do at this camp?	
Can you attend the camp over	r a weekend?	
Why does the advert say "care	d for by an experienced team of	f people"?
List the activities you would e	njoy if you attended the camp.	
What is meant by the followin		
THE ULTIMAT		
KIDDY CAM Giving every child ruch an a experience they can't		
to come back!	Walt	
Why should you bring sun blo	ck?	
Why will your parents have "p	eace of mind" if you are on the o	camp?

Verbs and adverbs



Underline the verbs in these sentences. Then circle all the adverbs that describe the verbs.



Now fill in the adverbs that you circled under the correct headings.

How	Where	When



Circle the correct form of the verb in each of these sentences.



I is/am going to the Kruger National Park.

You is/are late for school.

The poachers was/were hunting rhino.

The elephants was/were drinking water.

He was/were taking photos of the animals.

We is/are in Grade 4.





Planning your own advertisement

Work with a friend. Plan to design a poster to advertise a school trip.

Where are you going?

When is the trip? From _____ to __



What will you see?

How much will it cost?





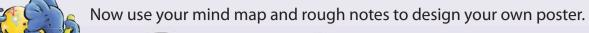
Who should go?

What should they bring?



TIPS FOR MAKING A POSTER

- Make your poster as large as possible.
- Keep the writing as big as possible so that people can read it easily.
- Use simple, clear sentences.
- Do not put too many pictures on your poster.
- Include the venue, and the day, date and time.
- Give the poster a heading.
- Colour your poster to attract more attention.

















Let's write


































Statements, questions and exclamations

Do not confuse adjectives and adverbs. Remember:

- An adjective describes nouns. It gives information about a person, place or thing.
- An adverb tells more about the verb. It gives information about an action, such as how, when and where an action takes place.



Underline the adjectives in each of these sentences, then circle the nouns they describe.

You will see the beautiful night sky with its twinkling stars.

Swim in the cool water in the warm sunshine.

Dive into the blue sea and see the glistening reef.

Bring your binoculars and see the baby birds in their nests.

Meet new friends and play on the big jumping castle.

See the tall trees with naughty monkeys.

Walk along the running rivers in the cool breeze.

Eat delicious food at the hot braai.

- Every sentence begins with a capital letter.
- A question ends with a question mark.
- A statement or a command ends with a full stop.
- An exclamation ends with an exclamation mark.

Punctuation

Read these sentences. Now rewrite them, using the correct capital letters and punctuation.











stop the robot is red

i'm starving

are you going to the school camp

don't cross in front of the truck
don't play near the river
whose jersey is this
wow look at the big lion
peter and sam went to the sea in july
did you go on holiday
i went to the shop and bought sweets chips and apples
mix the eggs with the sugar and then add the milk
i went to the game park and saw lions cheetahs monkeys and hippos



Underline the adverb in each sentence, then circle the verb that it describes.

We happily jump onto the bus.	We s
The stars sparkled in the sky.	A bu
We sang cheerfully as we rode.	We s
We drive slowly through the park.	He ra

We sit quietly at the water hole.

A buck runs quickly down the path.

We shouted excitedly when she saw the lion.

He ran quickly past us.


Wild animals





THE LION

Lions belong to the cat family. The lion is often called the king of the animal kingdom. Lions hunt and kill animals such as buck and zebras. The females do most of the hunting. They usually hunt at night in groups. Lions prefer living on open grassland. They live in groups called prides.



THE ELEPHANT

Elephants are the largest mammals on land. They live on open grassland. They are often in danger because poachers hunt them for their ivory tusks. An elephant uses its trunk to bring roots, fruit and water to its mouth. It eats up to 200 kg of food a day and drinks 190 litres of water.



THE RHINOCEROS

Rhinos, as they are mostly called, live in grassland areas. They are herbivore, which means they eat grass and plants. They prefer to drink twice a day if water is available, but in drought conditions they can live four or five days without water. There are two kinds of rhino - the black and the white rhino. They are however neither black nor white: they are both grey. Rhinos don't see very well, but they have a very good sense of smell. They are very large and can weigh up to 2 500 kg. They are regularly hunted by hunters and poachers for their horns. We need to protect rhinos against poaching.



Read the passages about the 3 animals again, and then fill in the following table.

What do they eat?					
Lions	Elephants		Rhinos	4 4	
				A STATE OF THE STA	
					Purol 1
					100
Where do they live?					
Lions	Elephants		Rhinos		1
					-
Why are they threate	ened?				
Elephants		Rhinos		THE PROPERTY OF THE PARTY OF TH	
				A MARIE MAN MARIE WAY	

Draw a line to match these words to their meanings.

herbivore

someone who kills animals illegally

mammals

animals that eat plants

poacher

endangered

threatened

animals that feed milk to their babies



Tell your friend two facts that you read about each of the three animals.

Design a pamphlet





You are now going to design your own pamphlet about an animal. Use the following planner to help you. Your front page should have a picture to attract the reader's attention. It should also have a catchy heading and a catch phrase or slogan – for example, "Save the rhino!" Draw a picture on each page to illustrate your ideas. On the back page, write your name and number, because you are the designer of the pamphlet.

3	2 Information about the animal.	1
		Front page.
6 How to protect the animal.	5 How big is the animal? What are its habits? What does it eat?	4 Where can people see the animal?



Now cut out the next page and fold the page to form a Z-card pamphlet. Use your rough plan to complete the pamphlet neatly.





Tense

Looking at language

Do you remember?

The main verb in a sentence is called a **finite verb**. Finite verbs tell us what the person does or what more than one person is doing. They change according to the tense.

Example: Yesterday I washed the dishes. Today I wash the dishes.



Underline the finite verbs in these sentences. Then say whether they are in the past or the present tense.

PRESENT TENSE TENSE

I walked to the school.	
She went to the doctor.	
They go to church.	
She plays netball.	
I ate my breakfast.	
She runs after the bus.	
He drank his juice.	
They watch the news.	
I flew my kite.	
She brushes her teeth.	
She feeds the cat.	
The dog runs after the postman.	



TEACHER: Sign

Date

The boy who refused to learn



Read this play out loud in your group. You will need six characters: Steve, Sam, Ann, Pam, Jabu and Mr Brown. You will also need a narrator who reads the parts of the story that are not told by the other actors.

The scene and the stage instructions (which tell the actors what to do) are given in square brackets. They are always in the simple present tense.

[SCENE 1 Mr Brown's classroom. All the children except Steve are working quietly. They are drawing mind maps and making notes. Steve is sitting in the front desk, playing with his Nintendo game.]

Narrator:

Mr Brown teaches an after-school class for children who want to study for the end-of-year exams. The class is voluntary and Mr Brown has offered to help the children with any parts of the work that they do not understand.



Steve:

[Looks around at the other children.] Why are you all working? Who's going to play with me? Come and play Nintendo! Look at this new game my mom bought on Saturday. Why don't you just stop working and come and play with me?

Ann:

No thanks, I'm too busy. The exams start next week and I need to study so that I pass them. You should do the same, Steve.

Steve:

Oh no, I can't be bothered. The exams are a long time off and there's still a lot of time to study. Come on Sam, come and play with me.

Sam:

I can't. I'm trying to learn for the exams.

Steve:

Don't be a nerd. Jabu! You come and play.

Jabu:

Not now, Steve, I'm trying to learn for the Life Skills exam next Friday.

Steve:

Why are my friends so unreliable? What kind of friends are you? Pam, you're good at games, don't you want to play?

Pam:

No Steve, not today. If you don't study, you will fail.

Mr Brown: Steve, if you're not going to study, you should rather go and sit under the tree with your games and stop disturbing the others.

Narrator:

Steve decides to leave the room. He drags his backpack and jersey and goes and sits under the tree. He sings as he plays his games. He is having a wonderful time thinking how silly his friends are to work for exams that are two whole weeks away!





[SCENE 2: The day before the exams arrives and Steve walks nervously into the study class. He begins to fidget in his bag.]

Steve:

Please can someone help me? I um ... ah ... I need to learn for the exam tomorrow and I think I've lost my book. Umm ... maybe it's under my desk. [Looks under the desk.] No, it's disappeared.

[Bumps his head.] Ouch! Whew! Please won't someone lend me a book?

Sam:

No, Steve. You spent the last two weeks playing games and now you want to prepare for the exams in one day? There is a time to work and a time to play.

Ann:

Here, Steve, you can use my mind map. Let me show you how it works.

Steve:

[Crying] Boo hoo! I'll never get all of this information into my head. How can I learn all of this in one day! I'm going to fail.

Ann:

Shoo, don't cry. I'll help you.

Mr Brown: Pull yourself together, Steve. Next time you'll start learning long before the exams begin. Jabu and Sam, please give Steve a hand and let him use your notes.

Steve:

[Shaking his head] Sob! It's no use. I'll never manage now. I shouldn't have played while you were all working.

Narrator:

The next term Steve works very hard. He does his homework every day and he makes his own mind maps. He has learned a good lesson. He now knows that "there is a time to work and a time to play".

Thinking about the play



Read the play again and then answer the questions. Discuss them in your group

Let's write before you write down the answers.	, , ,
What is the message of the play? Copy the sentence in	n the play that tells us this.
Who is the main character?	
What does "the class was voluntary" mean?	
How do we know that Steve learned a lesson?	
La de la cata de la ca	
Is this story similar to any other stories you know of?	
Do you remember the story of the grasshopper and the two stories are similar?	ne ants? If you do, can you say how the
Think about the setting of this play. Two in each case show the main character.	scenes are mentioned. Draw them, and
Scene 1	Scene 2

Find words in the play that mean the same as the words on the right, and write them down in the spaces provided.

Word work

fiddle	unsettling	
vanished	enjoyable	



Imagine you are Steve. Summarise what happened to you in the story.

122

123

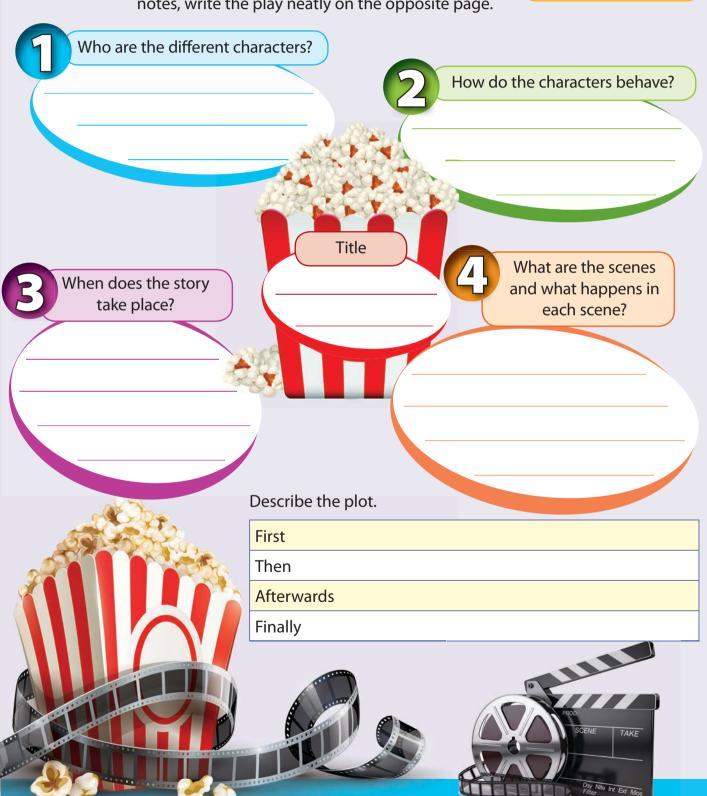
Writing a play



You are going to write a play with your friends in your group. Complete this chart, which will help you to plan the play. Then write your play in rough. Ask your friend to check it. Then ask different friends to read the different character parts of the play. Finally, when you have corrected your rough notes, write the play neatly on the opposite page.



Then write it neatly in your book.



Let's write	for the setting and the stage instructions.
Cotting	
Setting	
Characters	

Characters

ALLITERATION

We often give characters in a play or a movie names that have the same first letters. Sometimes these names are funny. When we repeat the first letters of each word, we are using alliteration. Look at these names and notice how the first sounds are repeated.

Bullyboy Bruce Talkative Tom Naughty Nomsa Clever Clive

Jolly Jabulani Foxy Fred Silly Sam Greedy Greg

Big Ben

Let's write

Use alliteration to make up names for the characters in your play.

ONOMATOPOEIA or sound words

Now go back to the play in worksheet 121 and underline all the sound words. When we use words to imitate a sound, we are using onomatopoeia. It is a big word for simple words that imitate a sound, like "sob", or "boo hoo", which imitate the sound of crying.

Let's write

Look at the examples below, and then make up some sound words of your own.





Date:

Advertising your play



Make a poster to advertise your play.

Use alliteration for the names of your characters. Use some sound words to attract attention.

- The name of the play in big, bold, colourful letters (you must give the play a name)
- Who is acting in the play
- Where it will be performed
- The dates and the times of the performances
- A brief description of what the play is about
- Booking information

Hints for designing a poster

- Use clear language.
- Vary the lettering and sizes of words, phrases and sentences.
- Use bright colours to
- attract attention. – Draw or paste in pictures to tell people more about the play.



Look at the posters designed by your friends and choose one that you like best.

125

Shadow Girl saves the day





[SCENE 1: A park on the river. There is a table under the tree. The tree is decorated with balloons and streamers. There is a big pink birthday cake on the table.]

Narrator: It's Tania's eleventh birthday party.

Among the guests is eleven-year-old Lindi Myeza, dressed in her party dress. Although Lindi looks like any other eleven-year-old schoolgirl, she is a

superheroine and has the remarkable ability to turn into a shadow that has super

strength and speed.

Children: [Singing] Happy birthday to you, happy birthday to you. Happy birthday dear

Tania, happy birthday to you. Hip-hip hooray!

Tania: I wonder what's in all these presents. It's so exciting! I don't know which one I

should open first.

Dan: Open mine. I bought you something I would like.

Tania: Oh, it's a Lego car, that's great, Dan! And here's a box of water paints. Ooh, I love

painting! And this is a pencil case, thank you Ann, you knew mine was broken.

Mary: Hullo Tania. Sorry I'm late. Here's my present, guess what it is.

Tania: I can feel it's soft. Ah, it's a little teddy. Ooh, so cuddly.

Sam: Hey! What's that?

Narrator: Suddenly, out of the blue, a thief wearing a balaclava runs past and

grabs all the birthday presents and the cake.

Children: [Screaming] Stop! Thief!

Narrator: Tania's mother runs out of the

house.

Mother: Watch out, children! This is

dangerous. Come over here to me!

Dog: Woof, woof!

Lindi: [Eyes glowing and face getting

hot.] That makes me angry.

Narrator: Lindi turns into Shadow Girl in

a super hero suit. Shadow Girl whisks past the guests and flies over the river. She stops the thief. He immediately drops the presents

and the cake. Luckily the cake lands gently, the right way up.

Lindi: [Holding the man's hand behind his back.] Nice try, Mister. Ann, please call the

police!



Policeman: Well done, Lindi! You've done it again. Keep on fighting crime.

Mother: Have some cake, officer.

Policeman: Just let me lock this character up in the van.

Mother: Whew! What a day! Lindi, you didn't tell me about

your super powers! I thought only boys were

superheroes, and now I see a young lady like you is

a superheroine. I'm impressed.

Tania: I'm so glad you got my presents back, Lindi! And

now, everyone, let's get on with the party. But first,

let's say thank you to Lindi.

Children: [Singing] Happy heroine day to you, happy heroine

day to you. Happy heroine day dear Lindi, happy

heroine day to you.





Thinking about the story



Act out the play and then answer the following questions.

Who is the main	
character?	
What is special	
about her?	
What is the moral	
of the story?	

A stereotype is a fixed belief that everyone in a certain group is the same. If you think girls can't be superheroines, you believe that no girls can ever be strong. You stereotype them. If you think only boys can be superheroes, you also stereotype them, because you believe that boys never get scared.

Do you think this is a true story? Why?
What other characters do you know about who are superheroes? Are they mainly men?
How is Shadow Girl similar to these superheroes?
How does she break the stereotype?



Draw the two scenes of the play.

Scene 1	Scene 2
Scene 1	Scene



Describe the plot.

Let's write

First

Then

Afterwards

Finally

Write a desci	ription of Lindi.			

CLAUSES

Looking at clauses: A clause has both a subject and a predicate. There are two types of clauses.

Independent clause: An independent clause can stand alone as a sentence.

See this example: We walk to school.

Dependent clause: A dependent clause cannot stand alone as a sentence.

See this example: when the cake is ready



when he shouted

We are planning to have a picnic.

I like music.

if it rains

I found it.

in Grade 4

Look at these clauses and say whether they can stand alone as meaningful sentences (in other words, say whether they are independent clauses.)

	clause	clause
ner	Yes it can stand	No it can't stand
	alone	alone

Dependent

Independent

Complete these animal similes by filling in the correct animal name.



when the film is over

As busy as a
As slow as a
As free as a
As tall as a
As quiet as a
As proud as a
As sly as a
As gentle as a

We often describe something by saying it is like something else. For example, if someone is very busy, as busy as a bee."This is called a simile. We often use animals in something someone is very busy, as busy as a bee."This is called a simile. We



You are special!
Your whole
body is special.
Your body
belongs to you.

NOBODY
should touch
your private
parts.
It is NEVER
okay!



You need to tell someone if anybody touches your private parts.

You need to tell someone if anybody makes you do things that you do not want to do.

Who to call for help:

Child line: 0800 05 55 55

SAPS Crime Stop: 086 00 10111

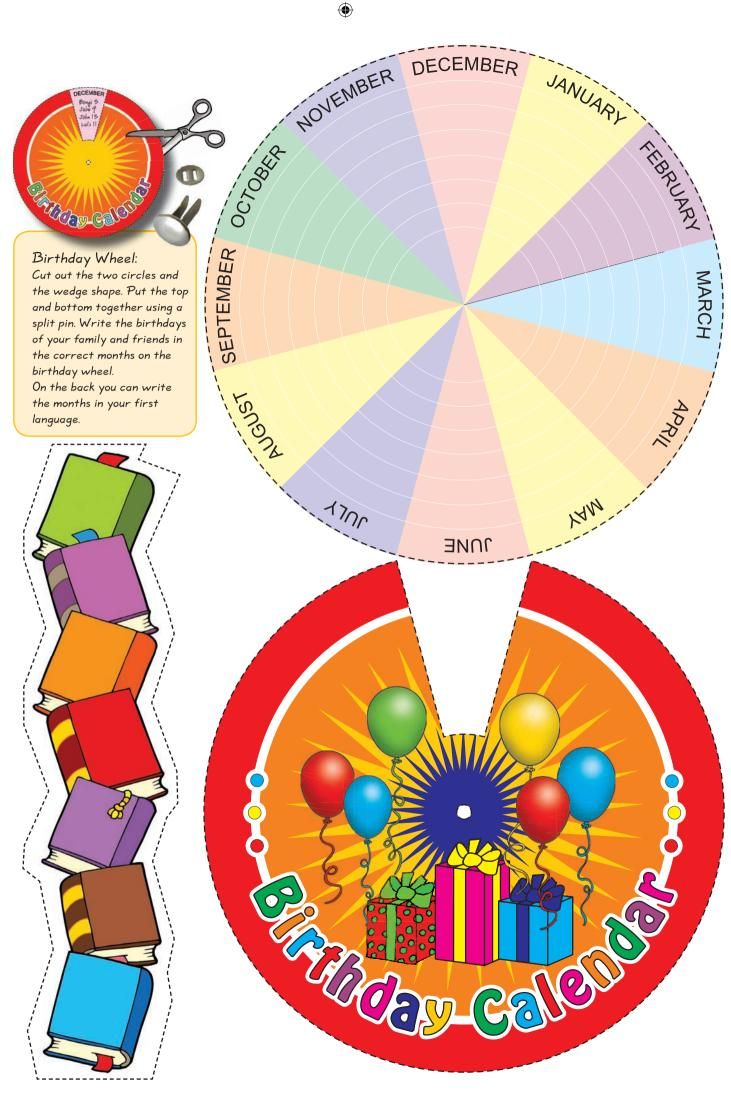
SAPS Emergency Number: 10111

Life line: 0861 322 322

Child Protection Unit: 012 393 2359/2362/2363

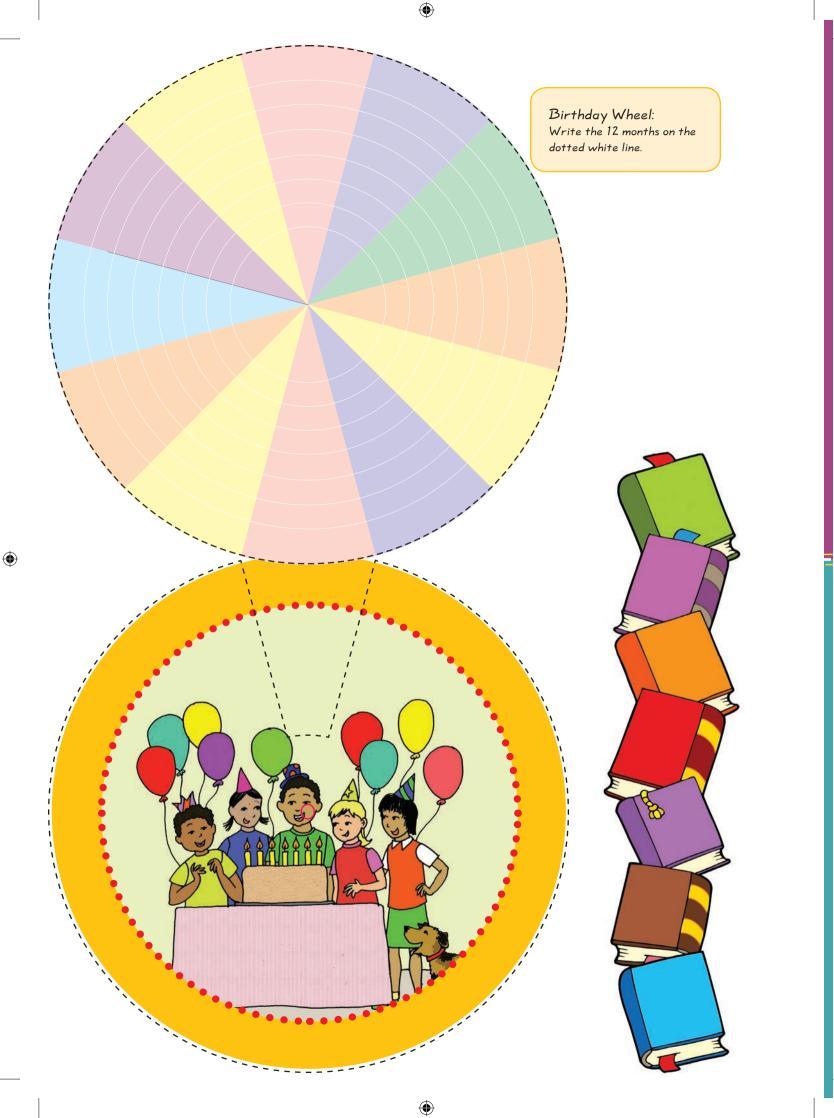
I CAN	U	3
read a play.		
read an advertisement.		
read an information brochure/pamphlet.		
identify the characters in a play.		
act out a play.		
answer questions based on a brochure.		
answer questions based on an advertisement.		
answer questions based on a play.		
design a brochure.		
design a poster.		
discuss questions based on an advertisement.		
fill in a form.		
identify adjectives and nouns.		
identify adjectives in text.		
identify adverbs of manner, time and place.		
identify alliteration.		
identify finite verbs.		
identify independent clauses in sentences.		
identify onomatopoeia.		
identify similes.		
identify verbs and adverbs.		
match the words with their meanings.		
match words with their synonyms.		
punctuate sentences correctly.		
use the correct form of the verb "to be" (is, are, am, etc.).		
use the past and present tense.		
write a character description.		
write a play.		

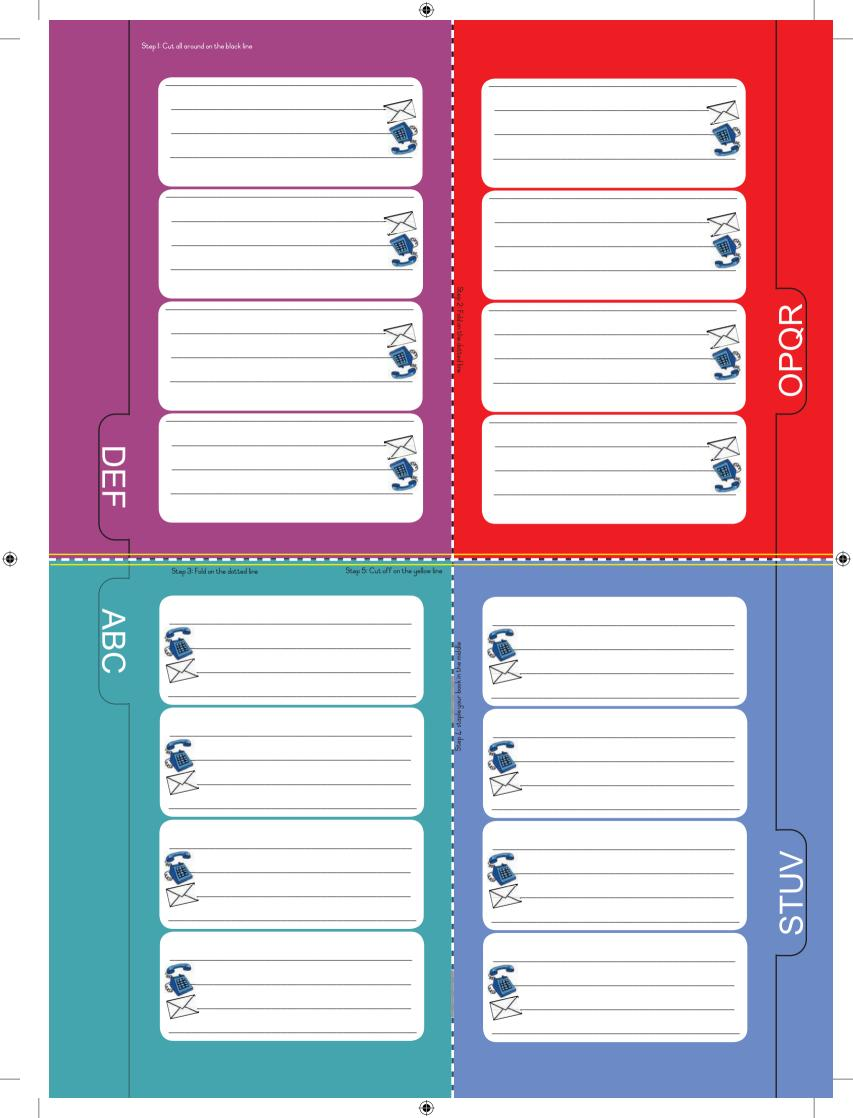





(











•

ZXXM



GHIJ

